

HR ANALYTICS

91.83% 10.00% 1.10%

Presence % WFH % SL %

Name	Presence %	WFH %	SL %
Zaiden Wheeler	80.00%	100.00%	0.00%
Xiomara Ruiz	92.86%	1.92%	3.57%
Will Mahoney	94.64%	3.77%	0.00%
Weston Horton	91.07%	1.96%	0.00%
Tucker Austin	94.64%	1.89%	3.57%
Trystan Ortega	72.22%	0.00%	1.85%
Tori Shannon	98.21%	0.00%	0.00%
Titus Andersen	96.43%	0.00%	2.68%
Total	91.83%	10.00%	1.10%

Name	01 April 2022	04 April 2022	05 April 2022
Aditya Walls			
Adriel Pace	P	P	P
Adyson Moyer	P	P	P
Alexander Davenport			
Alyson Huber			
Ana Little	P	P	HPL
Andrew Cummings	P	P	P
April Ayers	P	P	P
Total	HML	HPL	HPL

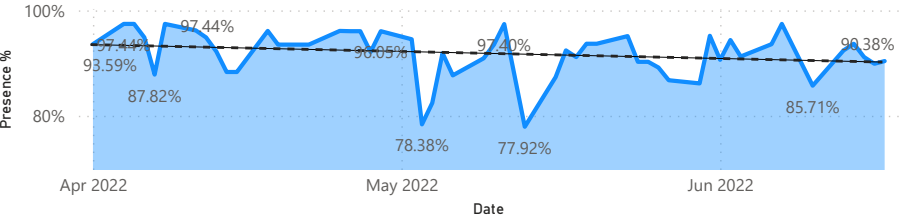
1 Month

Apr 22

May 22

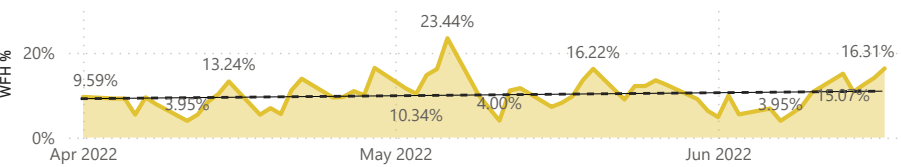
Jun 22

Presence % by Date



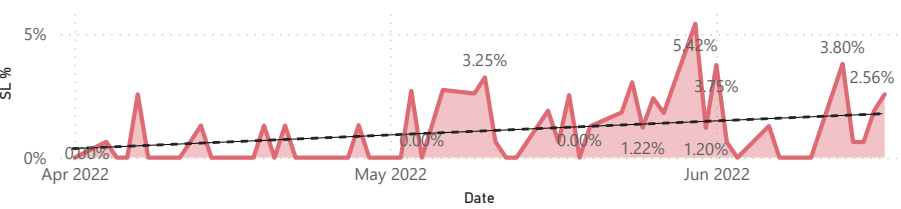
Day of week	Presence %
Fri	90.19%
Mon	93.21%
Thu	90.72%
Tue	93.03%
Wed	92.11%
Total	91.83%

WFH % by Date



Day of week	WFH %
Wed	8.43%
Tue	8.11%
Thu	11.51%
Mon	8.77%
Fri	13.01%
Total	10.00%

SL % by Date



Day of week	SL %
Fri	0.70%
Mon	1.62%
Thu	1.05%
Tue	1.22%
Wed	0.93%
Total	1.10%