



# HR DATA ANALYSIS



Education  
All

Attrition Count

237

Employee Count

1,470

Avg. Age

37


Attrition Rate

16.12%

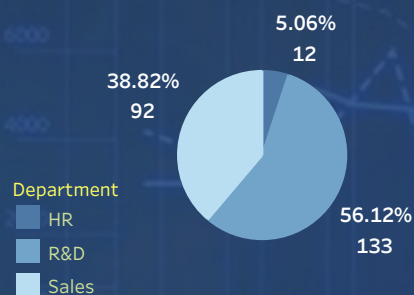
Active Employees

1,233

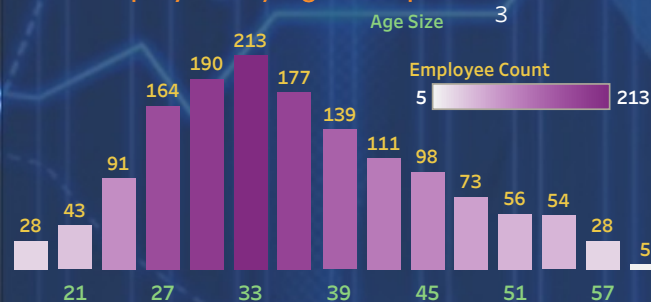
Attrition by Gender



## Department wise Attrition



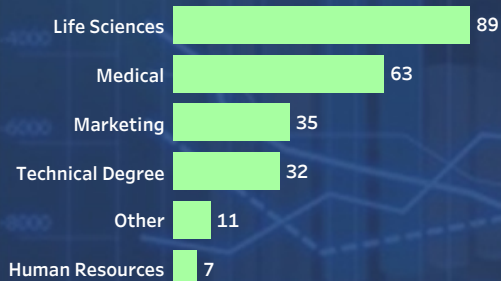
## No. of Employees by Age Group



## Job Staisfaction Rating

Job Role	Job Satisfaction				Grand..
	1	2	3	4	
Healthcare Representative	26	19	43	43	131
Human Resources	10	16	13	13	52
Laboratory Technician	56	48	75	80	259
Manager	21	21	27	33	102
Manufacturing Director	26	32	49	38	145
Research Director	15	16	27	22	80
Research Scientist	54	53	90	95	292
Sales Executive	69	54	91	112	326
Sales Representative	12	21	27	23	83
Grand Total	289	280	442	459	1,470

## Education Field wise Attrition



## Attrition Rate by Gender for Diiferent Age Group

