



ALTIQ MART SUPPLY CHAIN DASHBOARD

SPLIT BY CITIES

city	otif%	OTIF_average	OT%	ontime_average	if%	infull_average
Ahmedabad	29.16%	66.50%	5.50%	85.83%	5.08%	0.77
Surat	31.48%	66.36%	5.56%	86.27%	4.57%	0.77
Vadodara	27.74%	64.92%	5.60%	86.17%	5.04%	0.75
Total	29.35%	65.91%	5.55%	86.09%	4.91%	0.77

Month

July

SPLIT BY CUSTOMERS

customer_id	OT%	otif%	if%	LIFR%	VOFR%
789202	188.08%	29.35%	166.19%	74.73%	97.37%
789622	188.08%	29.35%	166.19%	75.44%	97.45%
789301	188.75%	29.35%	166.79%	73.27%	97.38%
789122	189.31%	29.35%	167.28%	29.19%	92.83%
789102	189.99%	29.35%	167.88%	73.70%	97.29%
789103	190.34%	29.35%	168.19%	29.89%	93.05%
789420	190.45%	29.35%	168.29%	74.83%	97.44%
789121	190.68%	29.35%	168.49%	74.02%	97.39%
789402	191.37%	29.35%	169.10%	75.80%	97.76%
789503	192.18%	29.35%	169.82%	75.27%	97.63%
789902	193.00%	29.35%	170.54%	75.72%	97.63%
789621	193.12%	29.35%	170.65%	75.52%	97.42%
789703	193.12%	29.35%	170.65%	75.88%	97.69%
789903	193.24%	29.35%	170.75%	29.74%	92.92%
789702	193.47%	29.35%	170.96%	30.87%	92.99%
Total	5.55%	29.35%	4.91%	65.96%	96.59%

IF%

4.91%

VOFR%

96.59%

OT%

5.55%

LIFR%

65.96%

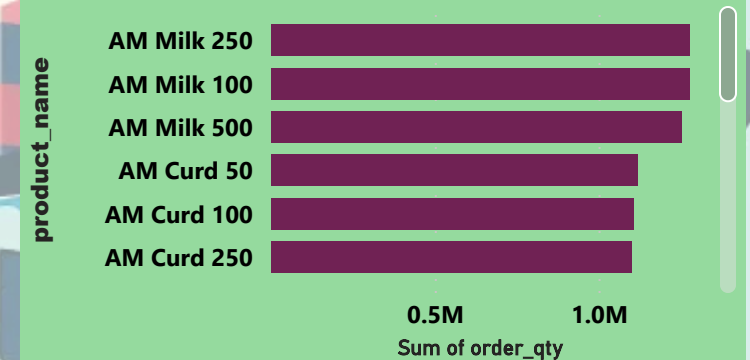
OTIF%

29.35%

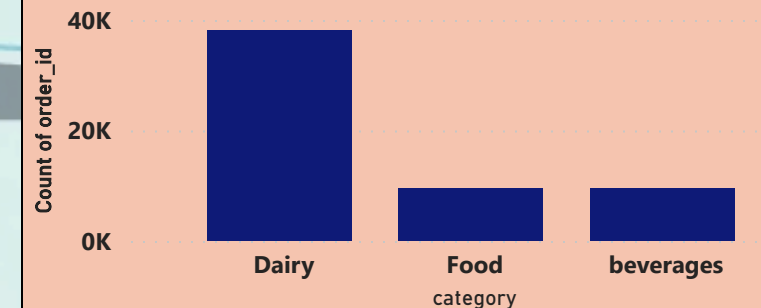
Total Order
Quantity

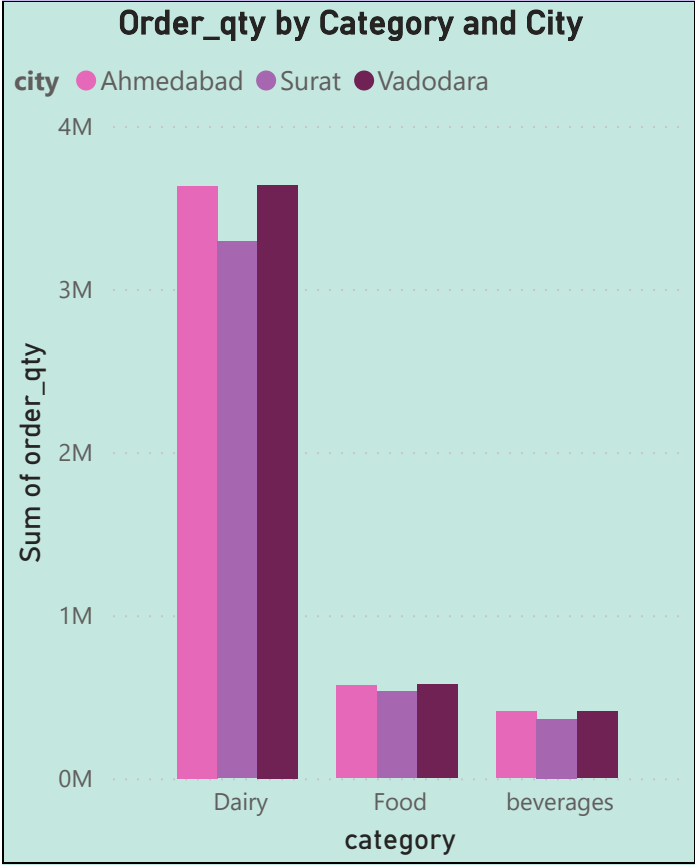
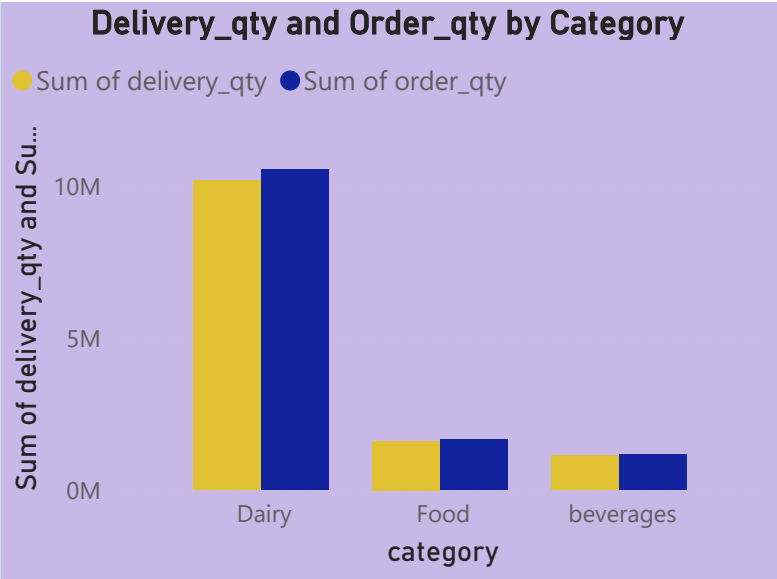
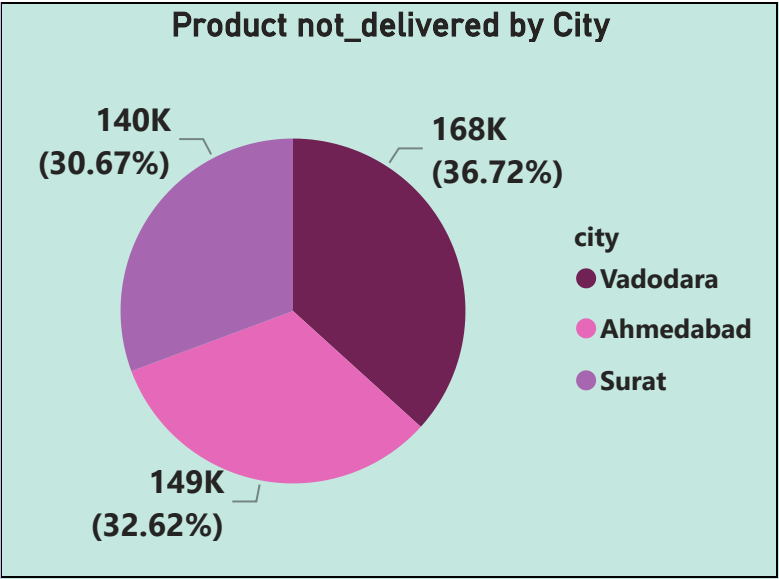
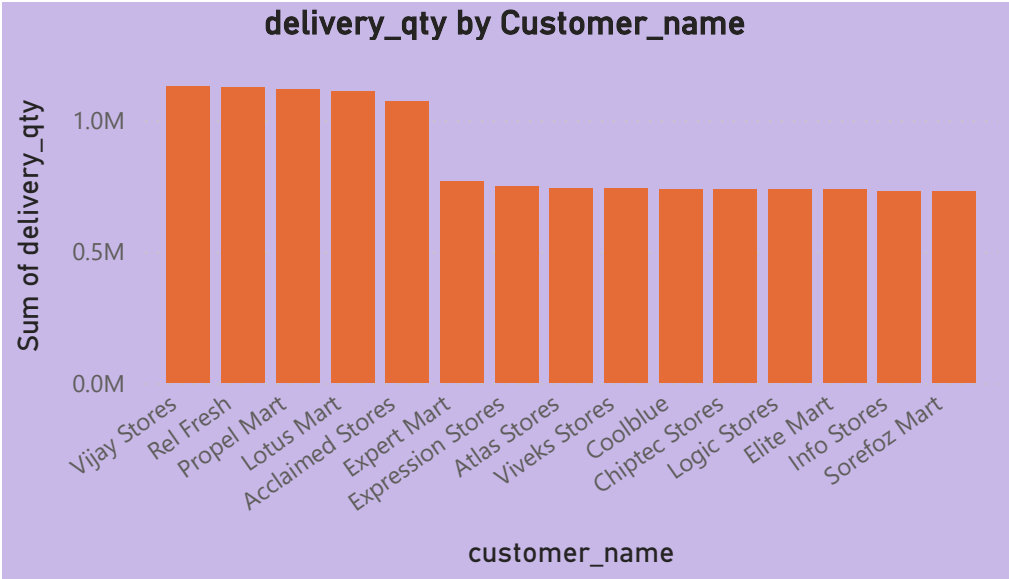
13M

Order Qty by Product_name



No. of Orders by Category





product_name	VOFR%	VOFR% by week number	LIFR%	LIFR% by week number
AM Biscuits 250	96.58%		65.16%	
AM Biscuits 500	96.49%		66.10%	
AM Biscuits 750	96.85%		68.05%	
AM Butter 100	96.59%		66.66%	
AM Butter 250	96.36%		63.52%	
AM Butter 500	96.46%		65.19%	
AM Curd 100	96.62%		66.73%	
AM Curd 250	96.72%		67.05%	
AM Curd 50	96.62%		65.55%	
AM Ghee 100	96.59%		65.75%	
AM Ghee 150	96.69%		66.72%	
AM Ghee 250	96.53%		65.25%	
AM Milk 100	96.54%		65.55%	
AM Milk 250	96.61%		65.91%	
AM Milk 500	96.71%		67.51%	
AM Tea 100	96.59%		65.32%	
AM Tea 250	96.52%		65.16%	
AM Tea 500	96.52%		66.14%	
Total	96.59%		65.96%	