

NAME :- Henil Vinodbhai Prajapati

Seat NO :- 1427

Guide :- Neha Mam

R.K. DESAI ACHCHHARIWALA COLLEGE OF COMPUTER & APPLIED SCIENCES, VAPI

❖ INDEX

Sr No	Topics	Slide No.
1	Project Title	3
2	Introduction , Site Purpose	4 - 5
3	Development Use	6
4	Objective	7
5	Flow Chart	8
6	Data Flow Diagram	9 - 11
7	ER Diagram	12
8	Project Limits	13
10	References	14
11	Live Preview	15
12	Thank You	16



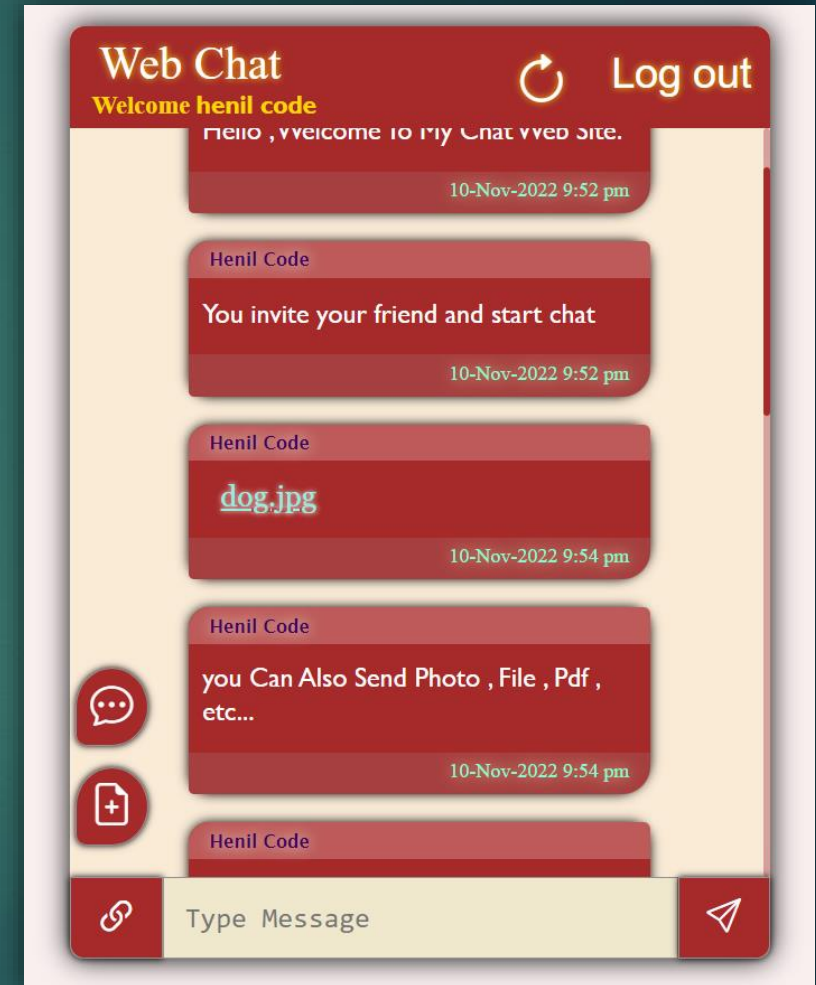
Web Chat

Online Gossip and Chatting Site

❖ INTRODUCTION

Web chat is a free online chat website that allows users to connect with others.

That web site in many user can chat at a time and they can upload file.



❖ DEVELOPMENT USE

Front-end : HTML , CSS , JavaScript

Back-end : PHP , MYSQL

Editor : Visual Studio Code

Icons : Bootstrap

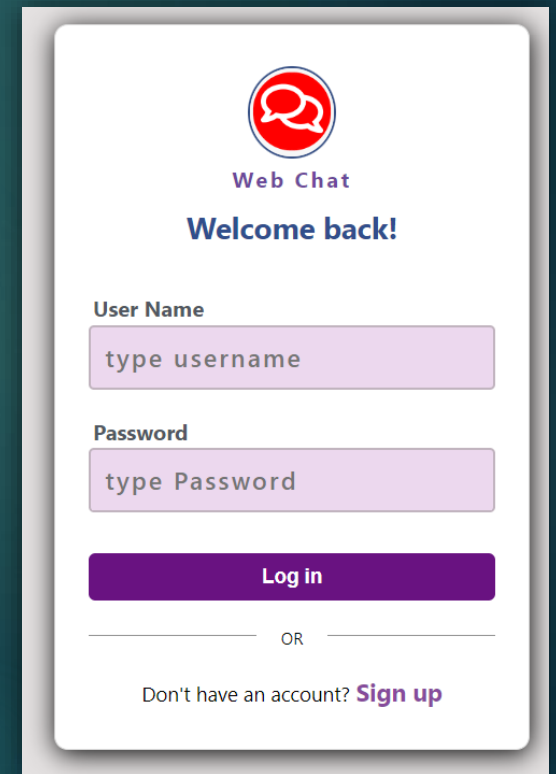
Software : Xampp

- # SITE PURPOSE

That web site purpose is a user can chat freely and upload photos without any charge and verification.

That website no any limit for chatting and file uploading.

That site main scope is user can start chatting with simple login operation.



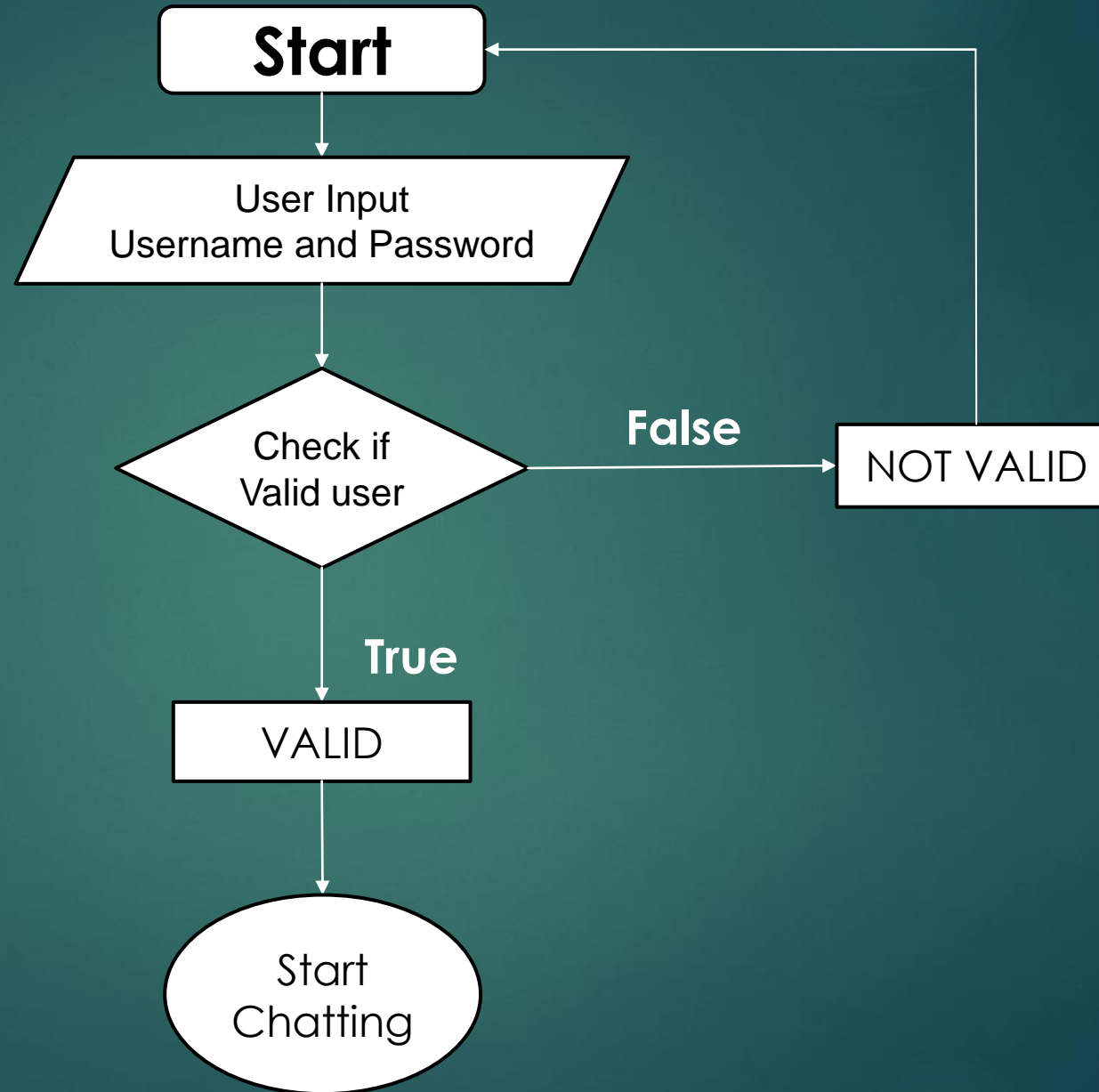
The image shows a login interface for a website called "Web Chat". At the top, there is a red circular logo with two white speech bubbles. Below the logo, the text "Web Chat" is written in a small, dark font. Underneath that, "Welcome back!" is written in a larger, bold, dark font. The interface has two input fields: "User Name" and "Password". The "User Name" field has a placeholder text "type username" and the "Password" field has a placeholder text "type Password". Below these fields is a purple button with the text "Log in". Under the button, there is a horizontal line with the word "OR" in the center. At the bottom, there is a link that says "Don't have an account? Sign up".



❖ OBJECTIVE


- ✓ You Can Use My Web Site to Any Browser.
- ✓ That Site is Free of Cost and Unlimited Chatting.
- ✓ User Can upload photos, videos.
- ✓ You Can any place to access Web Chat Site.
- ✓ You Can use my website Without any Verification.

❖ Flow Chart

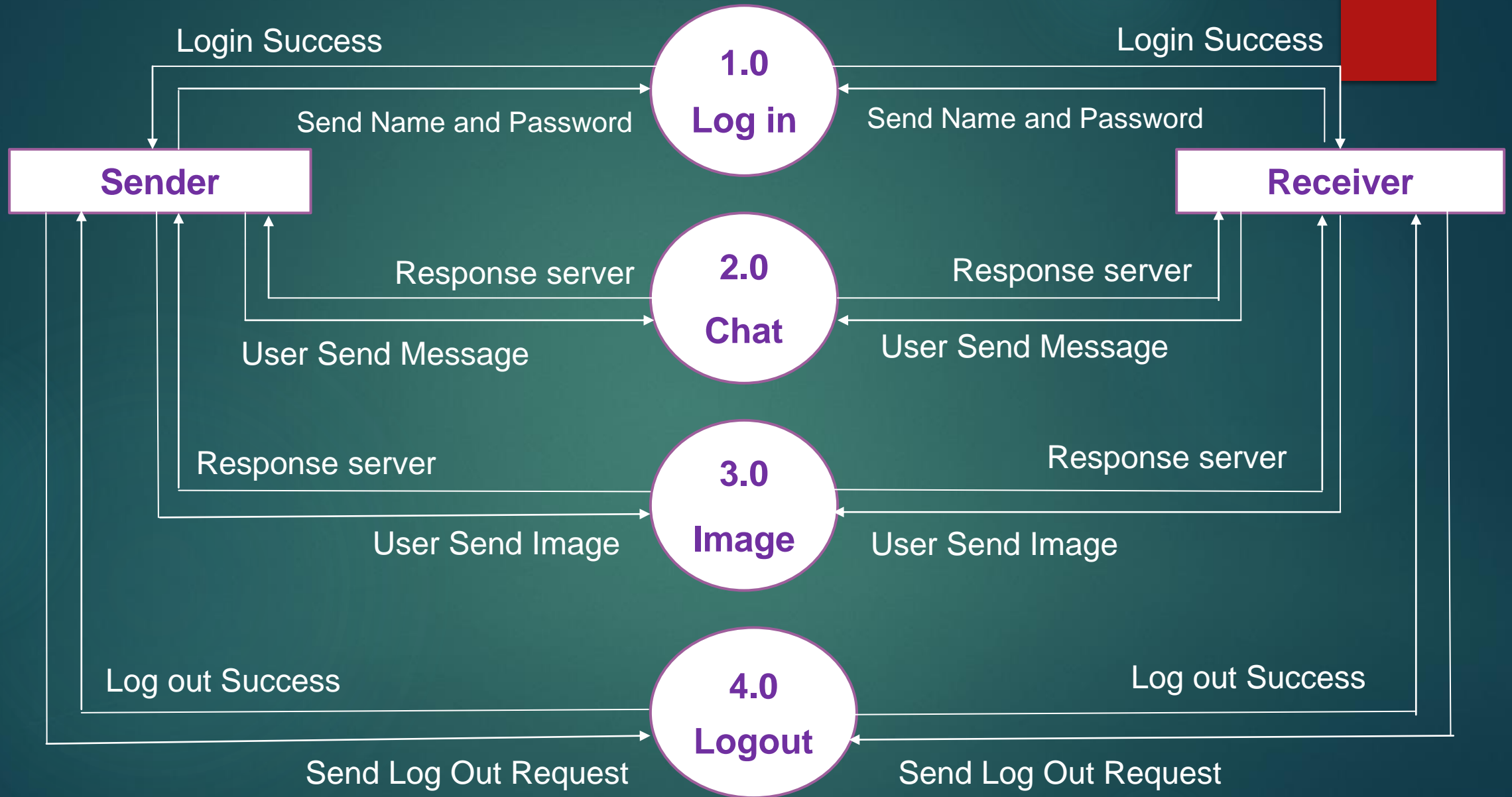


❖ Data Flow Diagram

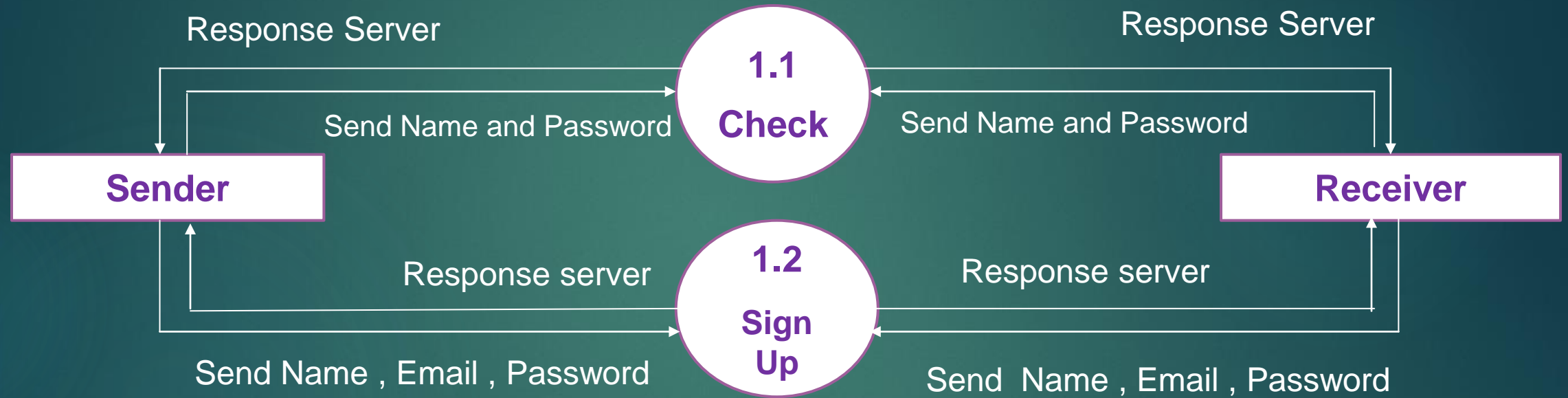
- Zero Level / Context Level



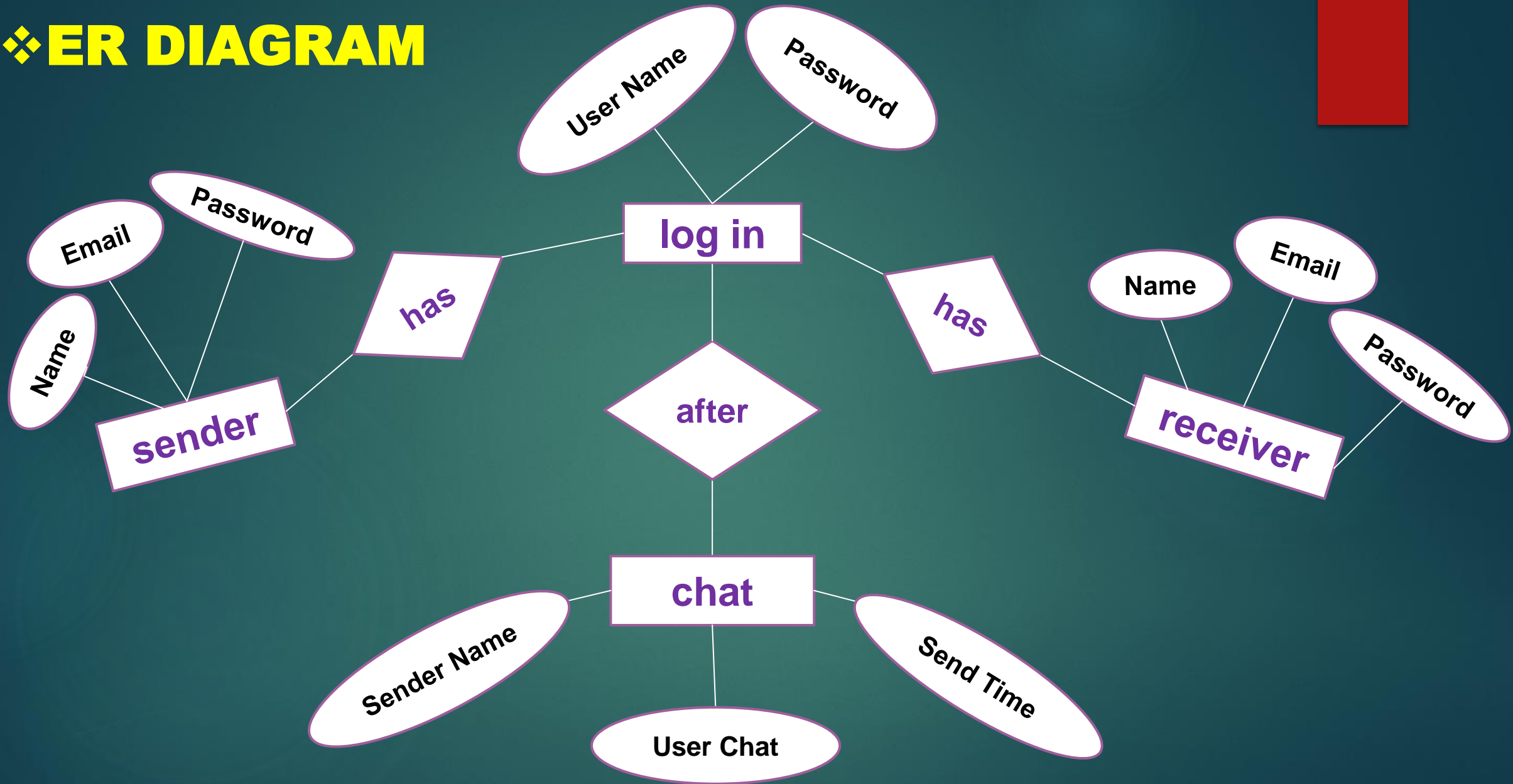
- 1st Level of DFD



- **2nd Level of DFD for 1.0 (Log in)**



❖ ER DIAGRAM



❖ **Project Limits**

- ✓ In Feature User Can Chat Private With One to One User.
- ✓ User Can See Photo Preview in chat box off Senedd Photo.
- ✓ User Can See how many user are active in currently.
- ✓ Build More User Friendly.



❖ REFERENCE

- ✓ YouTube
- ✓ Google
- ✓ Stack overflow

❖ Live Preview

- Type URL in Browser

<https://henil.rf.gd/>

- Scan Web Site QR code



