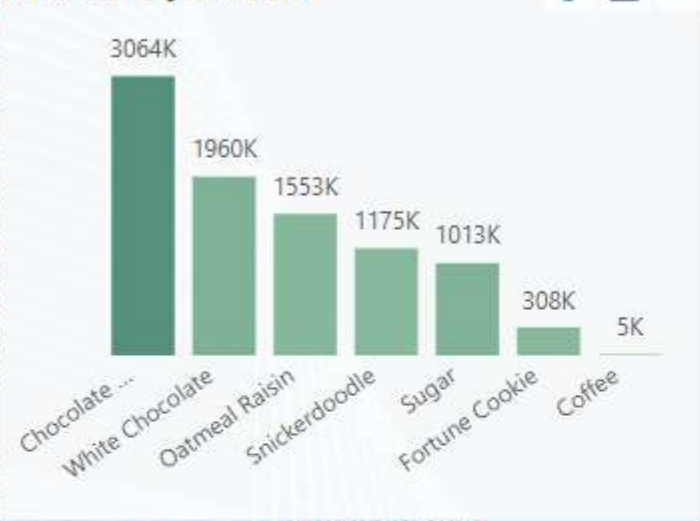




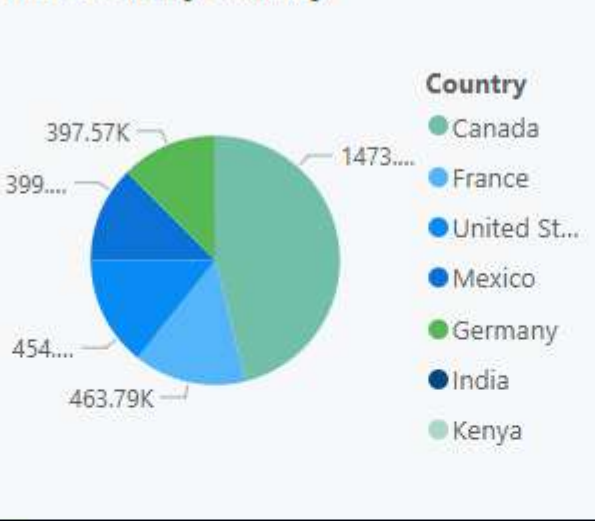
Sales Analysis Dashboard



Revenue by Product



Units Sold by Country



Revenue by Country



Year

- ☐ 2018
☐ 2019
☐ 2020
☐ 2021
☐ 2022
☐ 2023

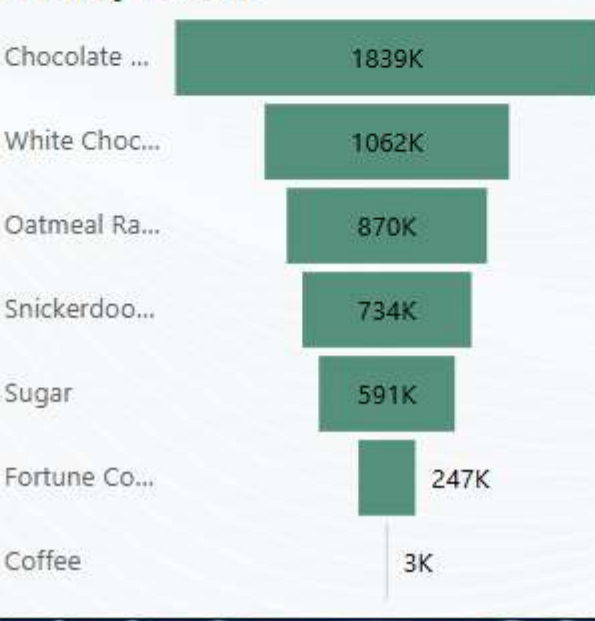
Country

- ☐ Canada
☐ France
☐ Germany
☐ India
☐ Kenya
☐ Mexico
☐ United States

Revenue by Month Name



Profit by Product



| Product | Country | Sum of Units Sold | Sum of Revenue | Sum of Cost |
|-----------------|---------------|-------------------|----------------|-------------|
| White Chocolate | Canada | 64,928.00 | 389568 | 17854 |
| White Chocolate | France | 73,219.00 | 439314 | 20135 |
| White Chocolate | Germany | 62,100.00 | 372600 | 17077 |
| White Chocolate | India | 914.00 | 5484 | 251 |
| White Chocolate | Mexico | 53,080.00 | 318480 | 14597 |
| White Chocolate | United States | 72,436.00 | 434616 | 19919 |
| Sugar | Canada | 82,497.00 | 247490 | 10312 |
| Sugar | France | 71,549.00 | 214650 | 8943 |
| Sugar | Germany | 62,262.00 | 186786 | 7783 |
| Sugar | Mexico | 52,258.00 | 156774 | 6531 |
| Sugar | United States | 69,000.00 | 207000 | 8625 |
| Total | | 31,90,432.50 | 9078807 | 373412 |

Units

3.19M

Revenue

9M

Cost

4M

Profit

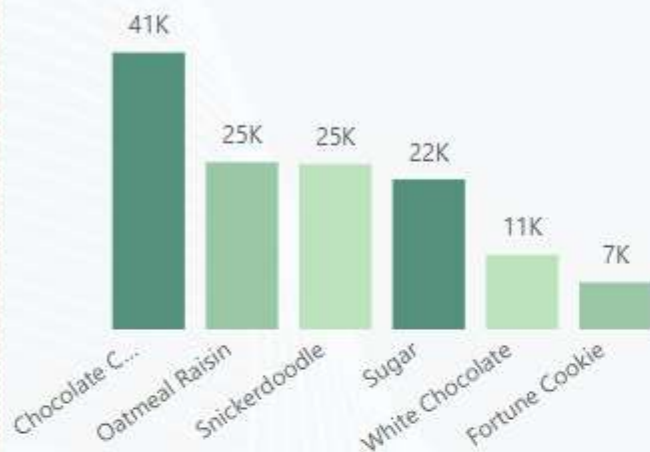
5M



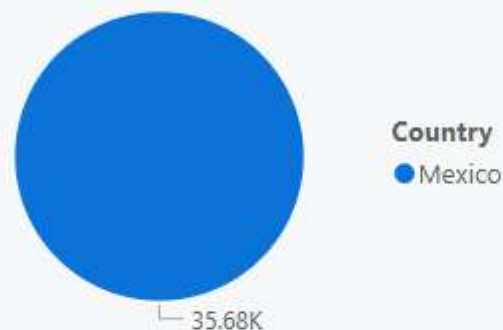
Sales Analysis Dashboard



Revenue by Product



Units Sold by Country



Revenue by Country



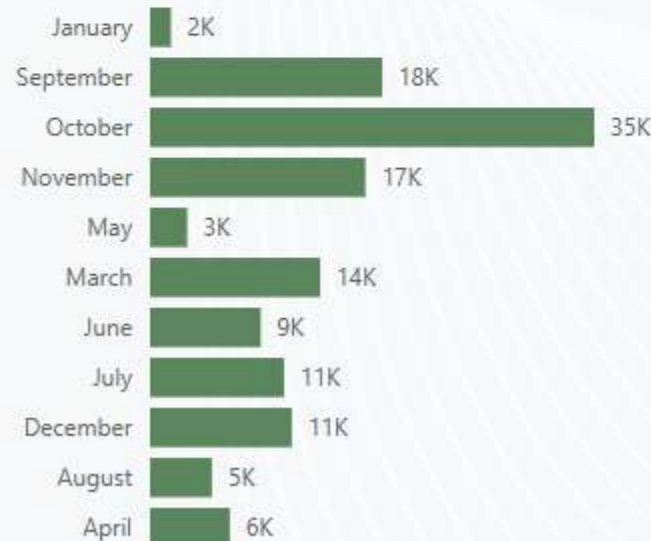
Year

- ☐ 2018
☐ 2019
☐ 2020
☐ 2021
☒ 2022
☐ 2023

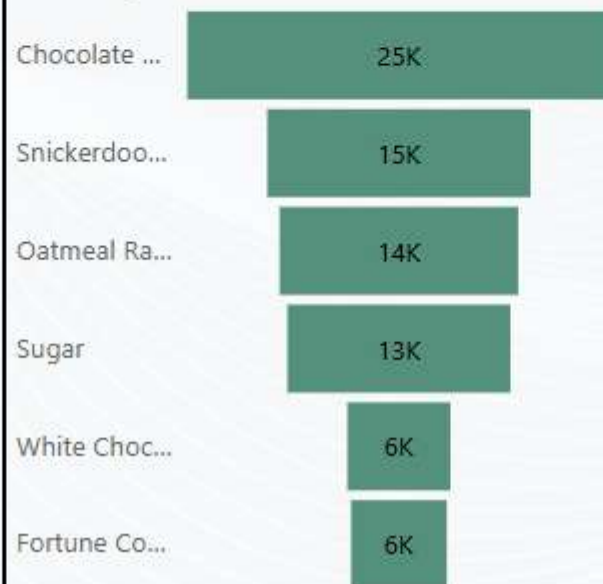
Country

- ☐ Canada
☐ France
☐ Germany
☒ Mexico
☐ United States

Revenue by Month Name



Profit by Product



| Product | Country | Sum of Units Sold | Sum of Revenue | Sum of Cost | Sum of Profit |
|-----------------|---------|-------------------|----------------|-------------|---------------|
| White Chocolate | Mexico | 1,853.00 | 11118 | 5096 | 6022 |
| Sugar | Mexico | 7,449.00 | 22347 | 9310 | 13037 |
| Snickerdoodle | Mexico | 6,157.00 | 24628 | 9235 | 15393 |
| Oatmeal Raisin | Mexico | 4,982.00 | 24910 | 10961 | 13949 |
| Fortune Cookie | Mexico | 6,993.00 | 6993 | 1398 | 5595 |
| Chocolate Chip | Mexico | 8,247.00 | 41235 | 16494 | 24741 |
| Total | | 35,681.00 | 131231 | 52494 | 78737 |

Units

35.68K

Revenue

131K

Cost

52K

Profit

79K