





FATHER MULLER HOSPITAL THUMBAY

(Unit of Father Muller Charitable Institutions)

Bantwal Taluk - 574 143

Phone : 08255-232555, 234853 (3 lines) E-mail : fmhthumbay@gmail.com Website: www.fathermuller.edu.in

<div>Mr. Sajjad Ahmed</div> <div>24 Y MALE</div> <div>REFERRING PHYSICIAN</div> <div>DR. EMERGENCY DOCTOR</div> <div>DEPARTMENT</div> <div>EMERGENCY MEDICINE</div>	<div>UHID</div> <div></div> <div>250009227</div> <div>Request ID</div> <div>12420006035</div>	<div>OP NO</div> <div></div> <div>912501271007</div> <div>Report Status</div> <div>Final</div>	
<div>REQUESTED DATE</div> <div>27 JAN 2025 19:05:41</div>	<div>COLLECTED DATE</div> <div>27 JAN 2025 19:15:29</div>	<div>RECEIVED DATE</div> <div>27 JAN 2025 19:15:36</div>	<div>REPORTED DATE</div> <div>27 Jan 2025 21:22:01</div>

INVESTIGATIONS	VALUE	UNIT	BIOLOGICAL REFERENCE
DEPARTMENT OF HEMATOLOGY			
SAMPLE TYPE : BLOOD			
COMPLETE BLOOD COUNT			
HAEMOGLOBIN (HB)	16.1	g/dl	13 - 17
SLS Colorimetric Method			
RED BLOOD CELL COUNT (RBC)	4.99	million/ cumm	4.5 - 5.5
Electrical Impedance Method			
PACKED CELL VOLUME (PCV)	45.2	%	40 - 54
Pulse Cumulative Method			
MCV	90.6	fl	83 - 101
Calculated parameter			
MCH	32.3	pg	27 - 32
Calculated parameter			
MCHC	35.6	g/dl	31.5 - 34.5
Calculated parameter			
RDW	13.0	%	11.6 - 14
Calculated parameter			
PLATELET COUNT	203000	cells/cumm	150000 - 410000
Electrical Impedance Method			
LEUKOCYTE COUNT TOTAL (TC)	5700	cells/cumm	4000 - 10000
Fluorescence flow cytometry and/or slide method			
LEUKOCYTE COUNT (DIFFERENTIAL) (DC)			
NEUTROPHILS	62	%	48 - 80
Fluorescence flow cytometry and/or slide method			
LYMPHOCYTES	21	%	20 - 40
Fluorescence flow cytometry and/or slide method			
EOSINOPHILS	10	%	01-06





FATHER MULLER HOSPITAL THUMBAY

(Unit of Father Muller Charitable Institutions)

Bantwal Taluk - 574 143

Phone : 08255-232555, 234853 (3 lines) E-mail : fmhthumbay@gmail.com Website: www.fathermuller.edu.in

Mr. Sajjad Ahmed 24 Y MALE REFERRING PHYSICIAN DR. EMERGENCY DOCTOR DEPARTMENT EMERGENCY MEDICINE	UHID  250009227 Request ID 12420006035	OP NO  912501271007 Report Status Final	
REQUESTED DATE 27 JAN 2025 19:05:41	COLLECTED DATE 27 JAN 2025 19:15:29	RECEIVED DATE 27 JAN 2025 19:15:36	REPORTED DATE 27 Jan 2025 21:22:01

INVESTIGATIONS	VALUE	UNIT	BIOLOGICAL REFERENCE
Fluorescence flow cytometry and/or slide method			
MONOCYTES	07	%	02-10
Fluorescence flow cytometry and/or slide method			
----- END OF REPORT -----			

Report Entered By/Date
VASANTHI/2025-01-27 20:51:39



Dr SUEALLEN LORNA DSOUZA
CLINICAL PATHOLOGIST