

# Loans & Deposits Dashboard

Month

All

Year

All

Agents

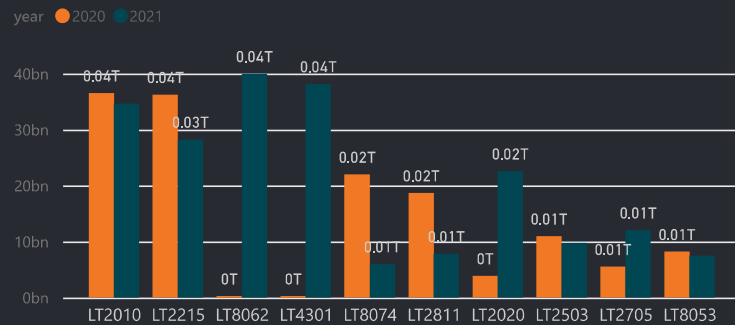
All

Overview

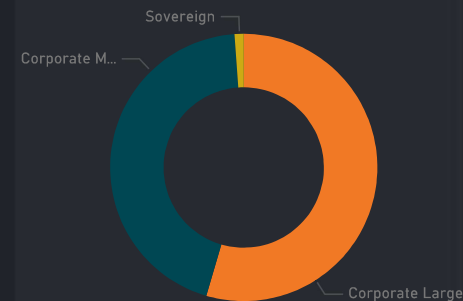
Regions

Detailed View

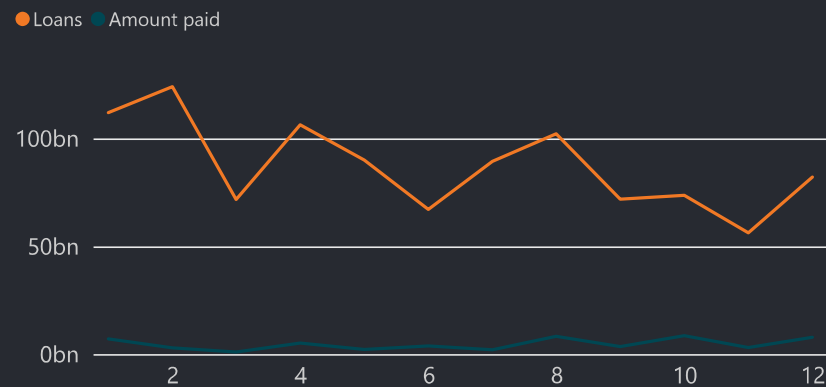
## Top Clients group in loans



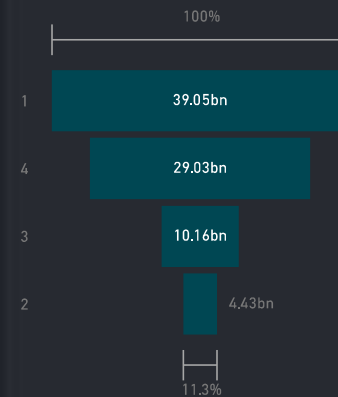
## Loans by Corporate type



## Total Loans & paid amounts monthly



## Deposits by quarter



9387

Clients count

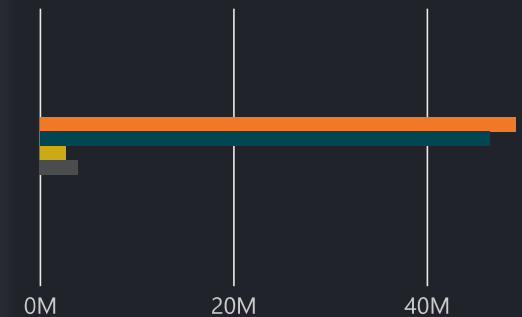
1,046.63bn

Loans count

82.68bn

Deposits count

● Total loans ● total over... ● total paid ● total de...





Overview

Regions

Detailed View

Month

All

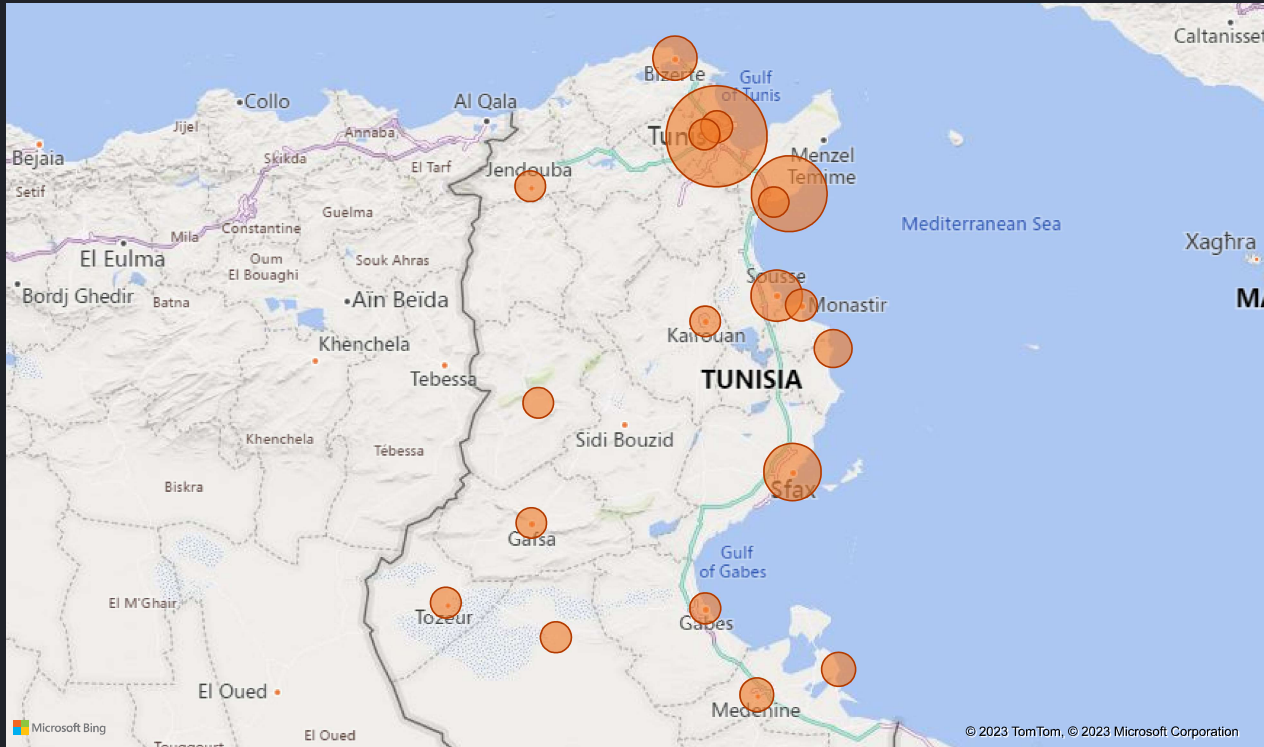
Year

All

Agents

All

## Loans by cities



agency_id	region	state	phone_num	adress	in_charge
5919	Metouia	Sfax	+216 72 148 598	Rue 6687, Metouia – 254 Sfax	Achref BEJAOU
5872	Tozeur	Tozeur	+216 73 189 190	Rue 6249, Tozeur – 856 Tozure	Achref KHARDENI
5927	Sousse Erriadh	Sousse	+216 72 668 001	Rue 331, Sousse Erriadh – 198 Sousse	Ahmed WELI
5845	Metline	Bizerte	+216 72 001 469	Rue 120, Metline – 1979 Metline	Amine TAIEB
5910	Sakit Eddaier	Jendouba	+216 74 498 116	Rue 1204, Sakit Eddaier – 4597 Jendouba	Amir HAMDI
5856	Mahdia	Mahdia	+216 73 199 120	Rue 909, Mahdia – 982 Mahdia	Amir WASTI
5909	Sahloul	Sousse	+216 71 559 021	Rue 167, Sahloul – 1697 Sousse	Anouar TEBAL

23

Cities count

Tunis

Most loans

Djerba

Most deposits



Month



All



Year



All



Agents



All



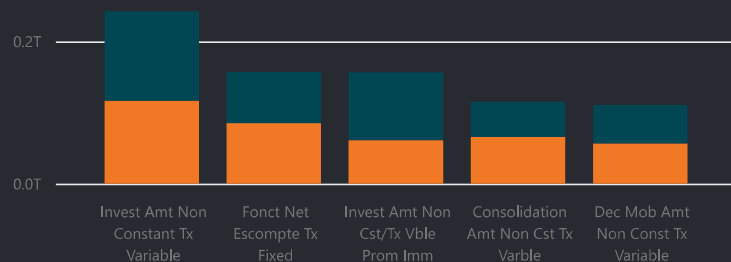
Overview

Regions

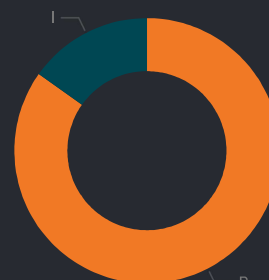
Detailed View

### Product types by amounts

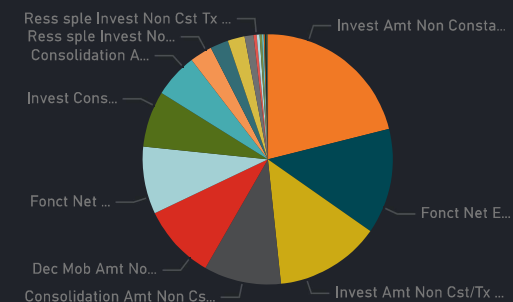
year ● 2020 ● 2021



### Loans by mouvement type



### Product types by loan value



**Invest Amt Non  
Constant Tx Variable**  
Most Common Product type

client_id	loan_amount	overdue_amount	deposit_amount	loan_id	corporate_type	date_id
11431	170,126.00	170,126.00	2,940,836.00	159985	Corporate Large	Wednesday, January 01, 2
11442	39,979,710.00	24,000,000.00	3,504,526.00	113920	Corporate Medium	Wednesday, January 01, 2
15663	60,372,084.00	60,372,084.00	2,058,790.00	179442	Corporate Large	Wednesday, January 01, 2
15957	2,127,992.00	2,127,992.00	0.00	106194	Corporate Large	Wednesday, January 01, 2
19254	4,779,000.00	4,779,000.00	1,841,814.00	197564	Corporate Medium	Wednesday, January 01, 2
20180	866,050.00	866,050.00	1,584,986.00	185400	Corporate Large	Wednesday, January 01, 2
21883	91,542.00	91,542.00	3,540,498.00	157264	Corporate Medium	Wednesday, January 01, 2
23899	499,188.00	499,188.00	0.00	143064	Corporate Medium	Wednesday, January 01, 2
25188	78,388,088.00	78,388,088.00	77,068.00	110361	Corporate Large	Wednesday, January 01, 2
Total	1,046,629,703,826.00	991,038,664,968.00	82,677,841,480.00			

**LT2010**

Best client group