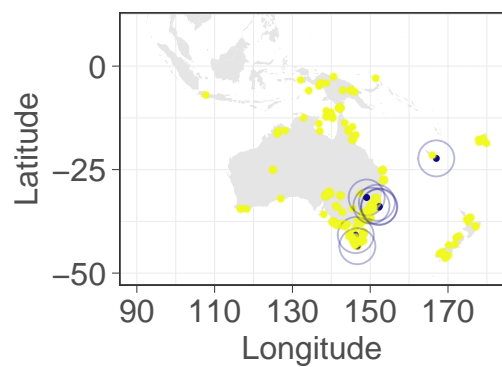


**A**

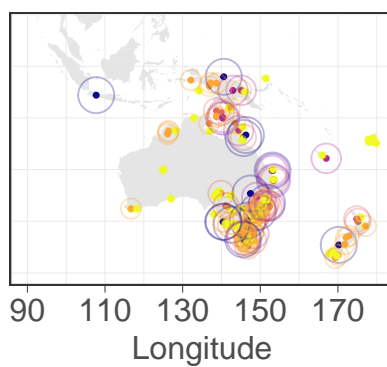
Distribution of the youngest level  
Limit by 0 years



● 0 ● 10000

**B**

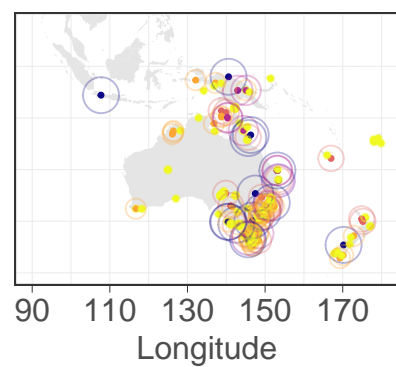
Distribution of the oldest level  
Limit by 50000 years



● 0 ● 10000 ● 20000 ● 30000 ● 40000 ● 50000

**C**

Distribution of the total length  
Limit by 50000 years

**D** Age distribution of records