

SUPER STORE SALES DASHBOARD

Central

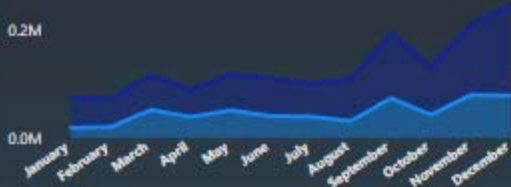
East

South

West

Sales by Month and Year

Year ● 2019 ● 2020

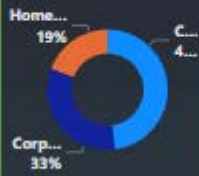


Profit by Month and Year

Year ● 2019 ● 2020



Sales by Segment



Sales by Payment Mode



Sales by Region



Sales

1.6M

Quantity

22K

Profits

175K

Average Day

4

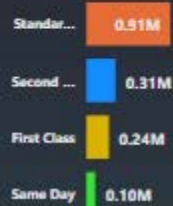
Sales by Category



Sales by Sub-Category



Sales by Ship Mode



Sales and Profit by State



SUPER STORE SALES DASHBOARD

Central

East

South

West

Central

Month and Year

Year ● 2019 ● 2020



Profit by Month and Year

Year ● 2019 ● 2020



Sales by Segment



Sales by Payment Mode



Sales by Region



Sales
341.0K

Quantity
5239

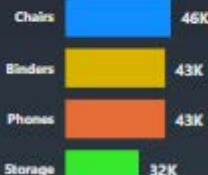
Profits
27K

Average Day
4

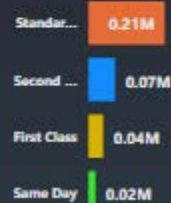
Sales by Category



Sales by Sub-Category




Sales by Ship Mode



Sales and Profit by State



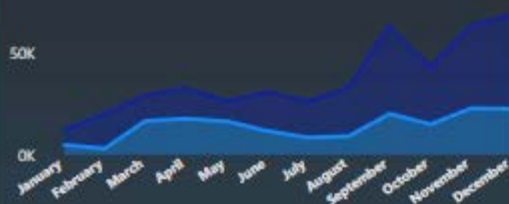
SUPER STORE SALES DASHBOARD



Central East South West

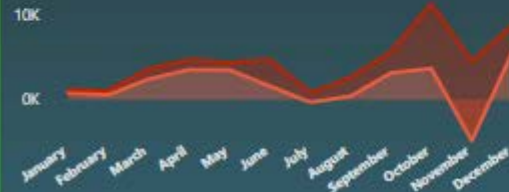
Sales by Month and Year

Year ● 2019 ● 2020

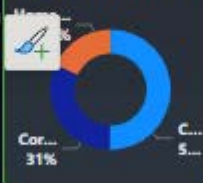


Profit by Month and Year

Year ● 2019 ● 2020



Sales by Segment



Sales by Payment Mode



Sales by Region



Sales
450.2K

Quantity
6251


Profits
53K

Average Day
4


Sales by Category



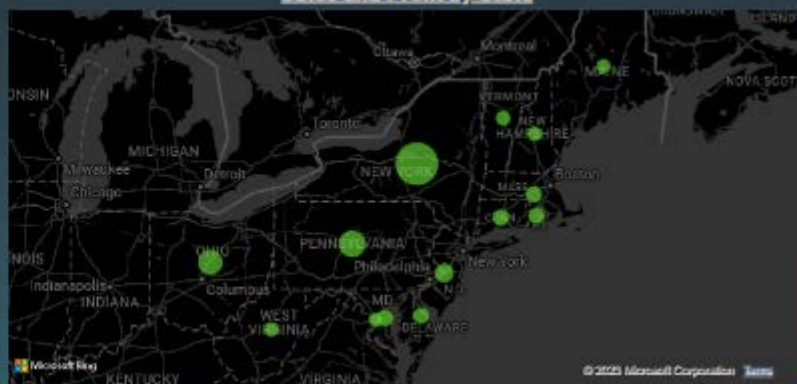
Sales by Sub-Category



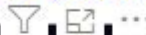
Sales by Ship Mode



Sales and Profit by State



SUPER STORE SALES DASHBOARD



Central

East

South

West

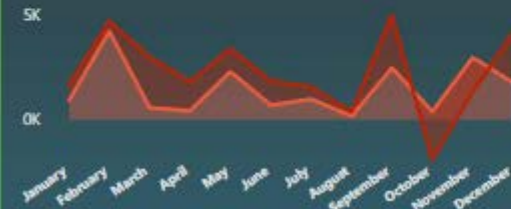
Sales by Month and Year

Year ● 2019 ● 2020



Profit by Month and Year

Year ● 2019 ● 2020



Sales by Segment



Sales by Payment Mode



Sales by Region



Sales
252.1K

Quantity
3529


Profits
27K

Average Day
4


Sales by Category



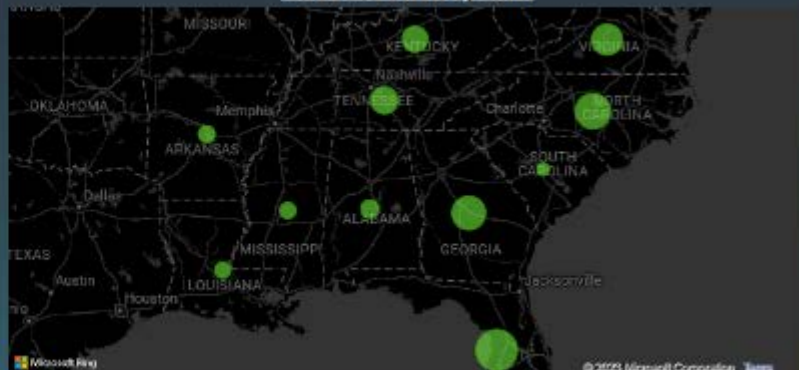
Sales by Sub-Category



Sales by Ship Mode



Sales and Profit by State



SUPER STORE SALES DASHBOARD



Central

East

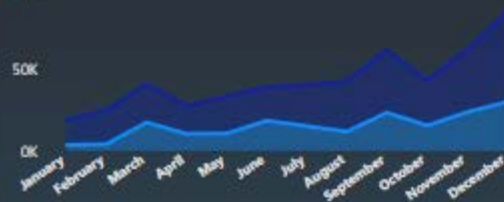
South

West

Sales by Month and Year

Year ● 2019 ● 2020

100K



Profit by Month and Year

Year ● 2019 ● 2020

10K



Sales by Segment



Sales by Payment Mode



Sales by Region



Sales
522.4K

Quantity
7298


Profits
68K

Average Day
4


Sales by Category



Sales by Sub-Category



Sales by Ship Mode



Sales and Profit by State



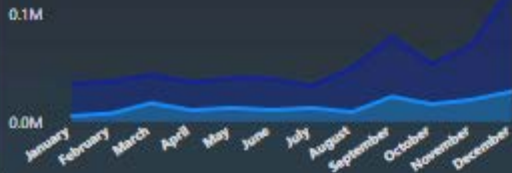
SUPER STORE SALES DASHBOARD



Central East South West

Sales by Month and Year

Year ● 2019 ● 2020



Profit by Month and Year

Year ● 2019 ● 2020



Sales by Segment



Sales by Payment Mode



Sales by Region



Sales
643.7K

Quantity
14K

Profits
75K

Average Day
4


Sales by Category



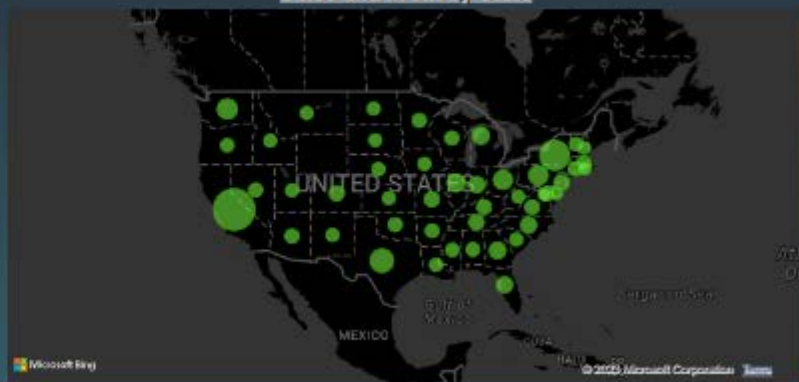
Sales by Sub-Category



Sales by Ship Mode



Sales and Profit by State



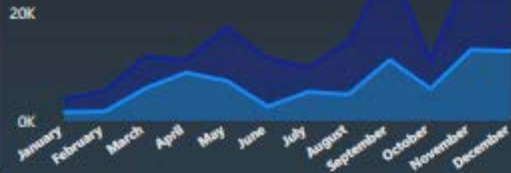
SUPER STORE SALES DASHBOARD



Central East South West

Sales by Month and Year

Year ● 2019 ● 2020

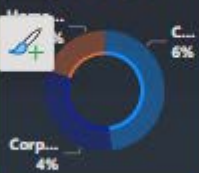


Profit by Month and Year

Year ● 2019 ● 2020



Sales by Segment



Sales by Payment Mode



Sales by Region



Sales
181.9K

Quantity
1288


Profits
13K

Average Day
4


Sales by Category



Sales by Sub-Category



Sales by Ship Mode



Sales and Profit by State



SUPER STORE SALES DASHBOARD



Central East South West

Sales by Month and Year

Year ● 2019 ● 2020



Profit by Month and Year

Year ● 2019 ● 2020



Sales by Segment



Sales by Payment Mode



Sales by Region



Sales
242.9K

Quantity
3554


Profits
30K

Average Day
2


Sales by Category



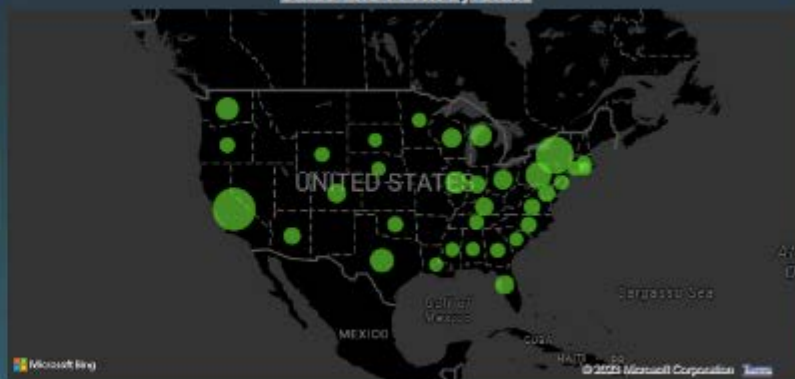
Sales by Sub-Category



Sales by Ship Mode



Sales and Profit by State



SUPER STORE SALES DASHBOARD

Central

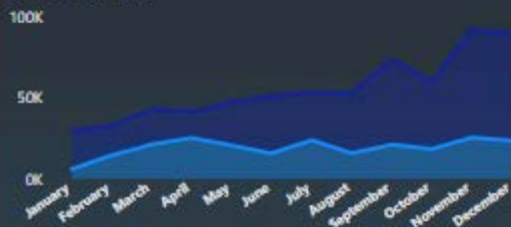
East

South

West

Sales by Month and Year

Year ● 2019 ● 2020



Profit by Month and Year

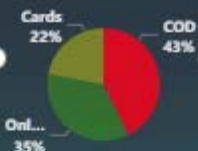
Year ● 2019 ● 2020



Sales by Segment



Sales by Payment Mode



Sales by Region



Sales
667.4K

Quantity
9247

Profits
82K

Average Day
4


Sales by Category



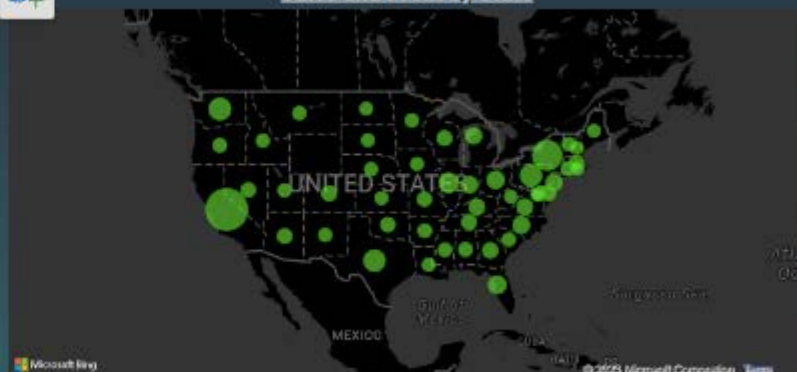
Sales by Sub-Category



Sales by Ship Mode



Sales and Profit by State



SUPERSTORE SALES 15 DAYS FORECAST

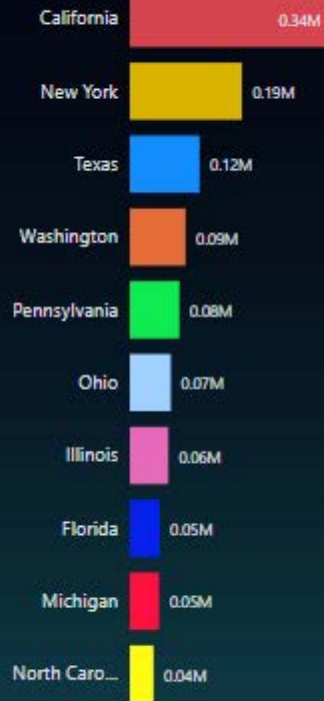
Sales Forecast



15 Days-SalesForecast



Sales by State



SUPERSTORE SALES 15 DAYS FORECAST

Sales Forecast



15 Days-SalesForecast



Sales by State   

California 0.34M

0.19M

State New York
Sum of Sales 186,748.10

0.12M

Washington 0.09M

Pennsylvania 0.08M

Ohio 0.07M

Illinois 0.06M

Florida 0.05M

Michigan 0.05M

North Caro... 0.04M

0.03M

0.02M

0.01M

Sum of Sales

SUPERSTORE SALES 15 DAYS FORECAST

Sales Forecast



15 Days-SalesForecast



Sales by State

