

ECOMMERCE SALES DASHBOARD

SEGMENT

Consumer

Corporate

Home Office

YTD SALES

\$2.06M

▼ -1.93 %

YTD PROFIT

\$233.68K

▲ 7.49 %

YTD QUANTITY

18.94K

▼ -10.5...

YTD PROFIT MARGIN

11.35 %

▲ 9.60 %

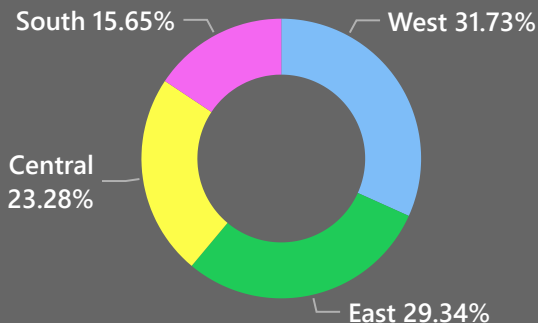
sales by category

Category	YTD Sale	PYTD Sales	YOY Sale	Trend
Technology	\$0.40M	0.40M	1.20 %	▲
Office Supplies	\$1.21M	1.27M	-4.67 %	▼
Furniture	\$0.45M	0.43M	3.23 %	▲

Top 5 product by YTD sales

Easy-staple paper	\$14K
Global Deluxe Hi...	\$11K
Bretford Rectang...	\$9K
Staples	\$9K
Xerox 1993	\$9K

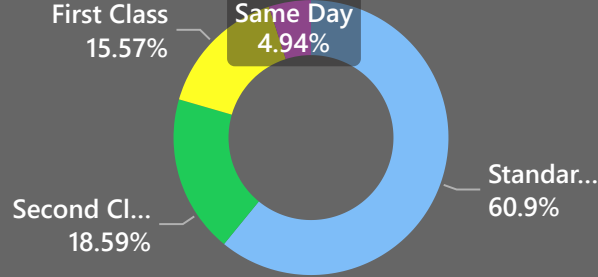
YTD Sale by Region



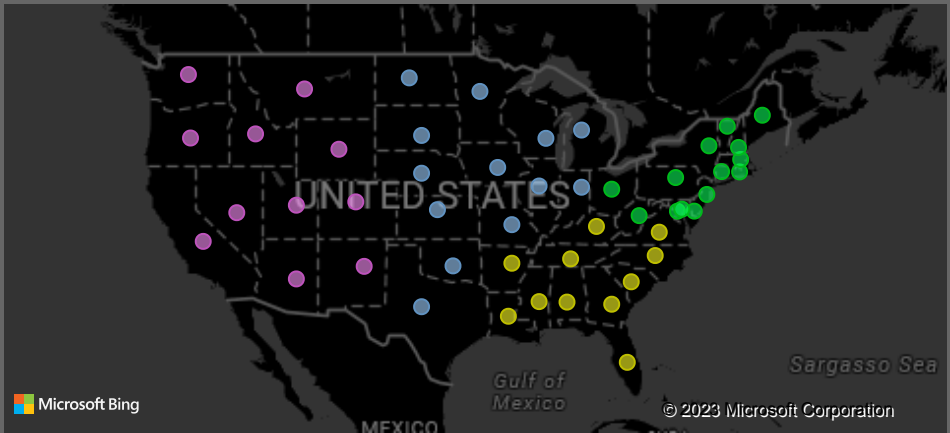
Bottom 5 product by YTD sales

Xerox 1973	\$0.23K
Eldon Expression...	\$0.2K
Wilson Jones dat...	\$0.16K
Tennsco Stur-D...	\$0.12K
Fellowes Super S...	\$0.11K

YTD Sale by Shipping type



sales by state



Region ● Central ● East ● South ● West