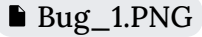





“Any.do” IOS Mobile APP Bug Reports


Note: You can also view the bug reports on google docs : [Any.do Bug Reports](#)


Test Case ID	TC_7
Bug ID	Bug_1
Bug Name	Sign in with email option is unavailable
Bug Description	If the user signed up with email , using the email icon , how will he sign in again? Option is unavailable
Steps To Reproduce	<ol style="list-style-type: none"> 1. Open App 2. Tap on Email icon 3. Choose sign in 4. Enter an already existing Email 5. Enter valid password 6. Tap on sign in
Expected Results	<ol style="list-style-type: none"> 1. User is signed in successfully 2. User is navigated to Home screen
Actual Result	Sign in with email option is unavailable
Attachments	
Priority	High ▾
Severity	Critical ▾
OS	ios (16.4.1(a))
Network	Wifi and Mobile Data
Affected Devices	Iphone 11



Test Case ID	TC_15
Bug ID	Bug_2
Bug Name	Changing the home screen from settings does not work
Bug Description	When the user changes the home screen he wants to be navigated to from settings , it does not get changed and he keeps on getting navigated to the default screen
Steps To Reproduce	<ol style="list-style-type: none"> 1. Tap on My day 2. Tap on “...” button on the top right 3. Tap on settings 4. Tap on” preferred home screen” 5. Choose calendar 6. Tap on done 7. Tap on “Home” icon
Expected Results	<ol style="list-style-type: none"> 1. User is directed to calendar screen
Actual Result	<ol style="list-style-type: none"> 1. User is directed to the default screen and nothing changes
Attachments	 Bug_2.mp4
Priority	Medium ▾
Severity	Medium ▾
OS	ios (16.4.1(a))
Network	Wifi and Mobile Data
Affected Device	Iphone 11


Test Case ID	TC_17
Bug ID	Bug_3
Bug Name	Error message is unclear when signing up with invalid email format
Bug Description	When the user is signing up with invalid email format, the error message is not clear and it does not show what the problem is which is very confusing
Steps To Reproduce	<ol style="list-style-type: none"> 1. Open App 2. Tap on Email icon 3. Enter an invalid Email format, ex:"habeba@gmailcom" 4. Tap on "✓" 5. Enter your full name 6. Enter your password 7. Tap on "Create Account"
Expected Results	<ol style="list-style-type: none"> 1. An error message appears to user saying that he should enter a valid email 2. No account is created
Actual Result	The error message is vague and unclear
Attachments	 Bug_3.PNG
Priority	High ▾
Severity	Critical ▾
OS	ios (16.4.1(a))
Network	Wifi and Mobile Data
Affected Devices	Iphone 11

Test Case ID	TC_18
Bug ID	Bug_4
Bug Name	Error message is unclear when signing up with an already existing email
Bug Description	When the user is signing up with an existing email, the error message is not clear and it does not show what the problem is which is very confusing
Steps To Reproduce	<ol style="list-style-type: none"> 1. Open App 2. Tap on Email icon 3. Enter an already existing email 4. Tap on “✓” 5. Enter your full name 6. Enter your password 7. Tap on “Create Account”
Expected Results	<ol style="list-style-type: none"> 1. An error message appears to user saying that this account already exists 2. No account is created 3. User can edit his email 4. User is redirected to “Sign in with email” screen
Actual Result	<ol style="list-style-type: none"> 1. The error message is vague and unclear 2. No “Sign in” with email option
Attachments	 Bug_3.PNG
Priority	High ▾
Severity	Critical ▾
OS	ios (16.4.1(a))
Network	Wifi and Mobile Data
Affected Device	Iphone 11

Test Case ID	TC_24
Bug ID	Bug_5
Bug Name	Creating a new task with white spaces only in task name is accepted
Bug Description	When creating a new task , adding white space in “I want to field ..” ,the task is created successfully with empty task name
Steps To Reproduce	<ol style="list-style-type: none"> 1. Tap on a List name under My Lists 2. Tap on “+” button 3. Add whitespaces in “I want to ..” field 4. Tap Done from keyboard
Expected Results	<ol style="list-style-type: none"> 1. Task is not created and an error message appears to user saying : “ Please enter a valid task name”
Actual Result	<ol style="list-style-type: none"> 1. Task is created, and name appears empty
Attachments	 Bug_5.mp4
Priority	Medium ▾
Severity	Low ▾
OS	ios (16.4.1(a))
Network	Wifi and Mobile Data
Affected Device	Iphone 11

Test Case ID	TC_25
Bug ID	Bug_6
Bug Name	Updating the task name with whitespace only gets saved
Bug Description	When updating the task name with adding only whitespace and no text , it gets saved successfully and the name appears empty
Steps To Reproduce	<ol style="list-style-type: none"> 1. Tap on a List name under My Lists 2. Tap on “+” button 3. Add white spaces only 4. Tap Save
Expected Results	<ol style="list-style-type: none"> 1. Task is not updated and an error message appears to user saying : “ Please enter a valid task name”
Actual Result	<ol style="list-style-type: none"> 1. Task is updated , and name appears empty
Attachments	 Bug_6.mp4
Priority	Medium ▾
Severity	Low ▾
OS	ios (16.4.1(a))
Network	Wifi and Mobile Data
Affected Device	Iphone 11

Test Case ID	–
Bug ID	Bug_7
Bug Name	“See more” button appears in all pages but “Last viewed” Page
Bug Description	
Steps To Reproduce	<ol style="list-style-type: none"> 1. Tap on “My day” screen 2. Observe the “...” button top right 3. Go back to home screen 4. Notice that the “...” button is unavailable
Expected Results	<ol style="list-style-type: none"> 1. “...” button is available in all screens
Actual Result	<ol style="list-style-type: none"> 1. “...” button is not available in home screen
Attachments	 Expected.PNG  Actual.PNG
Priority	Medium ▾
Severity	Low ▾
OS	ios (16.4.1(a))
Network	Wifi and Mobile Data
Affected Device	Iphone 11

Test Case ID	–
Bug ID	Bug_8
Bug Name	Password format or specifications is not stated to user
Bug Description	When the user is signing up with an email , he does not know the minimum number of characters , symbols allowed , digits , caps. Nothing is clear.
Steps To Reproduce	<ol style="list-style-type: none"> 1. Open App 2. Tap on email icon 3. Enter a valid email , ex:"habeba.naser1412@gmail.com" 4. Enter a valid full name , ex:"Habiba Ali" 5. Enter a valid password
Expected Results	Specifications of allowed password format is given to user
Actual Result	Password format is not given and user does not know why he cannot create an account
Attachments	 Bug_8.PNG
Priority	High ▾
Severity	Critical ▾
OS	ios (16.4.1(a))
Network	Wifi and Mobile Data
Affected Device	Iphone 11