

Name: Omar Ghieh

Project 2

Hello, the main idea of this website, company to give us internet, the first page is login, you can create new account by “Sign up”.


A login form centered on a solid blue background. The form is contained within a white rectangular box. At the top of the white box is a blue icon of a person with a signal tower on their head. Below the icon is the word "Login" in a bold, black, serif font. Underneath, there are two input fields: "Username:" followed by a text box with the placeholder "Enter the username !", and "Password:" followed by a text box with the placeholder "Enter the password !". Below these fields are two blue buttons: "Login" and "Reset". At the bottom of the white box is a single, wider orange button labeled "Sign up".

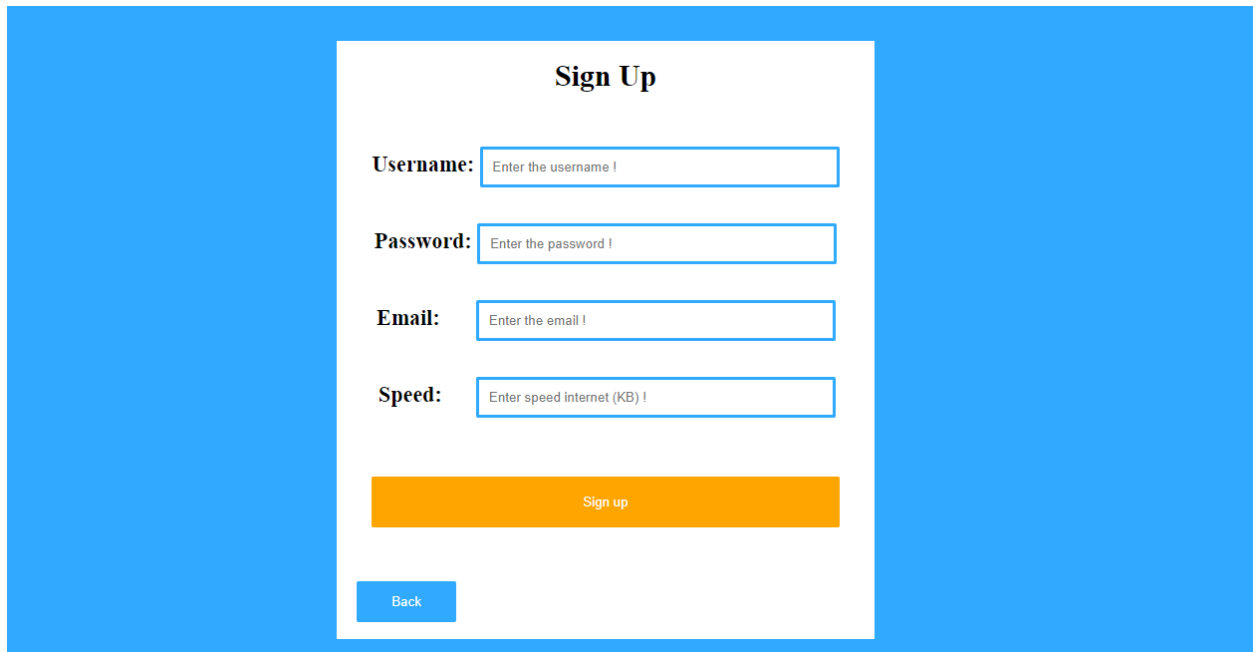


Login

Username:

Password:

Write username, password, Email, and the speed of internet but write the speed of internet by KB, I wrote in placeholder, why should you write the speed of internet by KB, because when you write the speed, I wrote code to put automatically the Price in database. 



The image shows a 'Sign Up' form centered on a blue background. The form is a white rectangle with a title 'Sign Up' at the top. It contains four input fields: 'Username' with placeholder 'Enter the username !', 'Password' with placeholder 'Enter the password !', 'Email' with placeholder 'Enter the email !', and 'Speed' with placeholder 'Enter speed internet (KB) !'. Below these fields is a large orange 'Sign up' button. At the bottom left of the form is a small blue 'Back' button.

Sign Up

Username:

Password:

Email:

Speed:

[Sign up](#)

[Back](#)

when you create new account you can log in, and write the username and the password, and you can go to the services page,





Login

Username:


Password:

Login


Reset

Sign up

Services page, as you see we display all the data username and speed, and price, of all the users. ↓

[Services](#)[Contact me](#)[About](#)

UserName: Omar GhiehSpeed: 200 KBPrice: 20\$

Omar Ghieh
[Logout](#)

#	Speed	Price
1	100 KB	8\$
2	200 KB	15\$
3	300 KB	22\$
4	400 KB	33\$
5	500 KB	43\$
6	600 KB	55\$
7	700 KB	63\$
8	800 KB	75
9	900 KB	88\$

I wrote code of this tool to calculate the speed of internet, if the user need the change the speed of internet, you can see the price of any speed.



Speed Calculator

Speed: KB

Price(\$):

[Calculate](#)

These the best 5 websites to test speed of internet.

How to test your speed?



SPEEDTEST

Internet Health Test

Xfinity xFi Speed Test

Testmy.net

Speedof.me

Contact me page, you should write the Email,Name,Message(problem), and if you like, put the screenshot of this problem, and click Submit.

The image will go to the file “problems”.



Email

Name

Message

Screenshot The problem: No file chosen

Submit

Reset

About page.



Hello, How are you?

This website to explain about the services of internet and you can choose (Speed) of internet ,and when you sign up don't forget the username or password

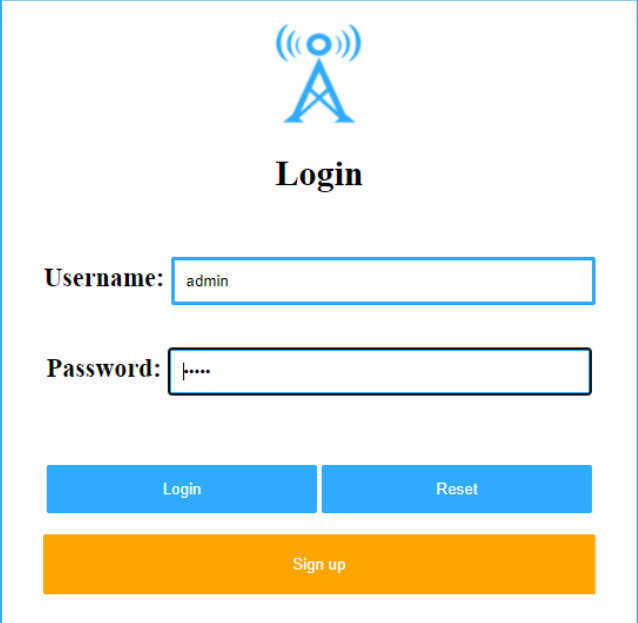
if you forget you can go to contact me page and send the feedback


to forget the password and we can change the password

Thank you for visited My website :)

Now when you write in username and password “admin”, you can go to the admin page.

Admin page you can edit and delete any data, and when the user sends the problems in “Contact me”, you see all the problems and when you put “Solved” the problems will be deleted.





Login

Username:



Password:

Users page, as you see, only admin can see this data of users. ↓

<div>  <div>UsersProblems</div> <div>  Admin Logout </div> </div>								
ID	UserName	Password	Email	Speed	Price	Date	Update	Delete
1	Omar Ghieh	1234	omarghie@gmail.com	200 KB	20\$	2021-01-01	Update	Delete
2	Ahmad Ali	ahmad123	ahmad123@gmail.com	500 KB	30\$	2019-05-10	Update	Delete
3	Ali Mhamad	3465	ali.mhamad@gmail.com	800 KB	50\$	2016-03-15	Update	Delete
4	Omar Hajj	534121omar	omar.hajj.123@gmail.com	250 KB	25\$	2019-09-20	Update	Delete
5	Khaled wter	lilo123	khaled.khaled@gmail.com	700 KB	50\$	2016-03-06	Update	Delete
6	Mhamad karim	122@44	mhamad2001@gmail.com	450 KB	30\$	2016-09-20	Update	Delete
7	jad ahmad	%1232@	jadjad999@gmail.com	1 MB	60\$	2014-04-11	Update	Delete
8	Rita hamad	..@rita@..	rita091204@gmail.com	100 KB	10\$	2019-02-01	Update	Delete
9	Fida talal	159753	fida.oo.123@gmail.com	900 KB	50\$	2019-10-08	Update	Delete
10	Karim karim	0315489	kik.kk.kk1123@gmail.com	1.5 MB	100\$	2020-06-04	Update	Delete

When you go to problem page, you can see all the problems of users.

I sent this problem for example. ↓

<div>  <div>UsersProblems</div> <div>  Admin Logout </div> </div>				
Nb/Ms	Email	Name	Messages	Solved
4	asffas@gmail.com	omar	My problems	Solved

Finally, if you click on the logout button, you will go to the login page.