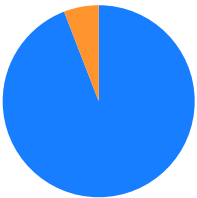


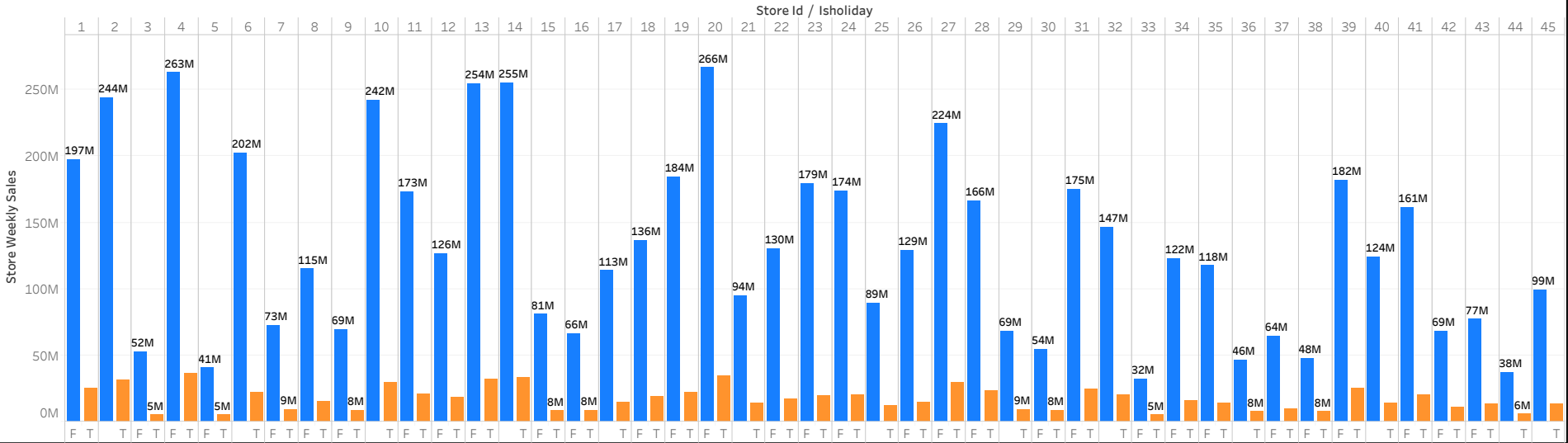
First Date:
Min. Isholiday
False

Weekly Sales
6.74Bri

All Stores Weekly Sales by IsHoliday



Weekly Sales by Store and Holiday



Temperature

25.33M

Weekly Sales

6.74Bn

Earliest date:

Min. Date

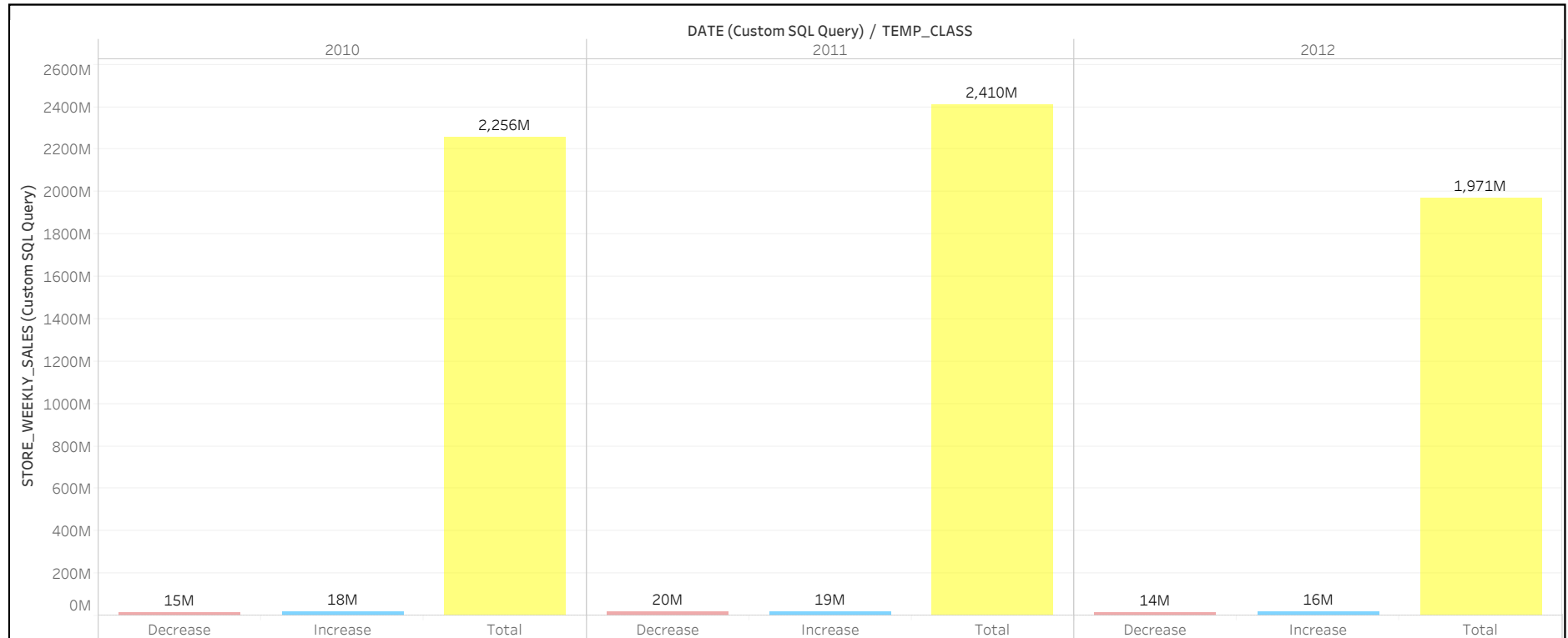
February 5, 2010

TEMP_CLASS

Decrease

Increase

Total



Hadi Hosseini
Project 1

Weekly_Sales by Store_Size



Store Id	Store Size	Store Weekly Sales
20	203,742	301,397,792.46
4	205,863	299,543,953.38
14	200,898	288,999,911.34
13	219,622	286,517,703.80
2	202,307	275,382,440.98
10	126,512	271,617,713.89
27	204,184	253,855,916.88
6	202,505	223,756,130.64
1	151,315	222,402,808.85
39	184,109	207,445,542.47
19	203,819	206,634,862.10
31	203,750	199,613,905.50
23	114,533	198,750,617.85
24	203,819	194,016,021.28
11	207,499	193,962,786.80
28	206,302	189,263,680.58
41	196,321	181,341,934.89
32	203,007	166,819,246.16
18	120,653	155,114,734.21
22	119,557	147,075,648.57
12	112,238	144,287,230.15
26	152,513	143,416,393.79
34	158,114	138,249,763.00
40	155,083	137,870,309.79
35	103,681	131,520,672.08
8	155,078	129,951,181.13
17	93,188	127,782,138.83
45	118,221	112,395,341.42
21	140,167	108,117,878.92
25	128,107	101,061,179.17
43	41,062	90,565,435.41
15	123,737	89,133,683.92
7	70,713	81,598,275.14
42	39,690	79,565,752.43
9	125,833	77,789,218.99
29	93,638	77,141,554.31
16	57,197	74,252,425.40
37	39,910	74,202,740.32

Hadi Hosseini
Project 1

Weekly_Sales by Month and Store_Type

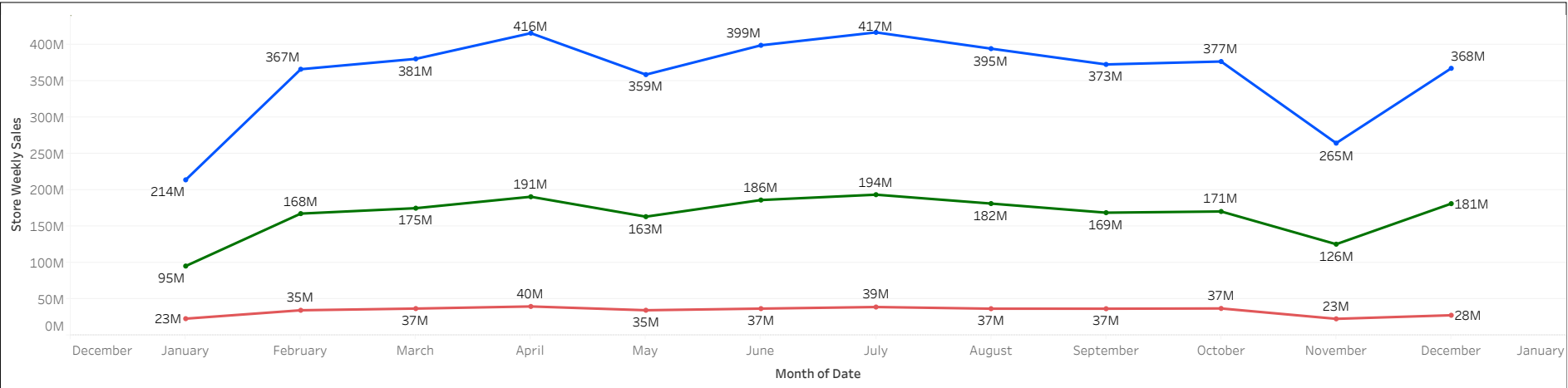
Store Type (group)

- A
- B
- C

Store Type

- A
- B
- C

Month of Date	Store Type		
	A	B	C
January	214,176,168.10	95,446,454.80	22,975,815.59
February	366,507,672.38	167,671,723.74	34,548,494.33
March	380,774,533.10	175,136,037.61	36,875,330.57
April	416,180,129.88	190,880,594.59	39,799,060.50
May	359,086,595.84	163,455,609.25	34,583,366.86
June	399,448,005.77	186,362,500.36	36,819,380.71
July	417,243,210.39	193,743,232.00	39,014,534.86
August	394,863,683.69	181,504,990.04	36,721,535.09
September	373,118,622.19	168,953,941.76	36,688,615.31
October	377,131,480.28	170,604,194.60	37,049,112.71
November	264,721,386.61	125,545,696.87	22,748,641.53
December	367,763,234.52	181,395,761.20	27,679,639.48



Hadi Hosseini
Project 1

Markdown Sales by Year and Store

Store Id	Date					2011
	2010					
	Markdown1	Markdown2	Markdown3	Markdown4	Markdown5	
1						2,947,709
2						3,910,352
3						1,209,727
4						3,076,439
5						775,677
6						3,214,929
7						1,167,583
8						1,717,990
9						1,088,770
10						3,066,459
11						2,781,802
12						3,870,548
13						4,945,241
14						3,931,439
15						1,899,111
16						964,137
17						2,303,857
18						2,659,089
19						4,818,642
20						5,263,066
21						2,063,587
22						3,943,982
23						2,556,468
24						3,503,771
25						2,421,203
26						2,029,988
27						4,776,683
28						4,219,307
29						1,634,944
30						92,174
31						3,628,789

Year of Date

☐ Null

☒ 2010

☒ 2011

☒ 2012

Measure Names

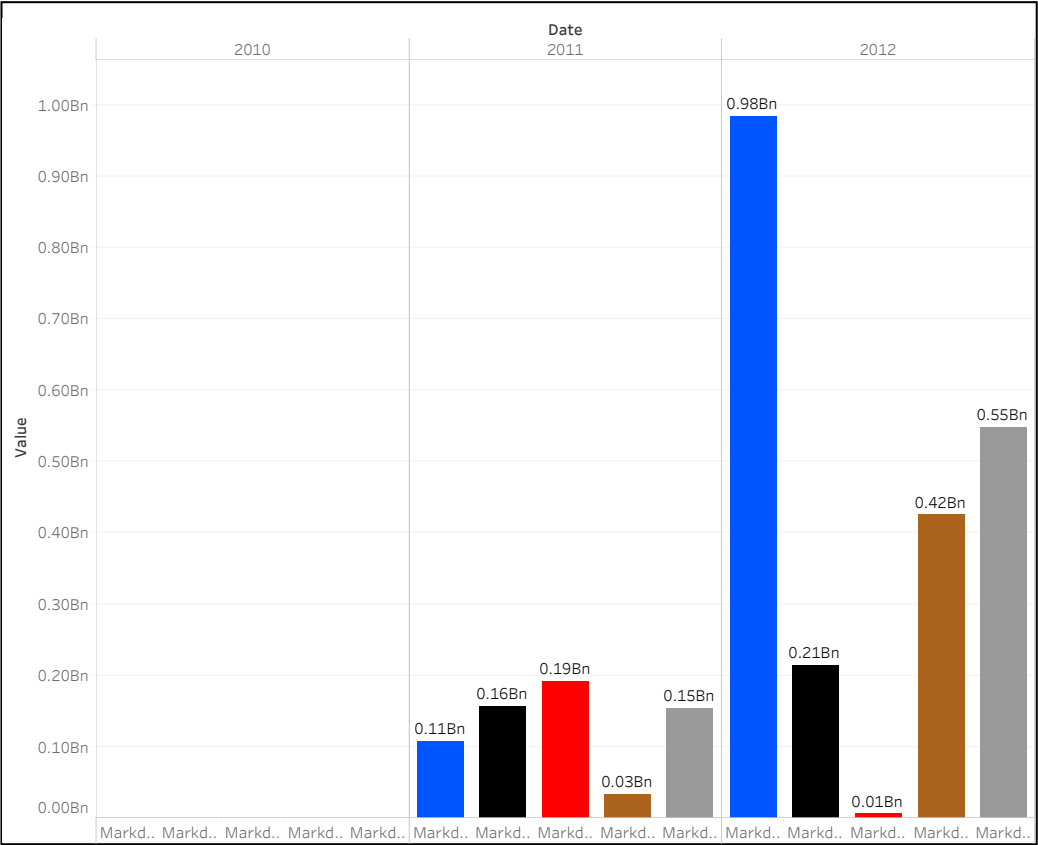
☒ Markdown1

☒ Markdown2

☒ Markdown3

☒ Markdown4

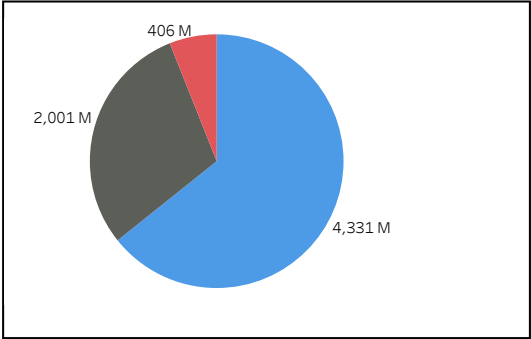
☒ Markdown5



Weekly_Sales by Store_Type

Store Type

- ☒ A
- ☒ B
- ☒ C

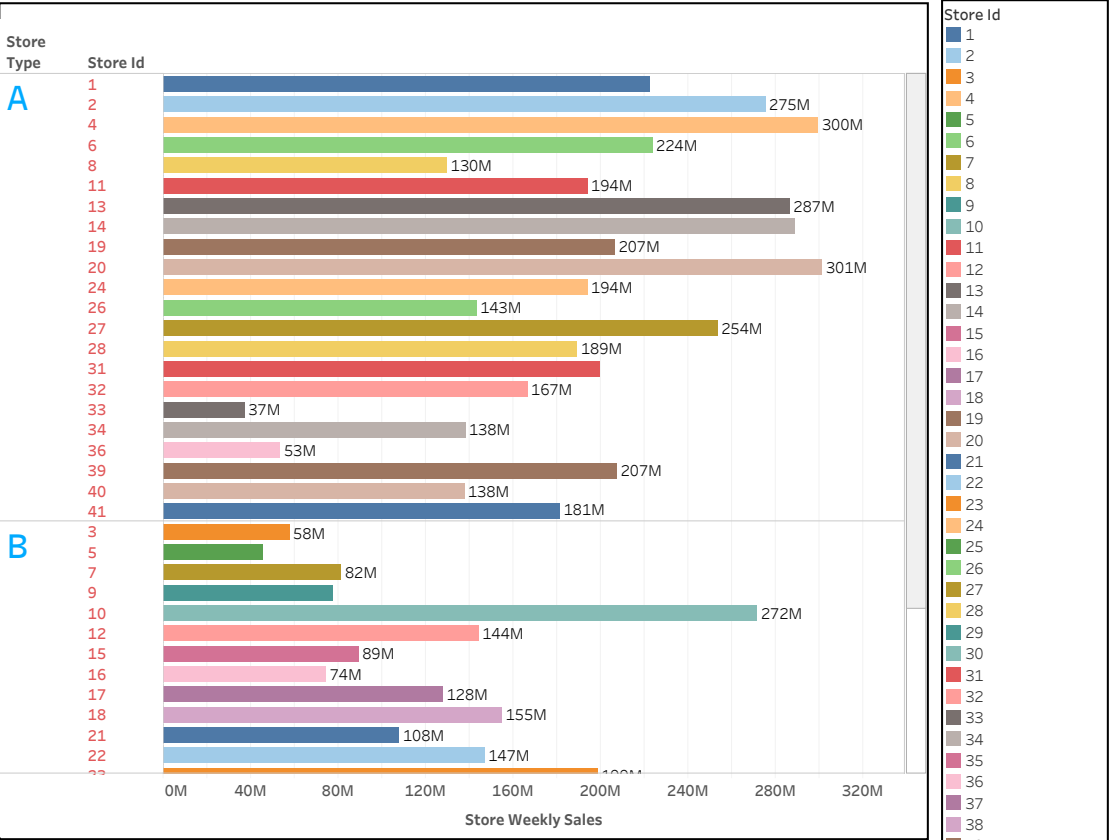


Store Type

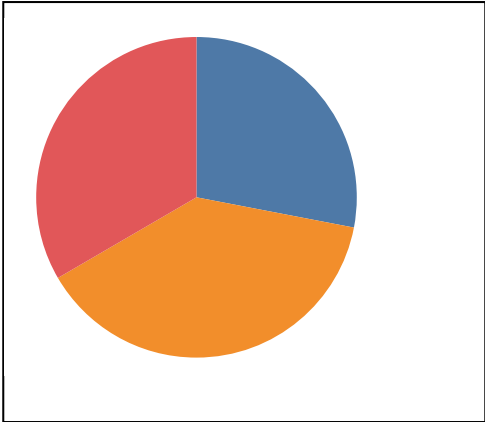
- A
- B
- C

Store Weekly Sales

6,737 M



Fuel Price by Year



Year of Date

- 2010
- 2011
- 2012

Year of Date

All

Year of Date

Store Id All

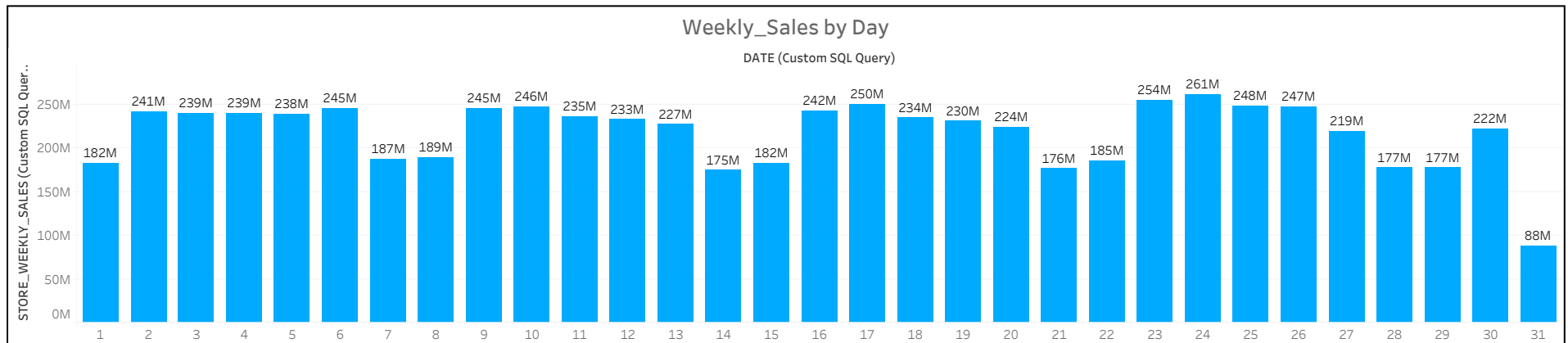
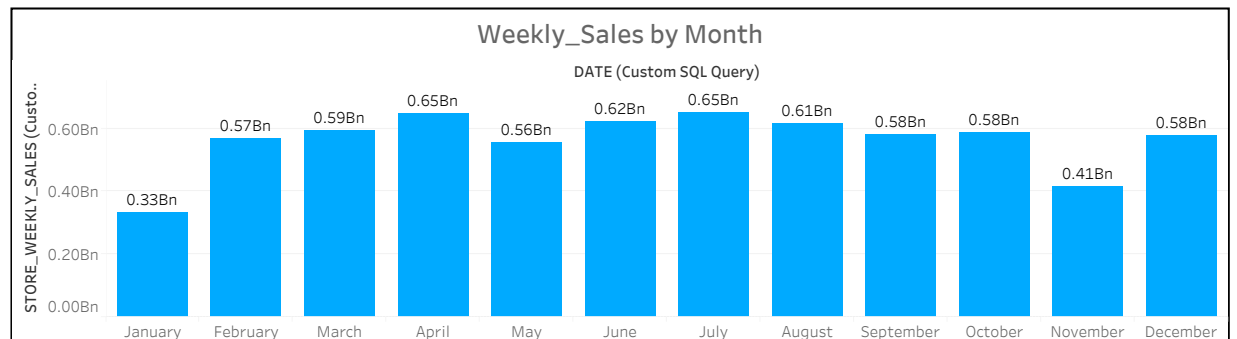
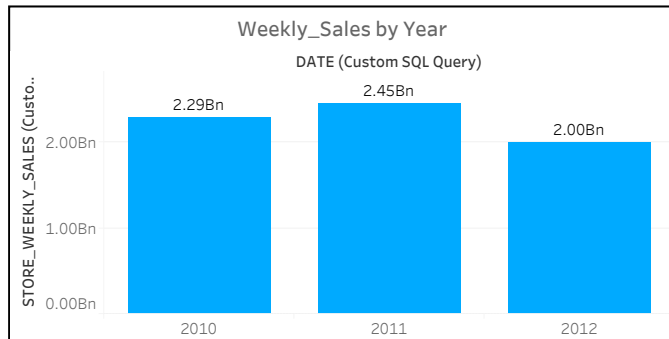
Null 1.42M

Year of Date

- 2010
- 2011
- 2012

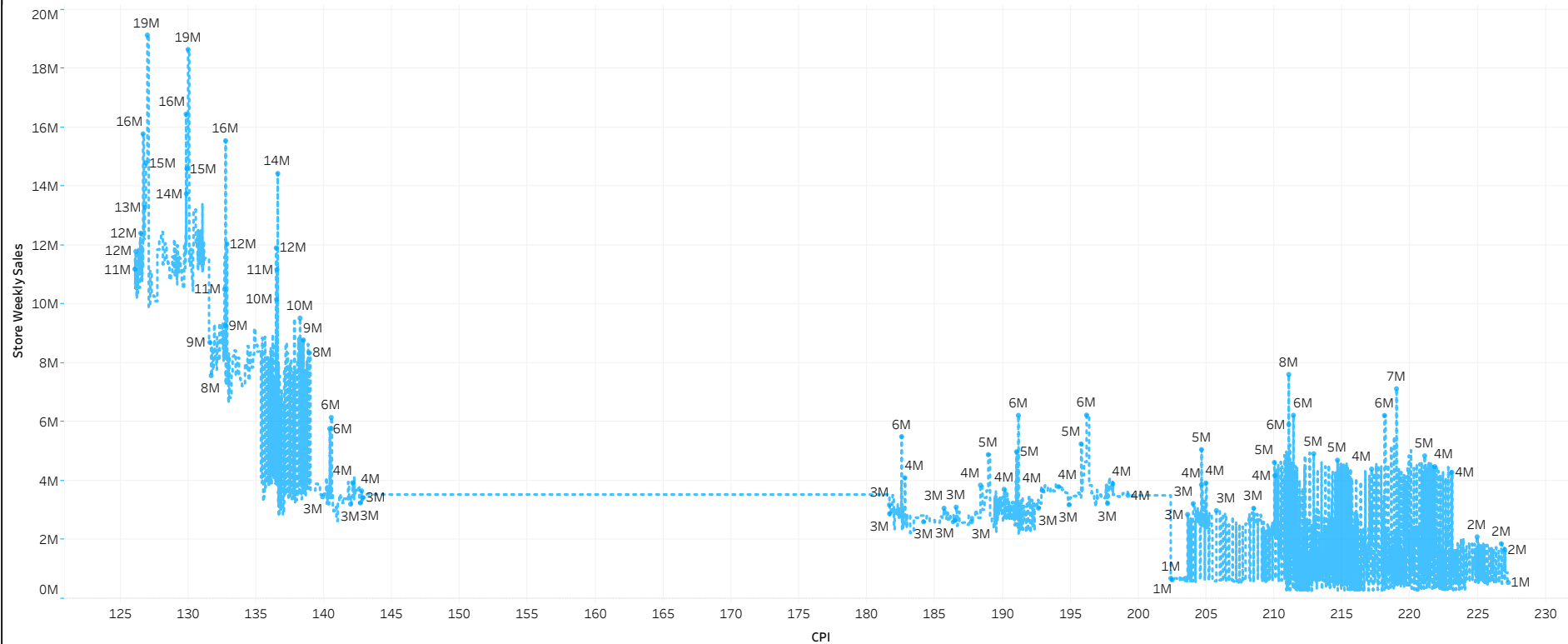
Store Id	Date			Grand Total
	2010	2011	2012	
31	9,204	12,644	10,800	32,647
29	9,115	12,638	10,791	32,544
17	9,269	12,429	10,740	32,438
34	9,361	12,772	10,728	32,860
8	8,970	12,327	10,558	31,855
7	8,940	12,163	10,526	31,629
39	8,962	12,318	10,522	31,802
16	8,428	11,766	10,485	30,679
21	8,672	11,874	10,302	30,848
3	8,183	11,241	9,664	29,088
5	8,080	11,329	9,576	28,985
9	7,871	11,159	9,556	28,586
38	7,328	10,098	9,205	26,631
42	6,800	9,408	8,758	24,967
33	6,329	8,946	8,007	23,283
37	6,252	9,042	8,006	23,300
44	6,650	9,009	7,957	23,616
30	6,384	9,052	7,648	23,084
43	6,151	8,392	7,182	21,725
36	5,430	7,788	6,758	19,977
Grand Total	397,258	546,807	472,843	1,416,908

Weekly_Sales by Year, Month, Day



Hadi Hosseini
Project 1

Weekly_Sales by CPI



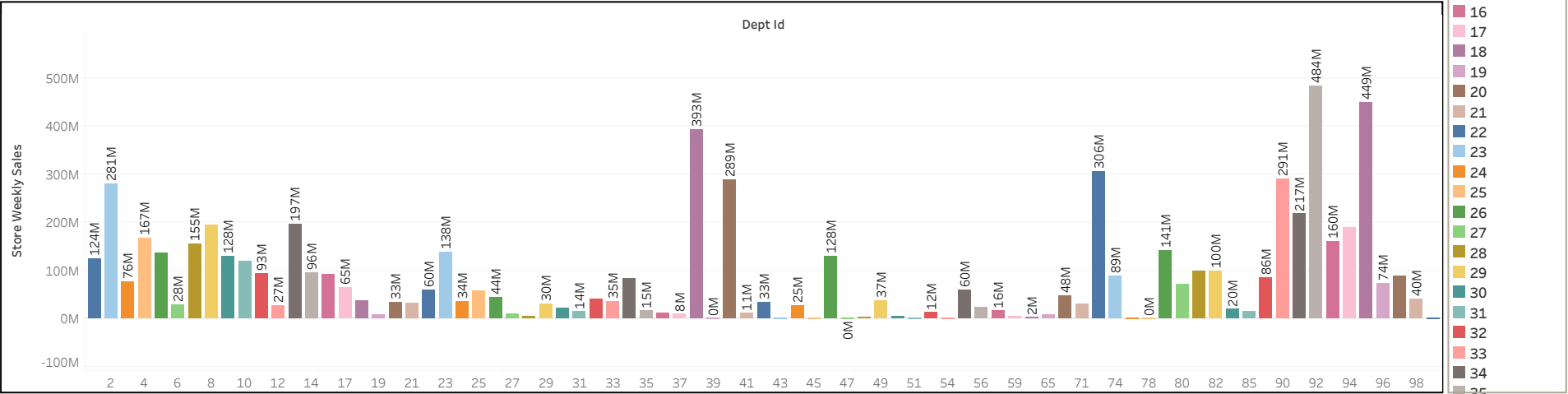
Hadi Hosseini
Project 1

Dept Id	
1	123,638,777
2	280,611,174
3	75,892,450
4	167,146,746
5	135,607,359
6	28,420,667
7	155,477,563
8	194,280,781
9	128,393,257
10	117,897,388
11	93,329,276
12	26,760,120
13	197,321,570
14	95,694,666
16	91,670,682

Department-wise Weekly_Sales

Top 5 Department-wise Sales	
Dept Id	
95	449,320,163
92	483,943,342
90	291,068,464
72	305,725,152
38	393,118,137

Total Weekly_Sales
6.74Bn



Hadi Hosseini
Project 1