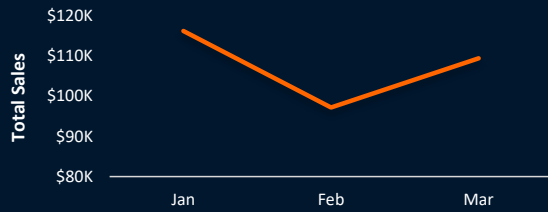


Sales trend by month



Sales Dashboard

\$322,967
Total Sales

Electronic accessories
Highest Selling product

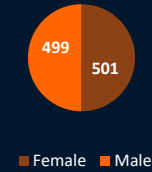
Super Market Sales

Super Market Pivot

Months

- Jan
- Feb
- Mar

of transactions by gender



Customer t...

Member

Normal

Branch

A

B

C

Product line

Electronic acc...

Fashion access...

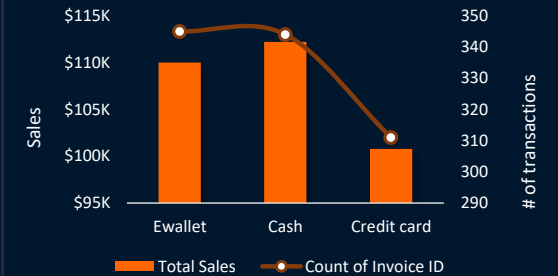
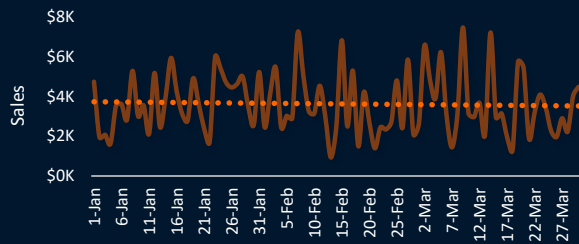
Food and beve...

Health and be...

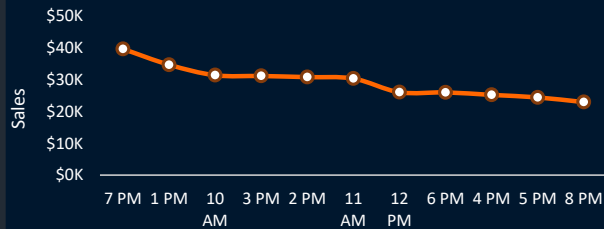
Home and life...

Sports and tra...

Sales trend by day



Sales trend by Hour



Sales by Product Line

