

# blinkit

India's Last Minute App

## Filters

Outlet Location Type

All

Outlet Size

All

Item Type

All

\$1.20M

Total Sales

\$141

Average Sales

3.9

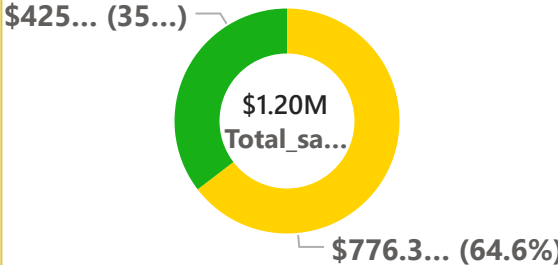
Average Ratings

8523

No of Items

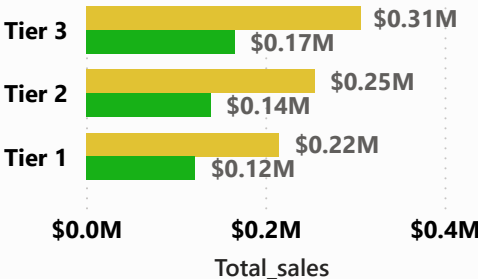
## Fat Content

Low Fat Regular Fat

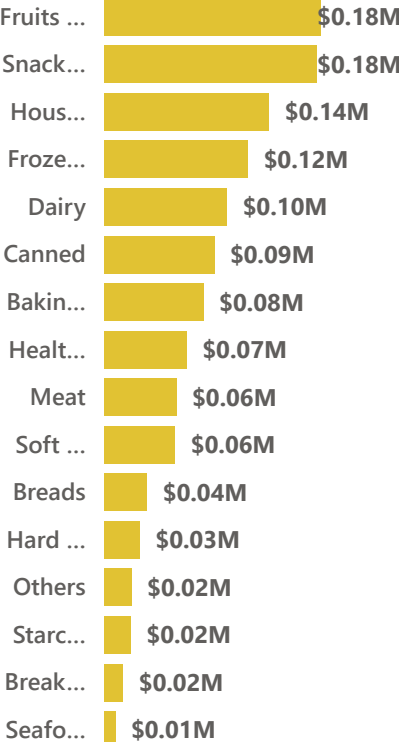


## Fat By Outlet

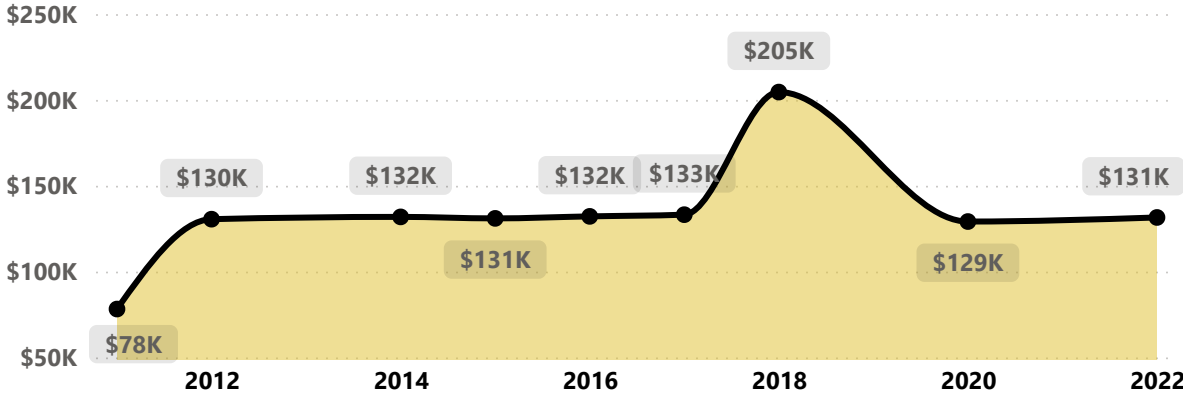
Low Fat Regular Fat



## Item Type

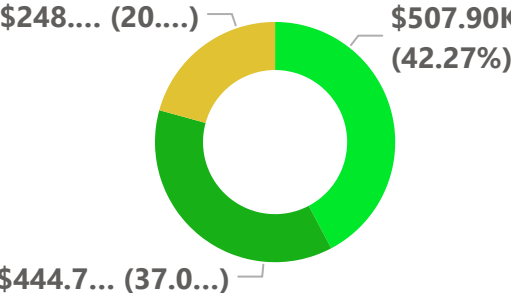


## Outlet Establishment

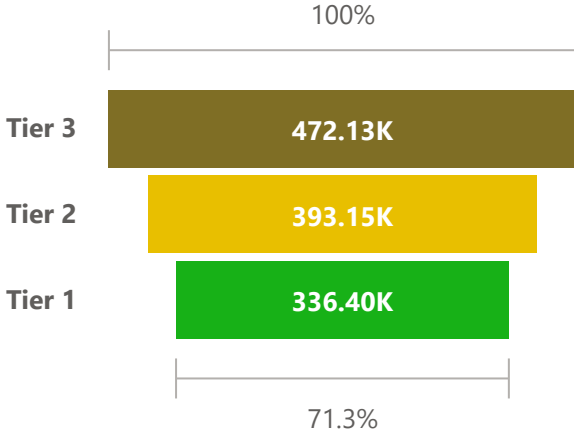


## Outlet Size

Medium Small High



## Outlet Location



## Outlet Type

Outlet Type	Total_sales	No_of_Items	Average_sales	avg_rating	Item Visibility
Supermarket Type1	\$787.55K	5577	\$141	4	338.65
Grocery Store	\$151.94K	1083	\$140	4	113.57
Supermarket Type2	\$131.48K	928	\$142	4	56.62
Supermarket Type3	\$130.71K	935	\$140	4	54.80