



Filter by properties

Filter by City

Filter by Status

Filter by Platform

Filter by Month

Filter by Week

REVENUE

10.431

Chg % vs PM

Occupancy %

56 %

Chg % vs PM


Avg Rating

4.2


Chg % vs PM

Split by City


REVENUE



Occupancy %



Avg Rating

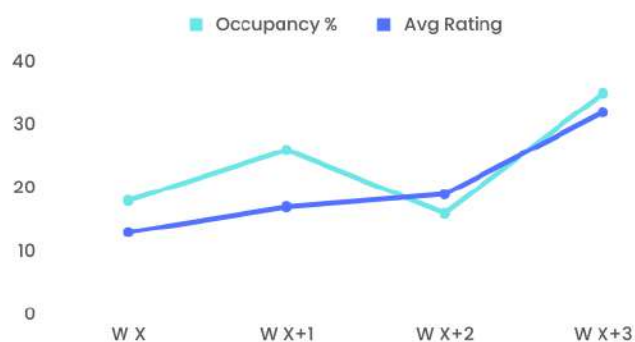


Property by key Metrics


Show Hotels by property_id, city, Revenue, Occupancy %, Avg. Rating %, Cancellation Rate % etc

Chg % vs PM = % of Change vs Previous Month

Trend by Weeks



Occupancy by day type



Bookings % by Platform

