

ECOMMERCE SALES DASHBOARD

438K

Sum of Amount

5615

Sum of Quantity

37K

Sum of Profit

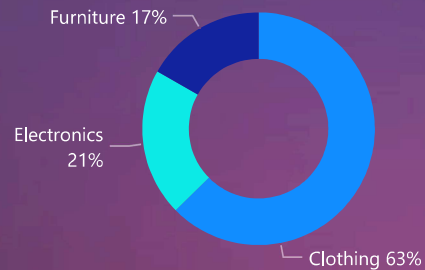
121K

Sum of AOV

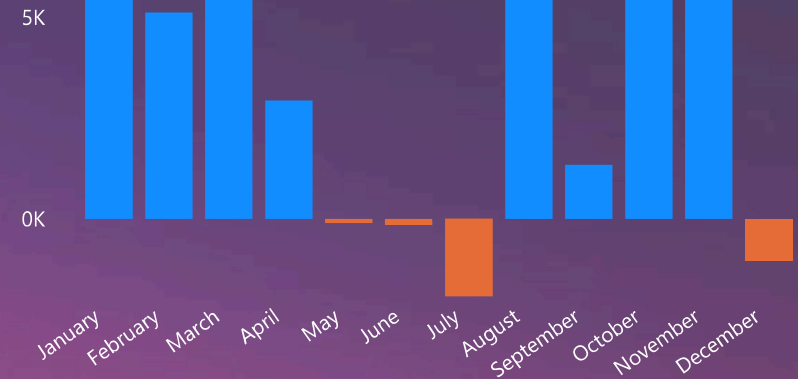
Sum of Amount by State



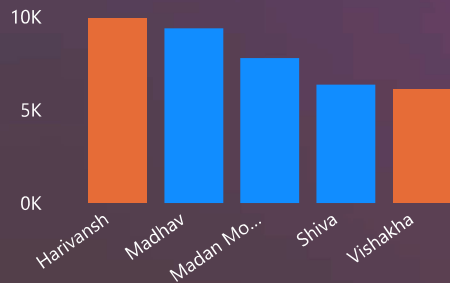
Sum of Quantity by Category



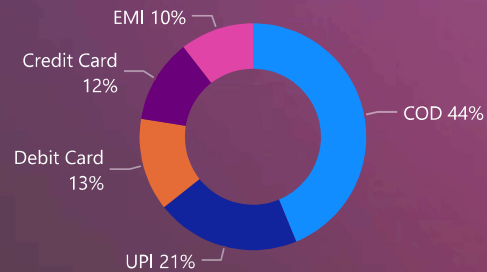
Profit by Month



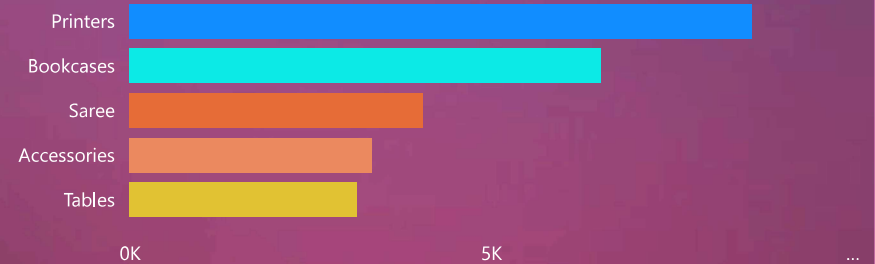
Sum of Amount by CustomerName



Sum of Quantity by PaymentMode



Sum of Profit by Sub-Category



HR Analytics Dashboard

Human Resources

Research & Developme...

Sales

Count of Employee

1413

Attrition

229

Attrition Rate

16.2%

Avg Age

37

Avg Salary

6.5K

Avg Years

7.0

Attrition by Age

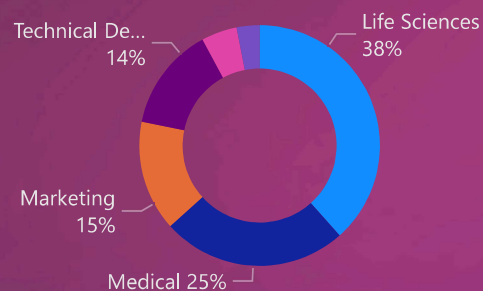
Male

Fem...

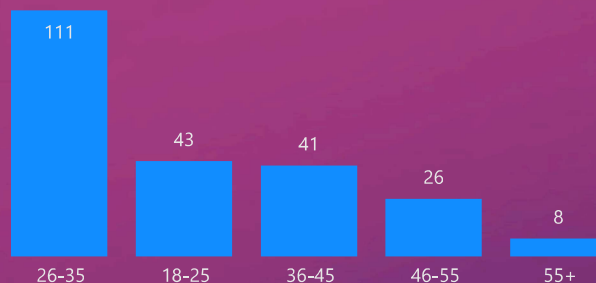
138

77

Attrition by Education



Attrition by Age

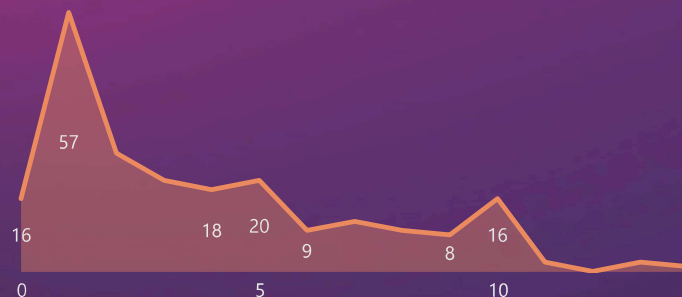


JobRole	1	2	3	4	Total
Healthcare Representative	2	2	1	4	9
Human Resources	5	2	3	2	12
Laboratory Technician	18	8	21	13	60
Manager	1	2	1	1	5
Manufacturing Director	2	2	3	2	9
Research Director	0	1	1	0	2
Research Scientist	11	10	14	9	44
Sales Executive	16	9	18	12	55
Sales Representative	7	10	9	7	33
Total	62	46	71	50	229

Attrition by Age



Attrition by Age



Attrition by Age

