

STUDENT DETAILS

NAME: K.HARIKA SRI LAKSHMI.

COLLEGE NAME: GODAVARI INSTITUTE OF ENGINEERING AND TECHNOLOGY

BRANCH: ELECTRONICS AND COMMUNICATION ENGINEERING.

ROLL NUMBER: 22551A04D8



PROJECT TITLE/PROBLEM STATEMENT

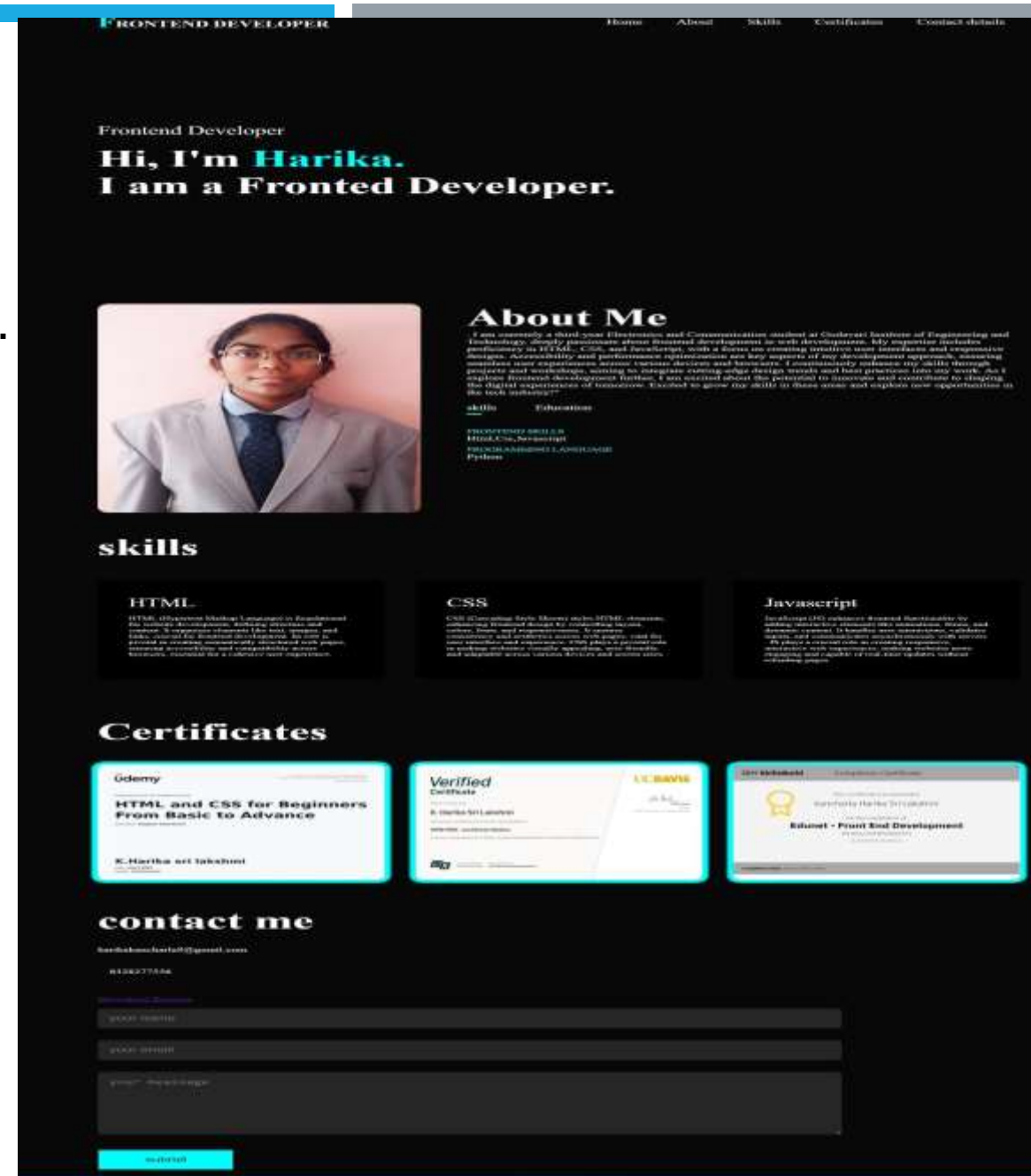
STUDENT PORTFOLIO CREATION

- In Today's world the technology is rapidly changing in every aspects. In a competitive world we have to stand above all competitors so we should be more creative and we have to show our skill, achievements in a effective manner. By creating interactive websites to show case our potential towards our work. Student portfolio is very helpful to highlight our skills. This helps students to present their work more interactive with unique idea.

AGENDA

OBJECTIVE: To create student portfolio website that showcase skills, achievements, certificates, contact details.

- Selecting and planning: Definite goals to showcase skills and planning entire webpage structure.
- Designing: Layout structures like creating home page, about, skills, certificates, contact details.
- Developing: Create project files using Frontend languages like html structure, css styling, interactive javascript.
- Hyper links and Navigation bars, Text, Media.
- Browser compatibility : Testing websites with different browsers like chrome, Firefox, safari.



PROJECT OVERVIEW

- Introduction of student portfolio: A personal student portfolio website to showcase skills, education, projects, certificates in a better manner.
- Features: Responsive Design, Navigation bars, Home section, about, skills, certificates, contact information.
- Technologies used:
 - Hyper text markup language(HTML)
 - Cascading style sheet(CSS)
 - Javascript.
- A fully functional ,visually appealing portfolio website for professional development and job search.

WHO ARE THE END USERS OF THIS PROJECT?

- The end users of this projects are :
- skilled Employers
- potential Employers
- Job seekers
- Academic institutions
- clients

YOUR SOLUTION AND ITS VALUE PROPOSITION

- Effective way presentation.
- Comprehensive information.
- Easy to understand and userfriendly.
- Interactive and responsive design.
- Enhanced visibility.
- personal growth.

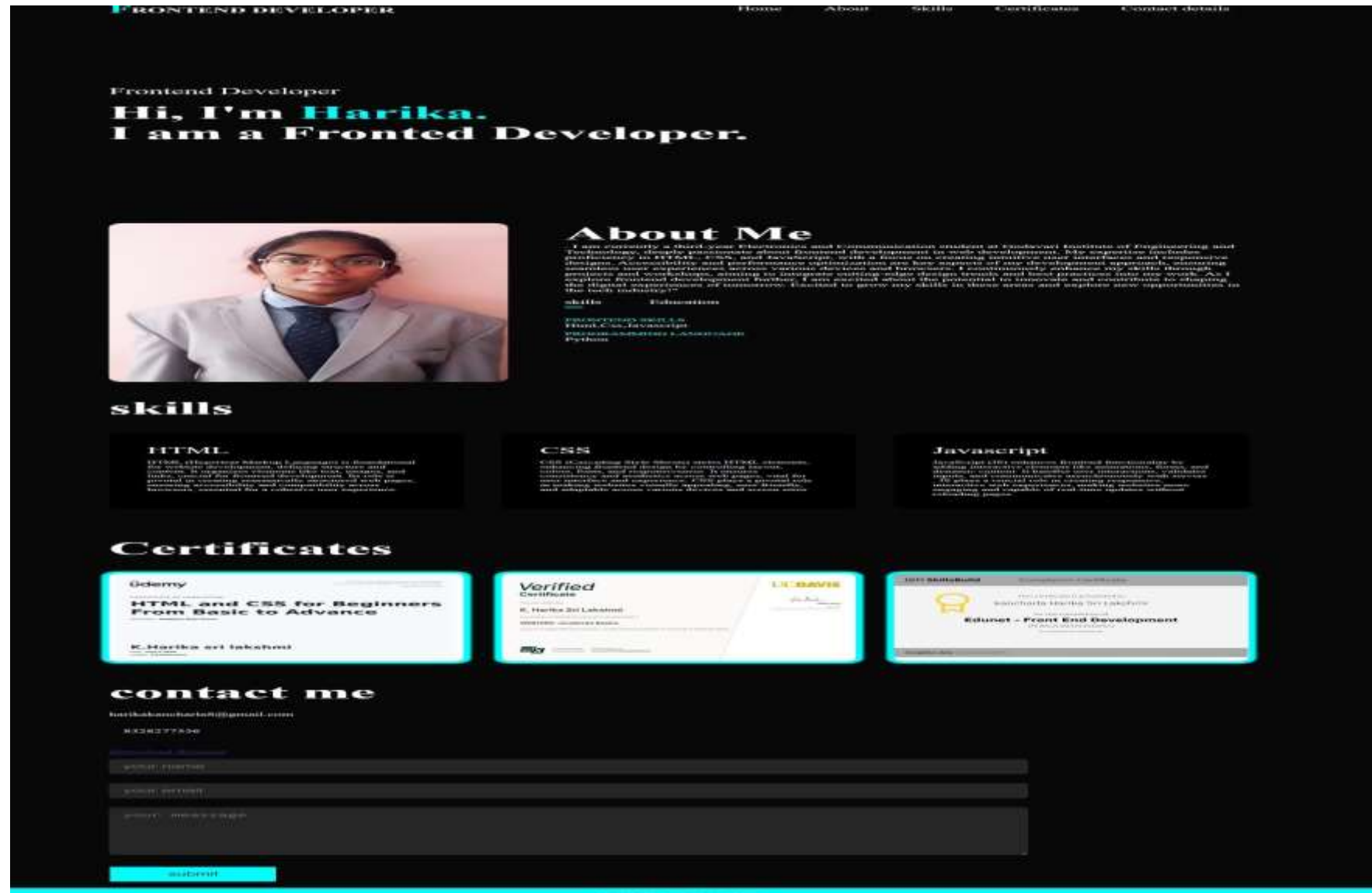
HOW DID YOU CUSTOMIZE THE PROJECT AND MAKE IT YOUR OWN

- personal branding
- unique design
- preference for Interviews
- To show creative skills
- Responsive and interactive interface.

MODELLING

- Different pages
- Interactive web design
- Layout and structure
- Styling
- Interactivity
- Accessibility

RESULTS



LINKS:

GITHUB: <https://github.com/Hahbb/Portfolio-internship.git>