

# Finance Dashboard

Year

Date

2018

2019

2020

2021

Jan  
21

Dec  
20

Nov  
20

Oct  
20

Sep  
20

Aug  
20



## Income

₹1.51M

78%

22%

₹333.50K

Income

Expense %

Savings%

Net worth Generated

All  
Time

₹1.51M

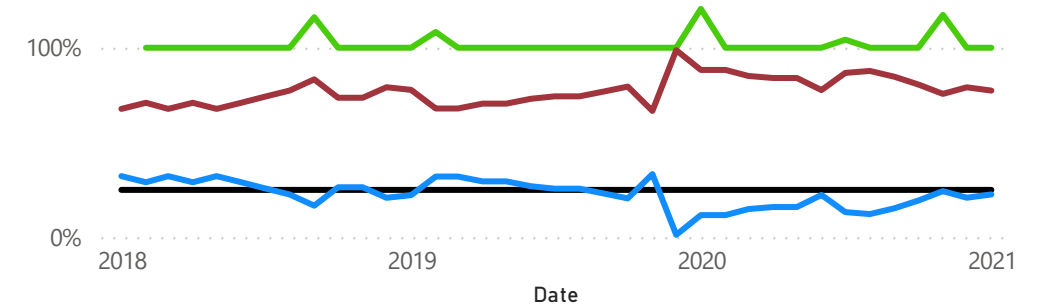
78%

22%

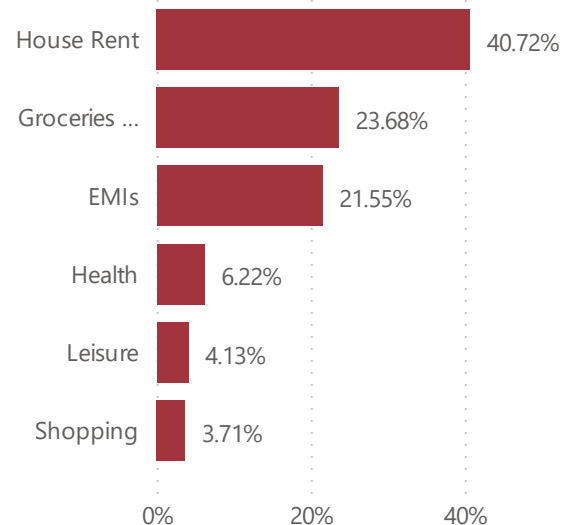
₹333.50K

## Do I spend/save acc. to what I earn?

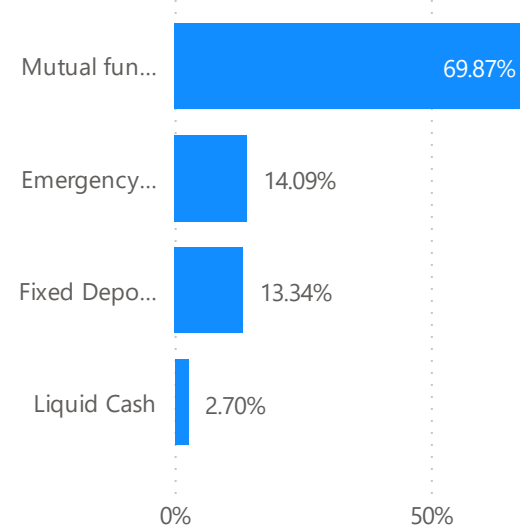
Income Change MoM % Expense % Savings target Savings %



## Where/ How do I spend?



## Where/ How do I save?

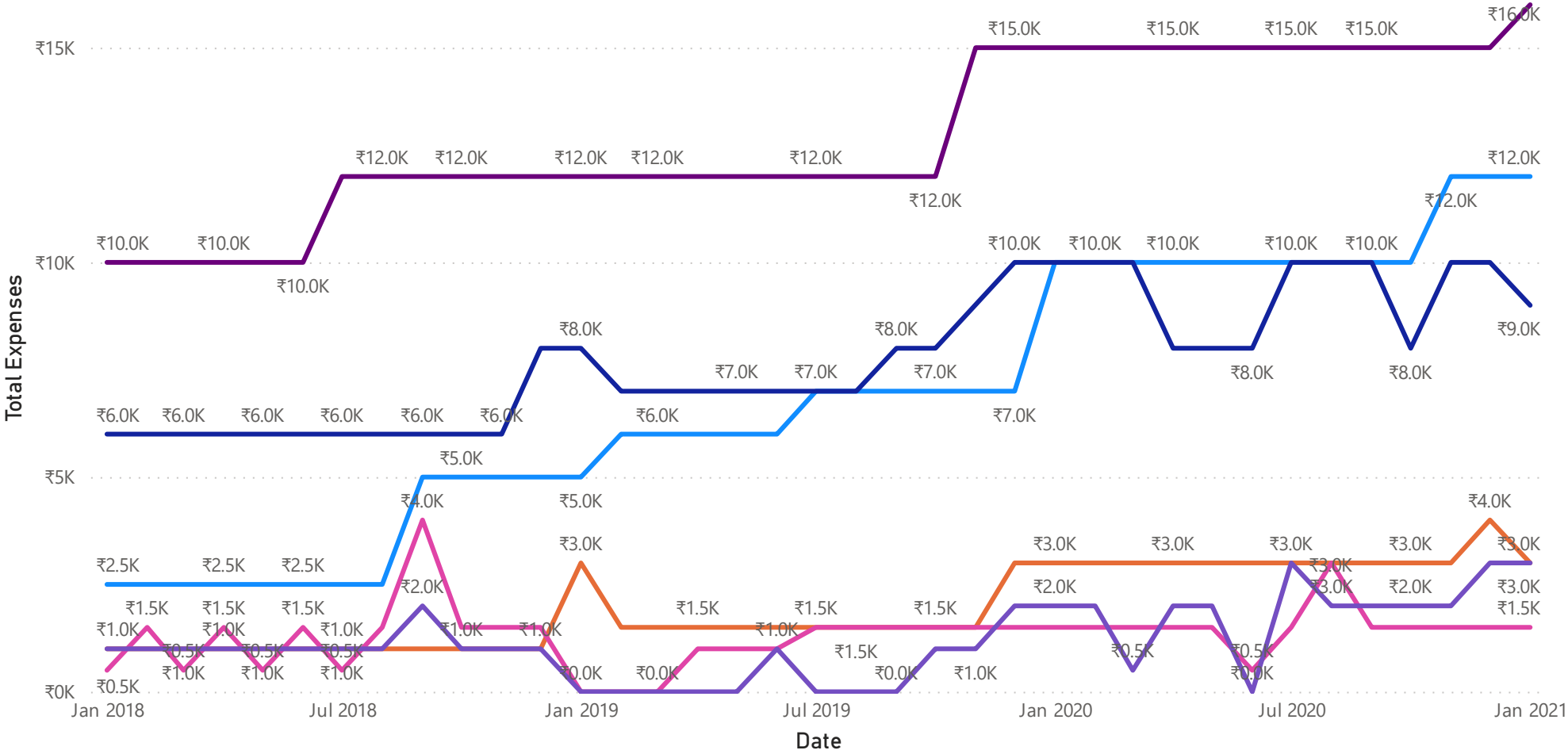


## Detailed statement

Type	2018	2019	2020	2021	Total
Income	₹392,000.00	₹465,000.00	₹593,000.00	₹57,500.00	₹1,5
Salary	₹380,000.00	₹420,000.00	₹533,000.00	₹51,500.00	₹1,3
Source 2	₹12,000.00	₹45,000.00	₹60,000.00	₹6,000.00	₹1
Savings	₹104,500.00	₹117,000.00	₹99,000.00	₹13,000.00	₹3
Emergency Fund	₹20,000.00	₹15,000.00	₹9,000.00	₹3,000.00	₹
Fixed Deposit	₹18,000.00	₹13,000.00	₹11,000.00	₹2,500.00	₹
Liquid Cash	₹4,500.00	₹12,000.00	-₹7,000.00	-₹500.00	₹
Mutual funds	₹62,000.00	₹77,000.00	₹86,000.00	₹8,000.00	₹2
Expense	₹287,500.00	₹348,000.00	₹494,000.00	₹44,500.00	₹1,1
EMIs	₹40,000.00	₹77,000.00	₹124,000.00	₹12,000.00	₹2
Groceries & Food	₹74,000.00	₹83,000.00	₹112,000.00	₹9,000.00	₹2
Health	₹12,000.00	₹21,000.00	₹37,000.00	₹3,000.00	₹
Total	₹784,000.00	₹930,000.00	₹1,186,000.00	₹115,000.00	₹3,0

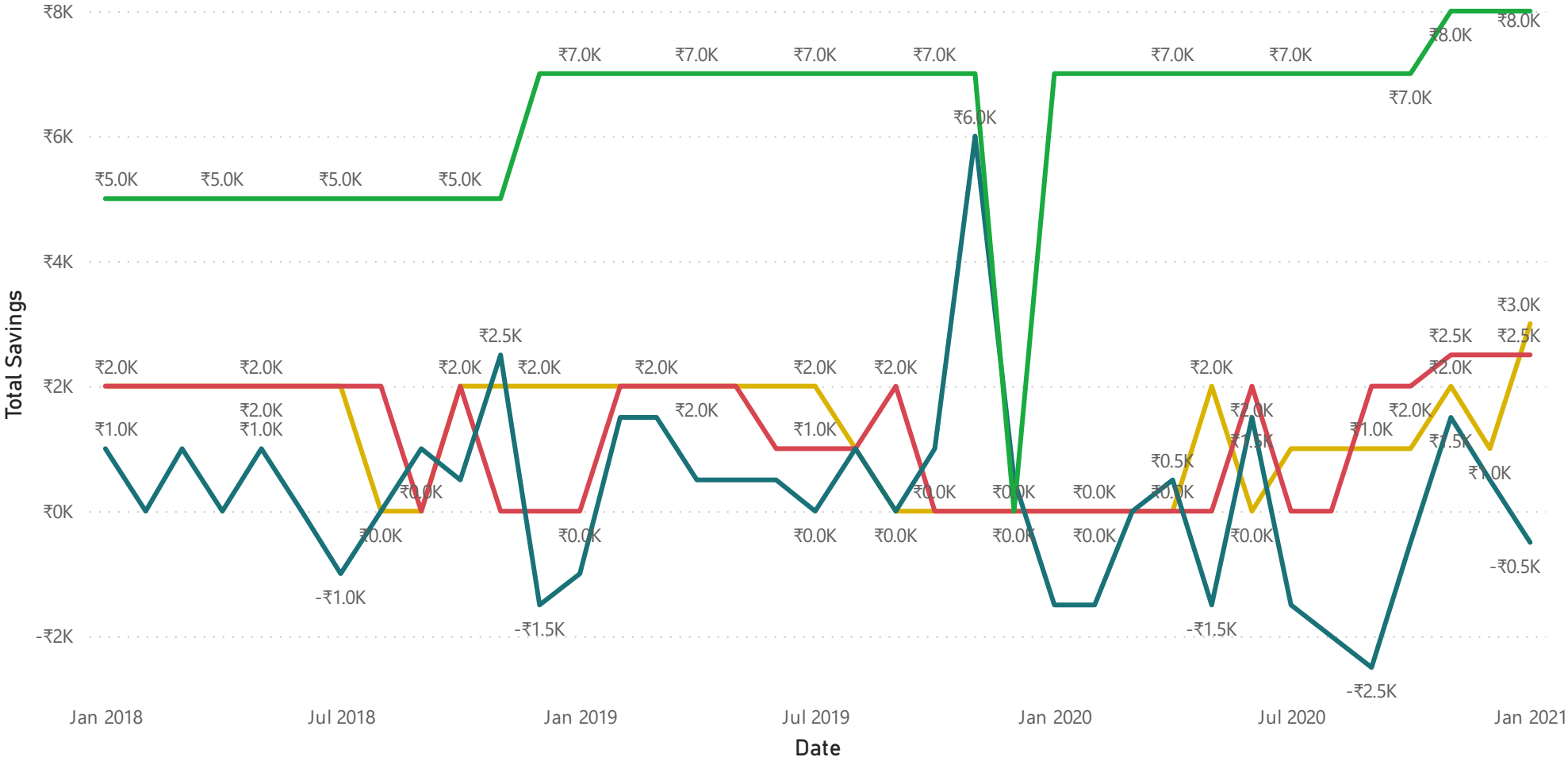
Total Expenses by Date and Component

Component EMI's Groceries & Food Health House Rent Leisure Shopping

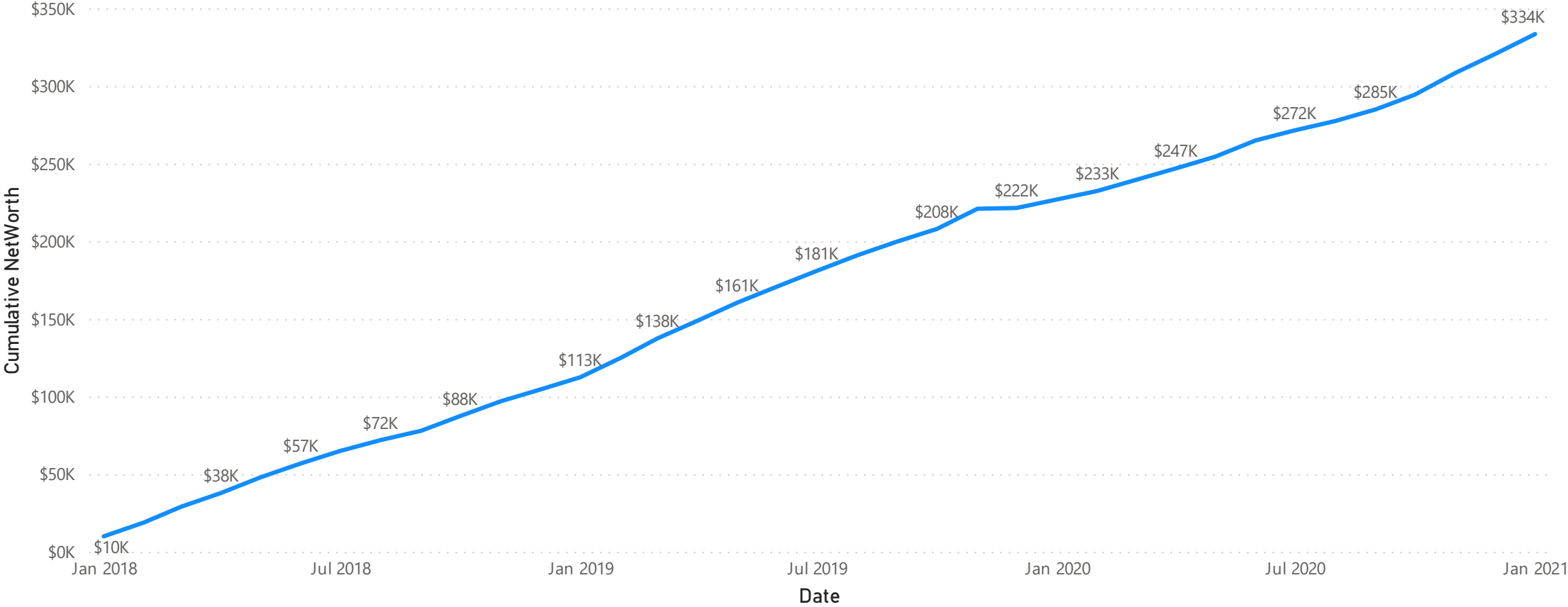


Total Savings by Date and Component

Component   ● Emergency Fund   ● Fixed Deposit   ● Liquid Cash   ● Mutual funds



Cumulative NetWorth by Date



Total Income, Total Expenses and Savings % by Date

