

# Hotel Revenue

Year

2018

2020

country

All

hotel

All

\$36.65M

REVENUE

\$104.48

Average of adr

368K

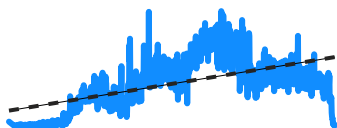
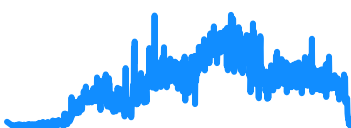
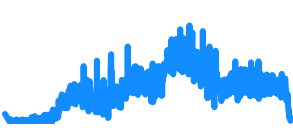
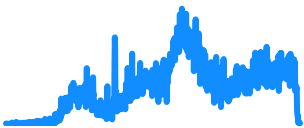
Total Nights

25.81%

Average of Discount


8689

Car Spaces



Revenue by reservation\_status\_date and hotel

hotel City Hotel Resort Hotel



Year	Revenue	Car Parking Spaces	Parking Spaces %
2018	\$4,655,619.581184494	1283	2.49%
City Hotel	\$1,624,180.386274346	185	0.95%
Resort Hotel	\$3,031,439.19491013	1098	3.43%
2020	\$12,481,021.19832019	2248	2.05%
City Hotel	\$6,870,091.476576397	532	0.88%
Resort Hotel	\$5,610,929.721743784	1716	3.51%
2019	\$19,512,411.93507908	5158	2.50%
City Hotel	\$10,321,748.07626093	1384	1.29%
Resort Hotel	\$9,190,663.858818367	3774	3.80%
Total	\$36,649,052.71458376	8689	2.36%

Revenue by hotel

