

ESG Report  
Global

Number Of Companies In  
The Reporting Scope

522

Number Of Responding  
Companies

342

Percentage Of Companies  
Covered

66%

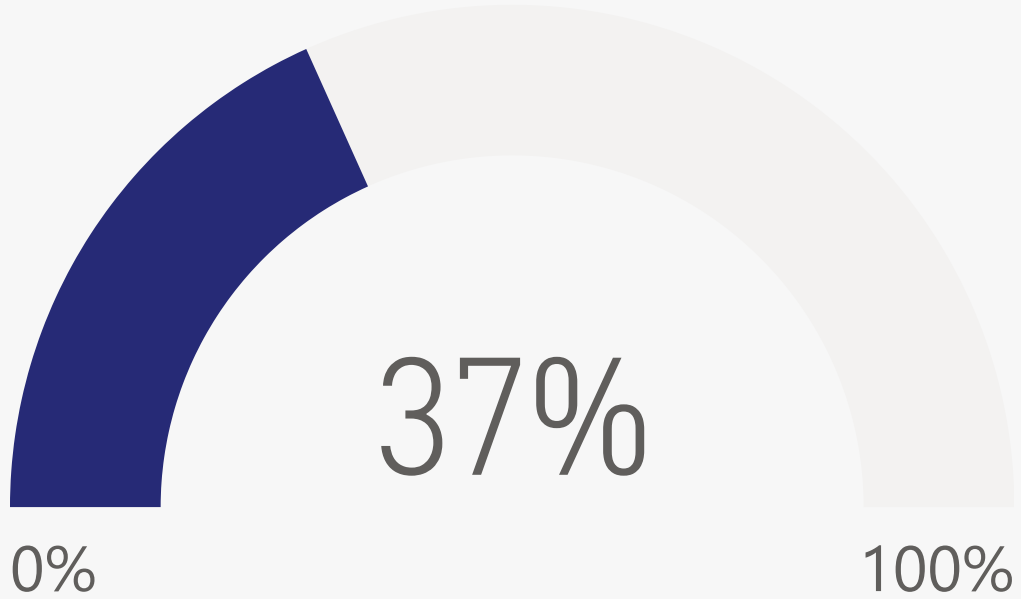
% Of Invested Capital  
Covered

83%

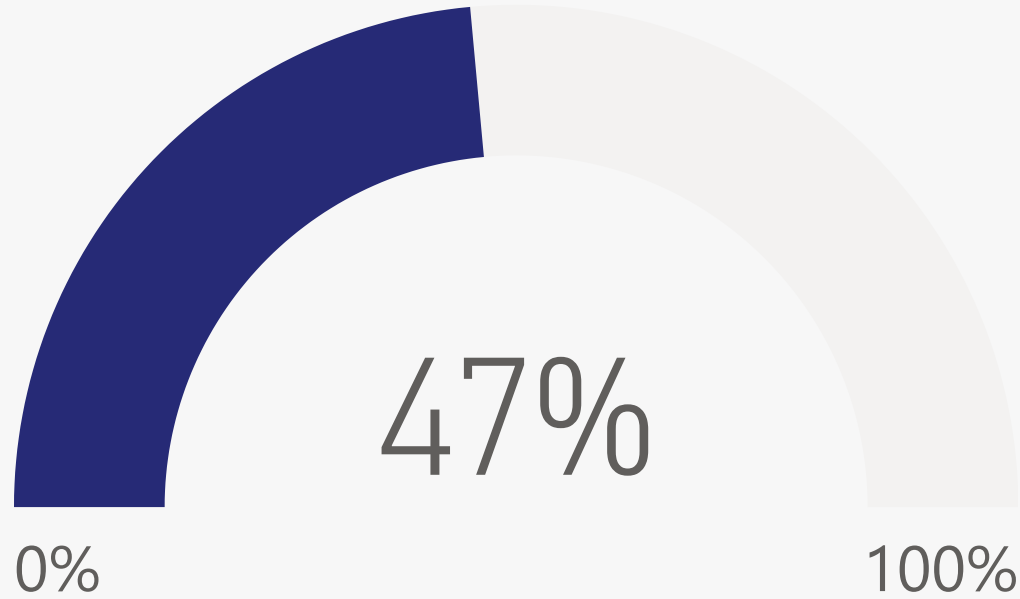
Fund Name

- ☐ Select all
- ☐ Adambury
- ☐ Amandaview
- ☐ Anamouth
- ☐ Andrewport
- ☐ Barbarashire
- ☐ Bennettport
- ☐ Brianland
- ☐ Carolyntown
- ☐ Carterbury
- ☐ Chadburgh
- ☐ Codyland
- ☐ Coryton
- ☐ Coxhaven
- ☐ Danielleburgh
- ☐ Danielview
- ☐ - . . .

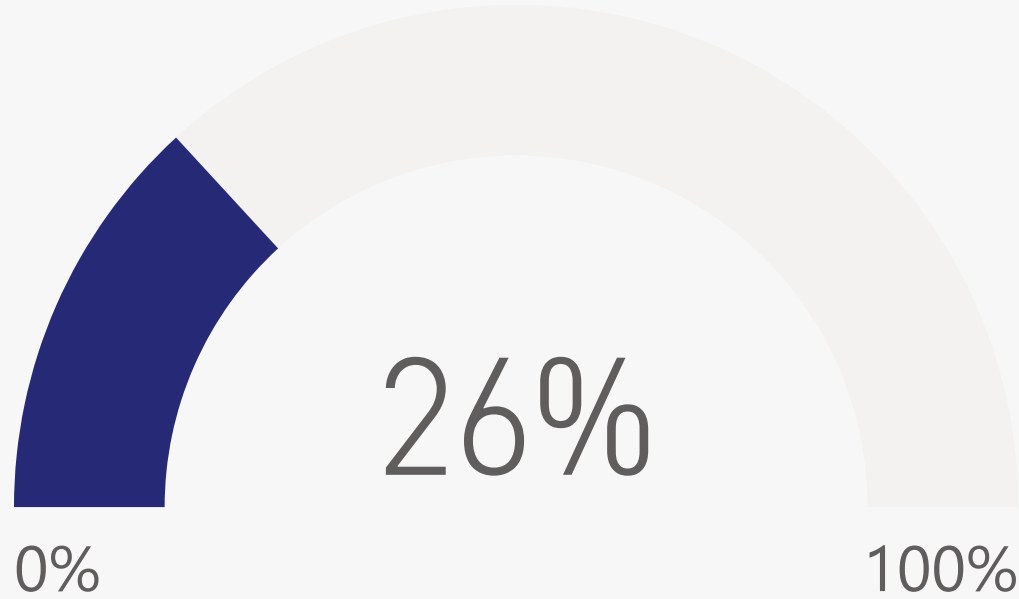
Formalize A CSR Policy



Appoint A CSR Coordinator



Define CSR Objectives



Fund Name	Formalize A CSR Policy	Appoint A CSR Coordinator	Define CSR Objectives
Amandaview	0%	0%	100%
Anamouth	0%	100%	0%
Carterbury	0%	20%	0%
Chadburgh	0%	33%	0%
Coryton	0%	25%	0%
Davidmouth	0%	29%	0%
Dianaton	0%	20%	0%
East Cherylton	0%	50%	50%
East Jamie	0%	0%	0%
East Johnborough	0%	20%	0%

ESG Report  
Environmental

Number Of Companies In The Reporting Scope	Number Of Responding Companies	Percentage Of Companies Covered	% Of Invested Capital Covered
522	342	66%	83%

Fund Name

Select all

Adambury

Amandaview

Anamouth

Andrewport

Barbarashire

Bennettport

Brianland

Carolyn town

Carterbury

Chadburgh

Codyland

Coryton

Coxhaven

Danielleburgh

Danielview

...

Measure Carbon Footprint

30%

0%100%

Formalize A Biodiversity Strategy

8%

0%100%

Formalize A Water Management Policy

11%

0%100%

Fund Name	Measure Carbon Footprint	Formalize A Biodiversity Strategy	Formalize A Water Management Policy
Adambury	20%	20%	20%
Amandaview	100%	0%	0%
Anamouth	0%	100%	100%
Andrewport	24%	0%	0%
Barbarashire	16%	0%	0%
Bennettport	24%	0%	0%
Brianland	33%	0%	0%
Carolyn town	33%	33%	0%
Carterbury	20%	0%	0%
Chadburgh	17%	0%	0%

ESG Report  
Social

Number Of Companies In The Reporting Scope	Number Of Responding Companies	Percentage Of Companies Covered	% Of Invested Capital Covered
522	342	66%	83%

Fund Name

Select all

Adambury

Amandaview

Anamouth

Andrewport

Barbarashire

Bennettport

Brianland

Carolyntown

Carterbury

Chadburgh

Codyland

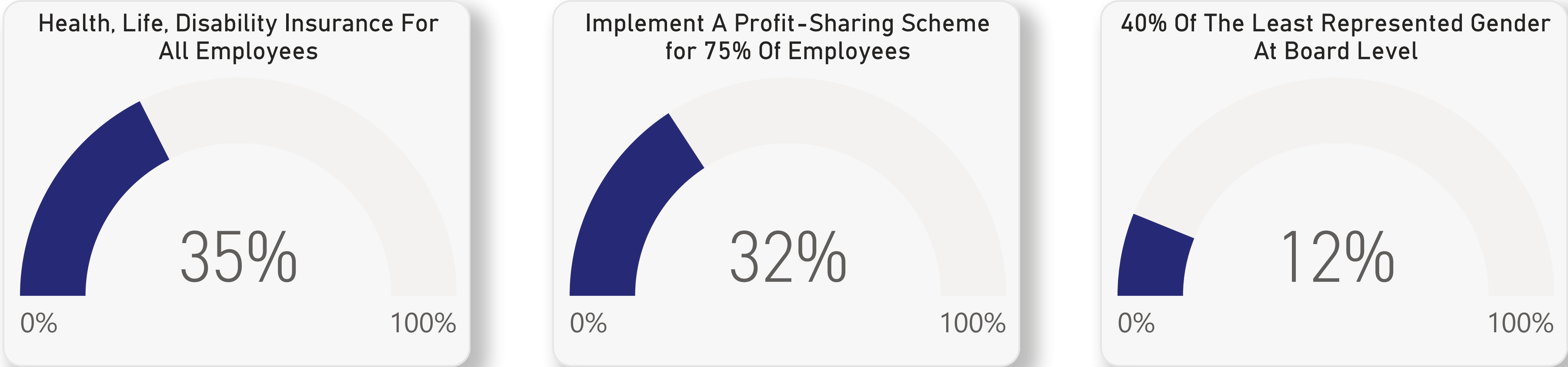
Coryton

Coxhaven

Danielleburgh

Danielview

...



Fund Name	Health, Life, Disability Insurance For All Employees	Implement A Profit-Sharing Scheme for 75% Of Employees	40% Of The Least Represented Gender At Board Level
Adambury	20%	0%	0%
Amandaview	100%	100%	0%
Anamouth	0%	0%	0%
Andrewport	59%	35%	12%
Barbarashire	56%	32%	16%
Bennettport	58%	33%	6%
Brianland	0%	0%	0%
Carolyntown	33%	33%	33%
Carterbury	40%	80%	0%

ESG Report  
Governance

Number Of Companies In  
The Reporting Scope

522

Number Of Responding  
Companies

342

Percentage Of Companies  
Covered

66%

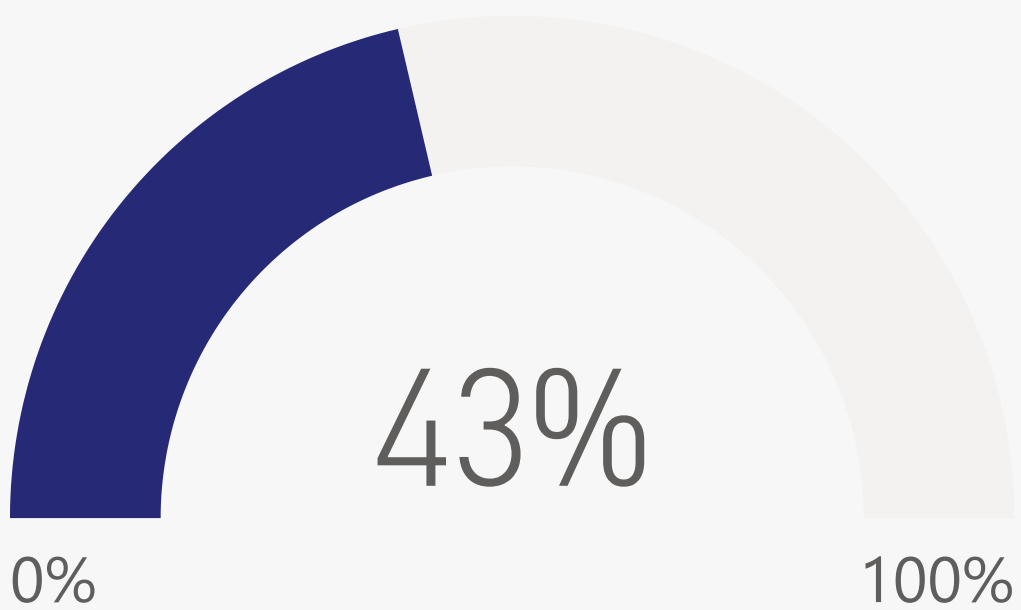
% Of Invested Capital  
Covered

83%

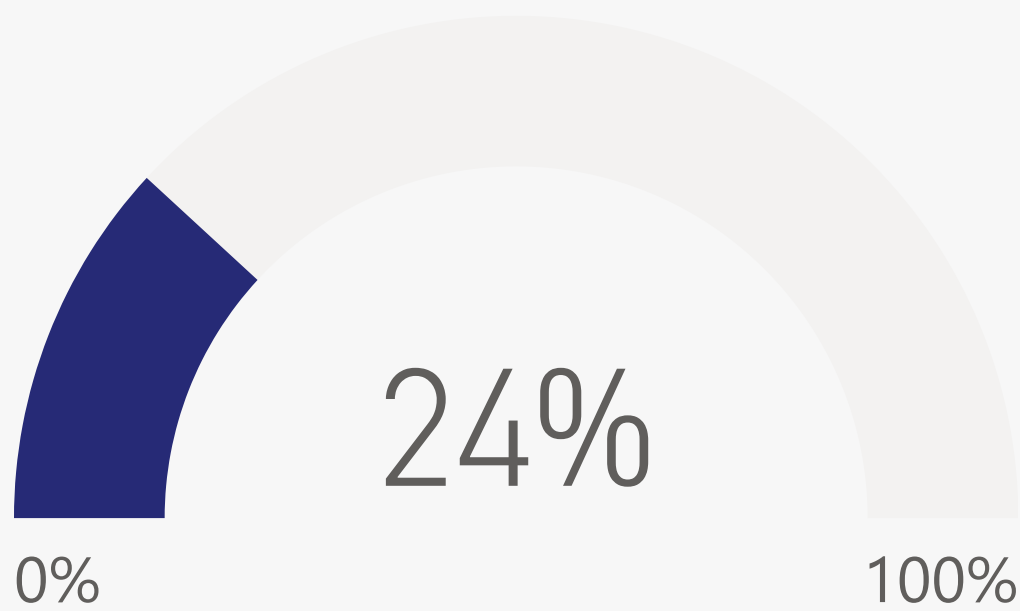
Fund Name

- ☐ Select all
- ☐ Adambury
- ☐ Amandaview
- ☐ Anamouth
- ☐ Andrewport
- ☐ Barbarashire
- ☐ Bennettport
- ☐ Brianland
- ☐ Carolyntown
- ☐ Carterbury
- ☐ Chadburgh
- ☐ Codyland
- ☐ Coryton
- ☐ Coxhaven
- ☐ Danielleburgh
- ☐ Danielview

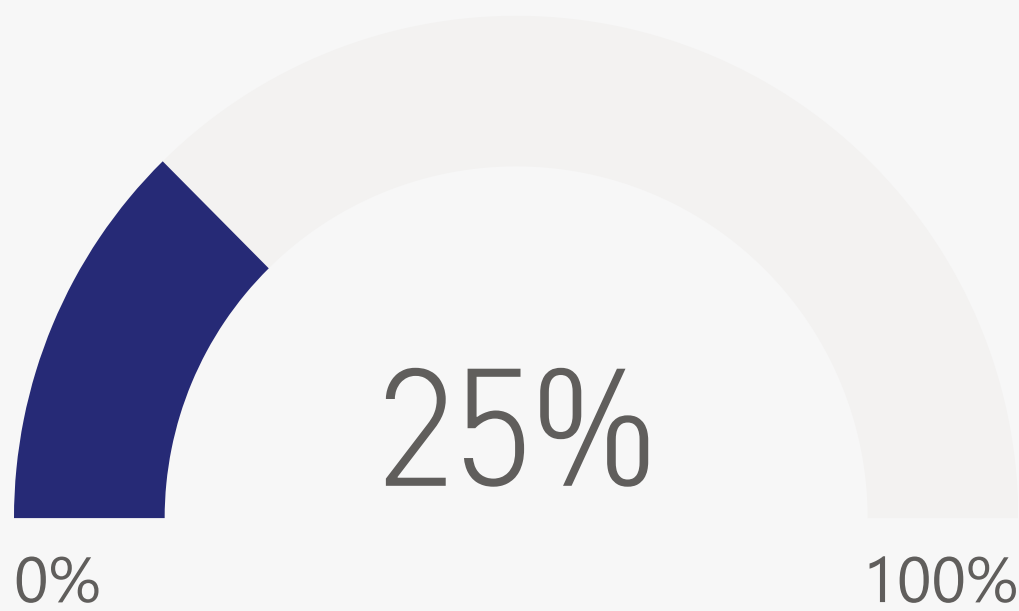
Discuss CSR At Board Level



30% Of Independent Member At Board  
Level



Set Up Audit & Remuneration  
Committees

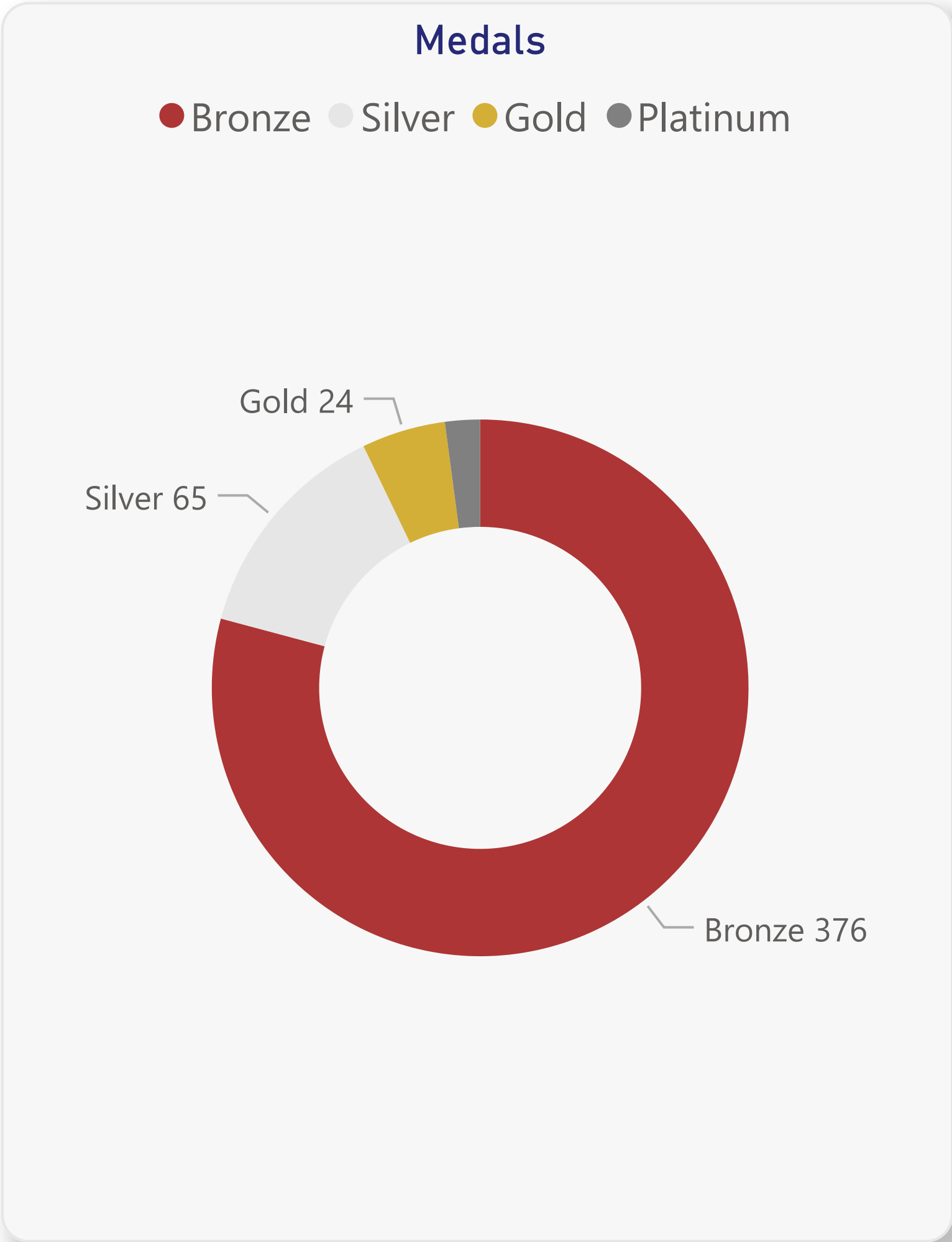


Fund Name	Discuss CSR At Board Level	30% Of Independent Members At Board Level	Set Up Audit & Remuneration Committes
Adambury	80%	0%	40%
Amandaview	100%	0%	0%
Anamouth	100%	0%	100%
Andrewport	18%	18%	24%
Barbarashire	8%	24%	32%
Bennettport	33%	24%	36%
Brianland	67%	33%	67%
Carolyntown	67%	33%	100%
Carterbury	40%	40%	40%
Chadburgh	17%	33%	33%

ESG Report  
Medals

Number Of Companies In The Reporting Scope	Number Of Responding Companies	Percentage Of Companies Covered	% Of Invested Capital Covered
522	342	66%	83%

Fund Name
<input type="checkbox"/> Select all
<input type="checkbox"/> Adambury
<input type="checkbox"/> Amandaview
<input type="checkbox"/> Anamouth
<input type="checkbox"/> Andrewport
<input type="checkbox"/> Barbarashire
<input type="checkbox"/> Bennettport
<input type="checkbox"/> Brianland
<input type="checkbox"/> Carolyntown
<input type="checkbox"/> Carterbury
<input type="checkbox"/> Chadburgh
<input type="checkbox"/> Codyland
<input type="checkbox"/> Coryton
<input type="checkbox"/> Coxhaven
<input type="checkbox"/> Danielleburgh
<input type="checkbox"/> Danielview
<input type="checkbox"/> East Annafurt
<input type="checkbox"/> East Brookemouth
<input type="checkbox"/> East Chad
<input type="checkbox"/> East Chardton



Fund Name	Bronze Level	Silver Level	Gold Level	Platinum Level
Adambury	3	2	0	0
Amandaview	0	1	0	0
Anamouth	0	1	0	0
Andrewport	21	1	0	0
Barbarashire	28	1	0	0
Bennettport	36	2	0	1
Brianland	2	1	0	0
Carolyntown	0	2	1	0
Carterbury	6	1	0	0
Chadburgh	9	0	0	0
Codyland	0	0	0	1
Coryton	8	0	0	0
Coxhaven	14	2	1	0
Danielleburgh	35	1	0	1
Danielview	0	1	0	0
Davidmouth	6	1	0	0
Davidton	21	1	0	0
Dianaton	5	1	0	0
East Annafurt	2	4	2	0
East Brookemouth	1	1	0	0
East Chad	0	1	0	0
East Chardton	2	0	0	0



ESG Report  
PAI

Number Of Companies In The Reporting Scope	Number Of Responding Companies	Percentage Of Companies Covered	% Of Invested Capital Covered
3	3	100%	100%

Fund Name

Adambury

Amandaview

Anamouth

Andrewport

Barbarashire

Bennettport

Brianland

Carolyntown

Carterbury

Chadburgh

Codyland

Coryton

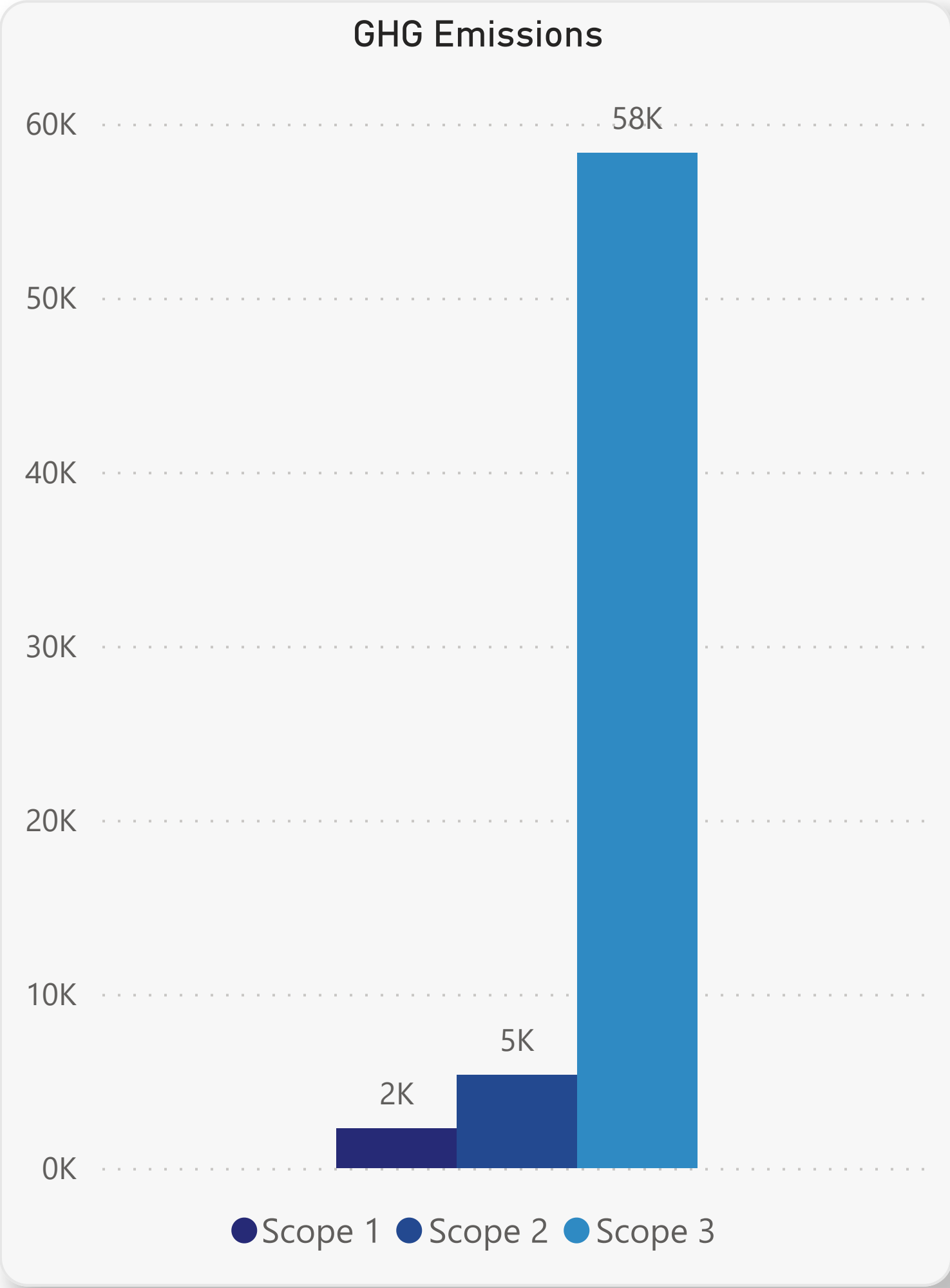
Coxhaven

Danielleburgh

Danielview

Davidmouth

...



Total GHG emissions

6.06K

Exposure To Companies Active In  
The Fossil Fuel Sector

0%

Carbon Footprint

21.33

Share Of Non-Renewable Energy  
Consumption & Production

47.8%

GHG Intensity Of Investee  
Companies

125.66

Energy Consumption Intensity  
Per High Impact Climate Sector

10.53