

# Credit Card Transaction Report

Revenue

57M

Total Interest

7.98M

Amount

46M

Count

667K

card_category	Sum of Revenue	Sum of total_trans_amt	Sum of interest_earned
Blue	47,188,611.62	37840749	6,614,172.62
Gold	2,533,682.16	2091362	384,755.16
Platinum	1,135,608.05	953314	161,629.05
Silver	5,659,108.98	4647596	821,922.98
Total	56,517,010.81	45533021	7,982,479.81

Q4

Q2

Q3

Q1

Week Start Date

All

F

M

Low

Med

High

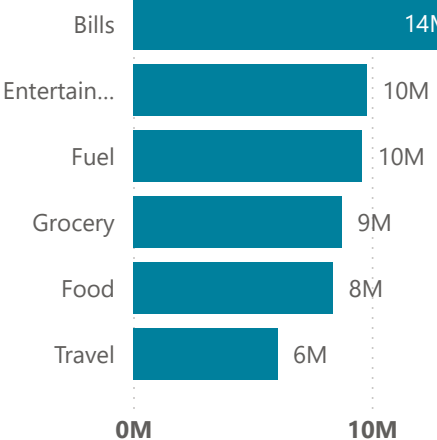
Gold

Silver

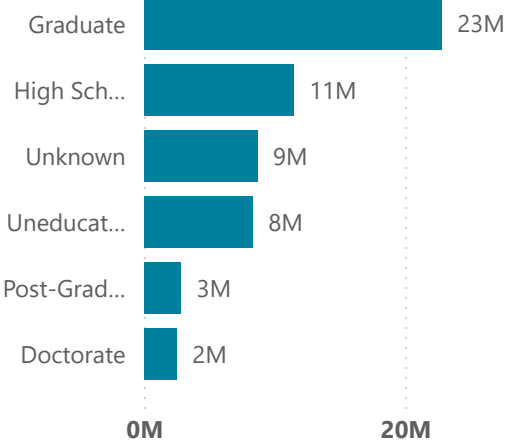
Blue

Platinum

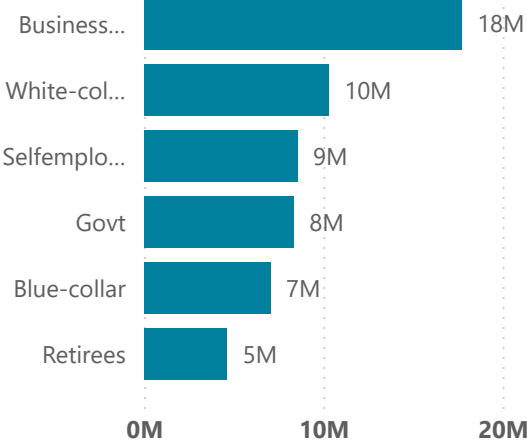
## Revenue by Exp Type



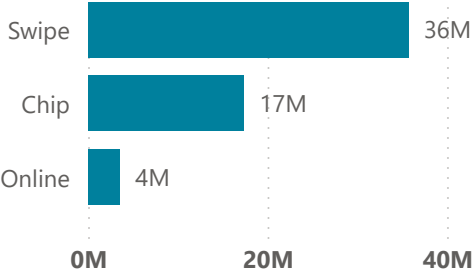
## Revenue by Education Level



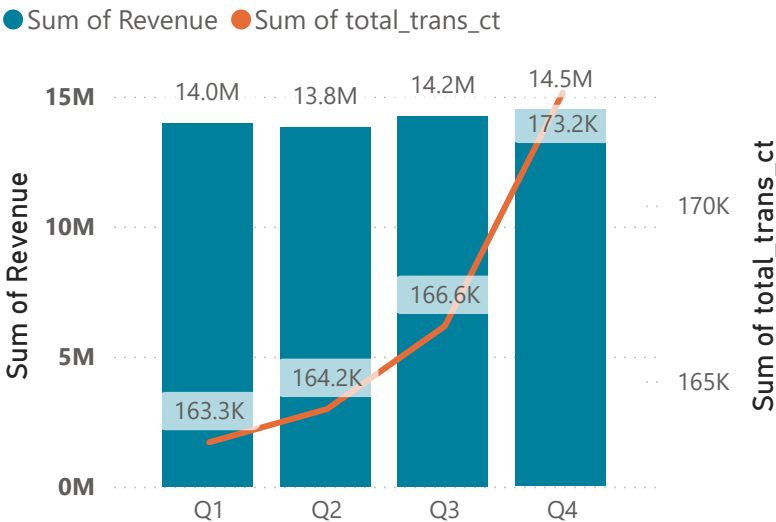
## Revenue by Customer Job



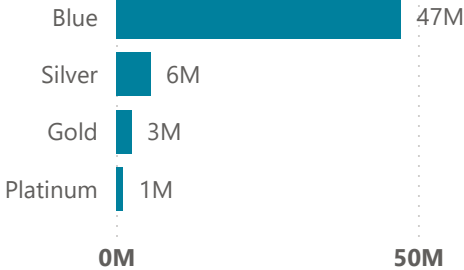
## Revenue by Use Card



## QTR Revenue and total Trans Count



## Revenue by Card Category



# Credit Card Customer Report

Revenue

57M

Total Interest

7.98M

Income

588M

CSS

3.19

Q4

Q2

Q3

Q1

Week Start Date

All

M

31M

F

26M

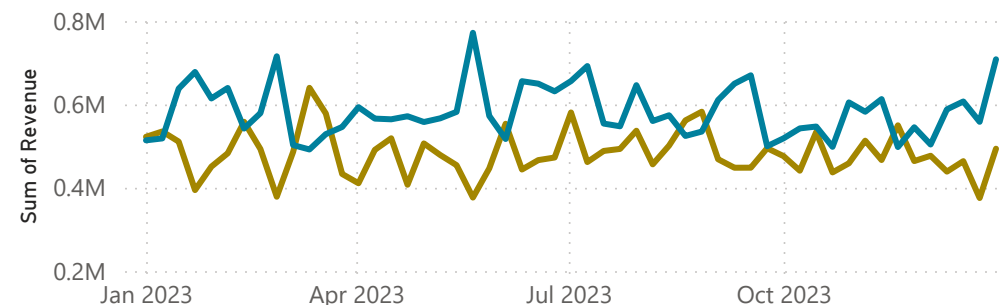
Swipe

Online

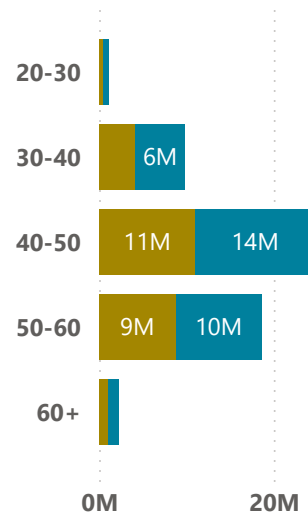
Chip

## Revenue by Week

gender ● F ● M

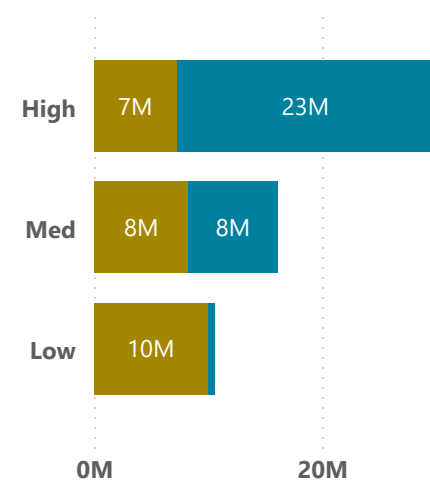


## Revenue by Age Group

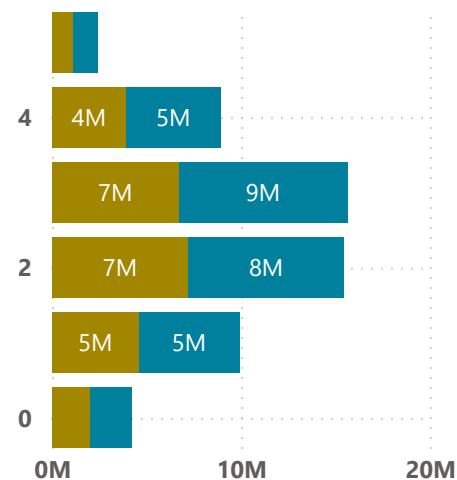


customer_job	Sum of Revenue	Sum of income	Sum of interest_earned
Blue-collar	7,040,606.42	73516911	967,751.42
Businessman	17,697,472.01	190350431	2,584,604.01
Govt	8,335,533.84	90834727	1,182,230.84
Retirees	4,617,448.22	49619308	641,692.22
Selfemployeed	8,542,826.40	77659931	1,141,510.40
White-collar	10,283,123.92	105618475	1,464,690.92
Total	56,517,010.81	587599783	7,982,479.81

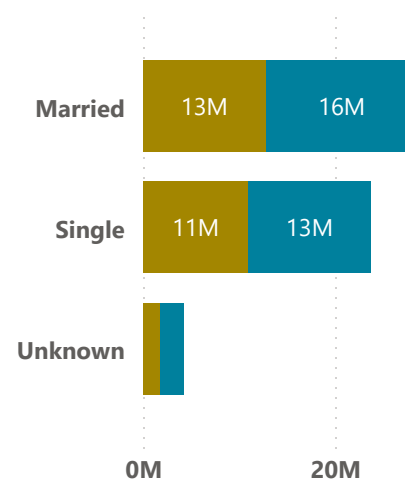
## Revenue by Income



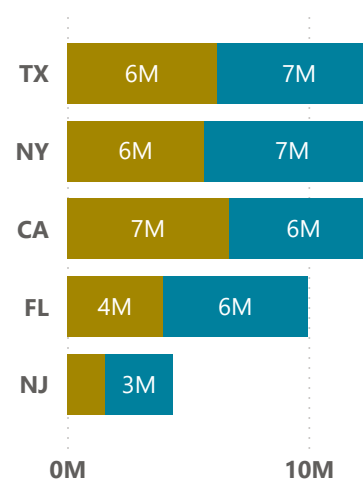
## Revenue by Dependent



## Revenue by Marital Status



## Top 5 States



## Revenue by Education Level

