



Credit Card Transaction Report

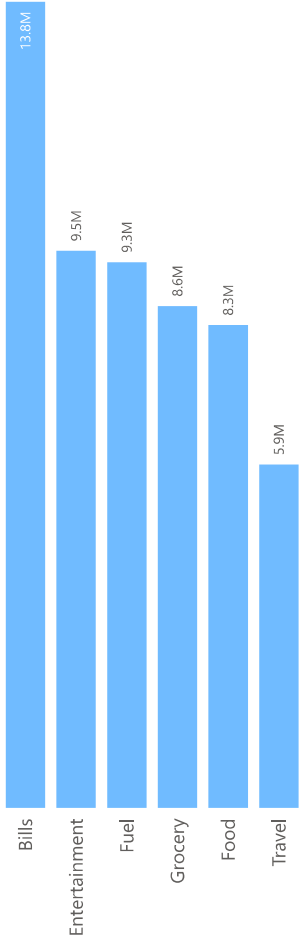
Sum of Revenue
55M

Sum of total_trans_ct
656K

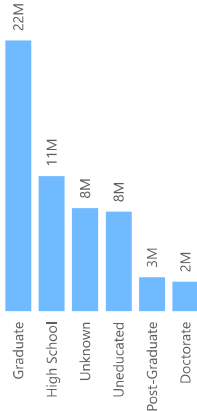
Sum of interest_earned
7.84M

Sum of total_trans_amt
45M

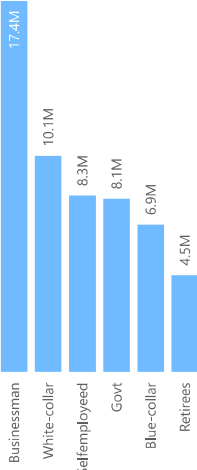
Sum of Revenue by Exp_type



Revenue by Education



Revenue by Customer Job



week_start_date

All

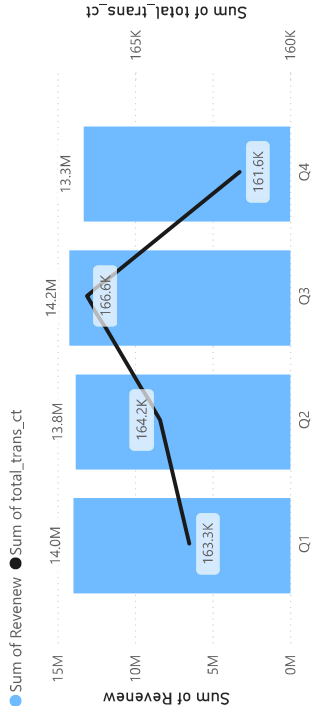
Q4

Q3

Q2

Q1

QTR Revenue and Total Transaction Count



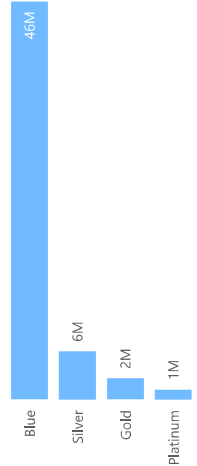
F

M

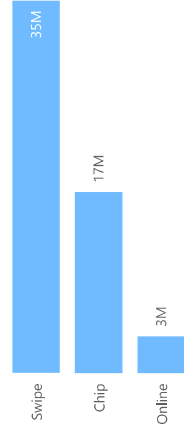
card_category Sum of Revenue Sum of total_trans_amt Sum of interest_earned

Blue	46139398	36957875	6,495,887.74
Gold	2454072	2024078	373,784.16
Platinum	1135608	953314	161,629.05
Silver	5586332	4586746	812,081.28
Total	55315410	44522013	7,843,382.23

Revenue by Cards



Revenue by Card Use Chip



Credit Card Customer Report

Quick measure

week_start_date

All



CSS

Sum of Revenue55M

Sum of total_trans_amt656K

Sum of income576M

10K

card_category	Sum of Revenue	Sum of total_trans_amt	Sum of interest_earned
Blue	46139398	36957875	6,495,887.74
Gold	2454072	2024078	373,784.16
Platinum	1135608	953314	161,629.05
Silver	5586332	4586746	812,081.28
Total	55315410	44522013	7,843,382.23

