

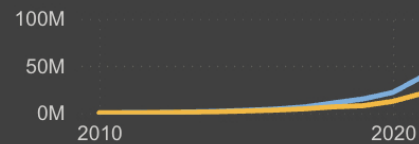
Electric Vehicle Market Trends & Insights (2010–2024)

Total Global EV Sales (2024)

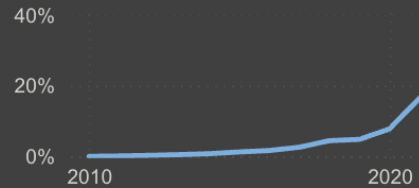
19.29M

BEV vs. PHEV Sales by Year
(2010–2024)

powertrain — BEV — PHEV

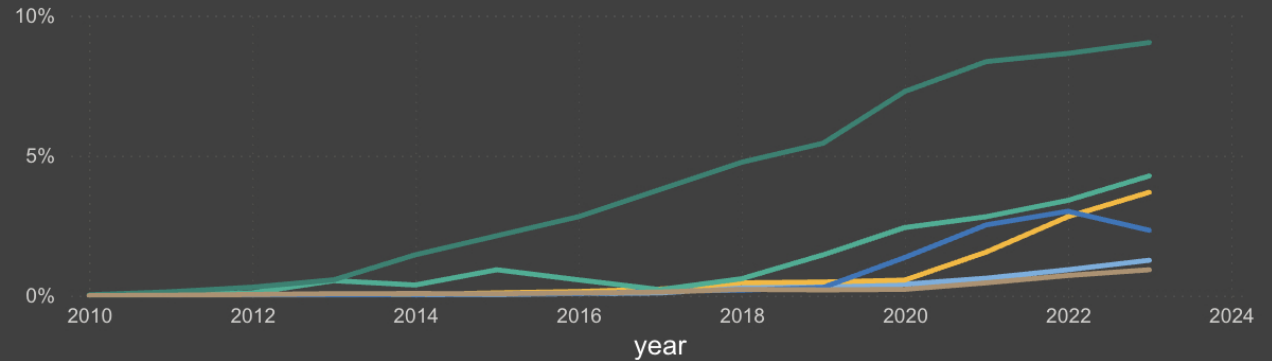


Global EV Market Share by Year
(2010–2024)



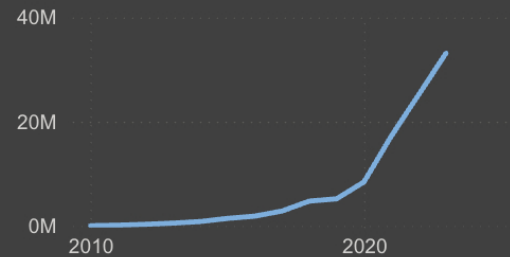
EV Market Share by Year – Country Comparison (2010–2024)

region ● Canada ● China ● Germany ● Netherlands ● Norway ● USA



Global Electric Vehicle Sales by
Year (2010–2024)

parameter ● EV sales



Top Countries by Total EV Sales
(2010–2024)

parameter ● EV sales

