

Filter By City

All

Filter By Room Type

All

May 22	Jun 22	Jul 22	W 19	W 20	W 21	W 22	W 23	W 24	W 25	W 26	W 27	W 28	W 29	W 30	W 31
--------	--------	--------	------	------	------	------	------	------	------	------	------	------	------	------	------

Revenue

1.69bn

RevPAR

7.34K

DSRN

2.53K

Occupancy%

57.79%

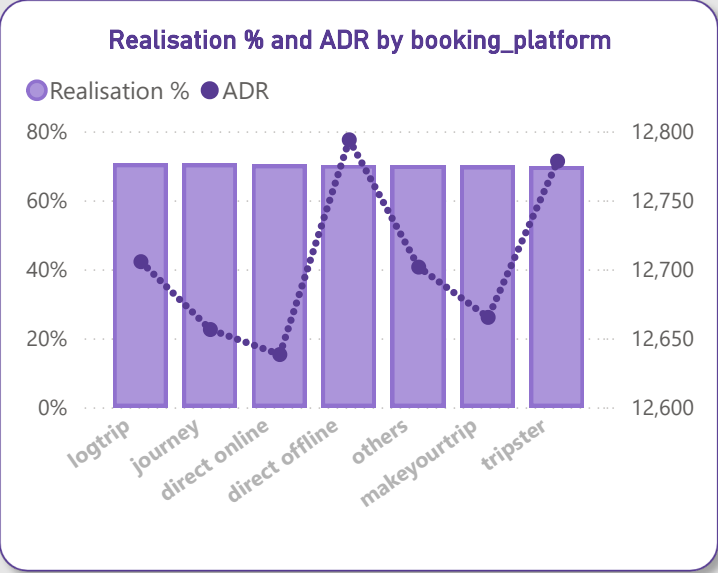
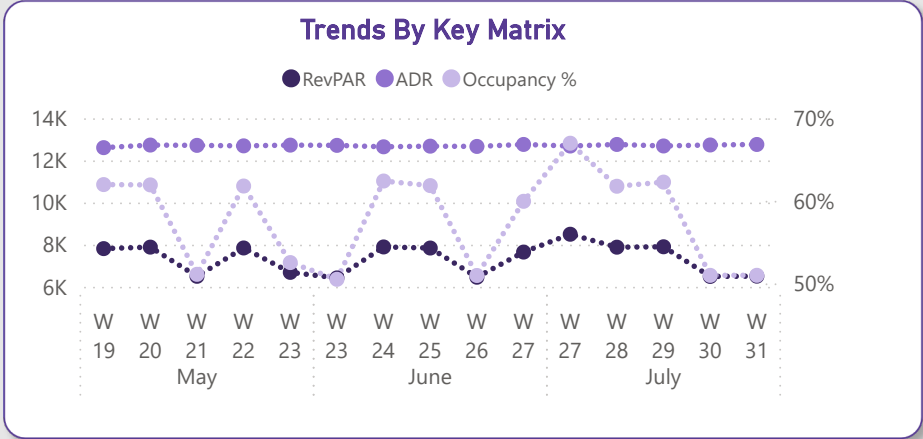
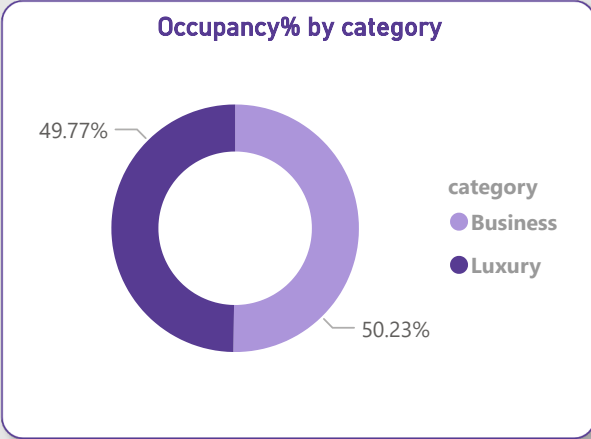
ADR

12.70K

Realisation

70.14%

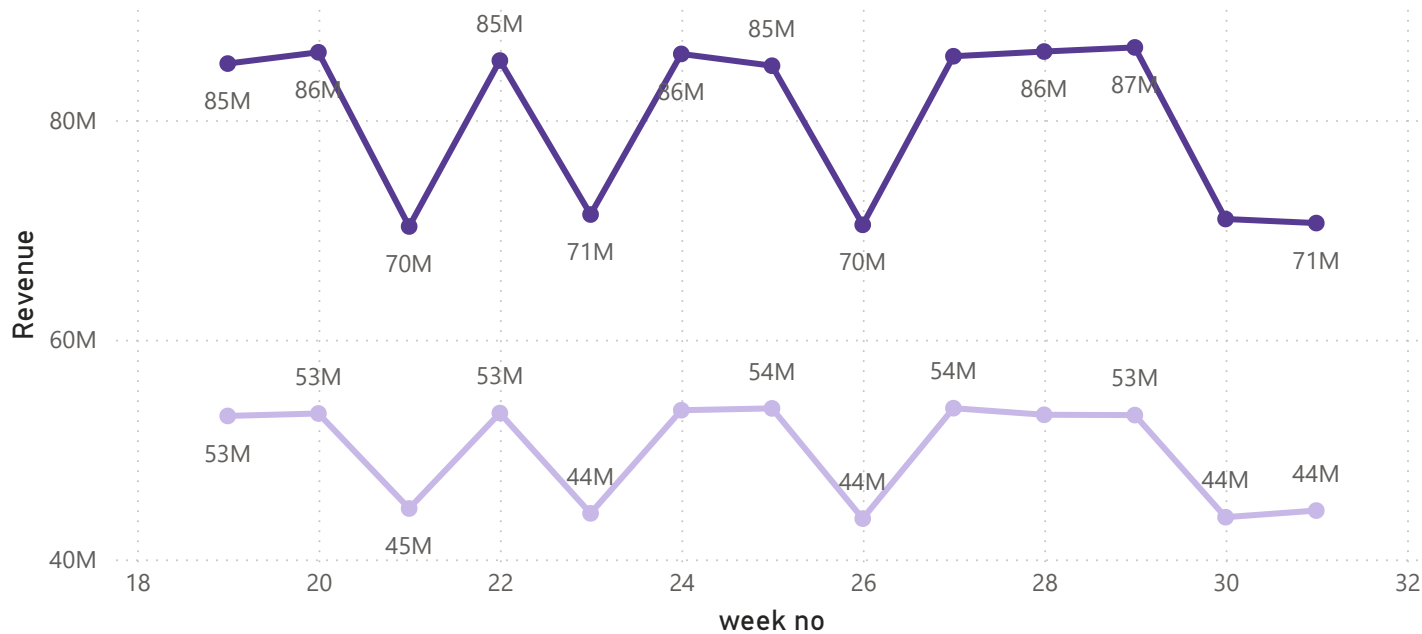
day_type	RevPAR	Occupancy %	ADR	Realisation %
Weekday	7,083	56%	12,682	70%
Weekend	7,972	63%	12,725	71%
Total	7,337	58%	12,696	70%



property_id	property_name	city	Revenue	RevPAR	Occupancy %	ADR	DSRN	DBRN	DURN	Realisation %	Cancel %
19563	Atliq Palace	Bangalore	68M	6,768	53.4%	12,670	110	59	41	69.5%	
19562	Atliq Bay	Bangalore	81M	9,312	65.7%	14,183	96	63	44	70.5%	
19561	Atliq Blu	Bangalore	72M	6,774	53.2%	12,722	117	62	43	69.8%	
19560	Atliq City	Bangalore	81M	8,965	65.5%	13,680	99	65	45	69.0%	
19559	Atliq Exotica	Bangalore	59M	6,851	53.7%	12,751	95	51	36	70.8%	
19558	Atliq Grands	Bangalore	54M	5,527	44.3%	12,468	107	47	33	70.1%	
18563	Atliq Palace	Hyderabad	44M	5,014	52.9%	9,480	97	51	36	69.6%	
18562	Atliq Bay	Hyderabad	68M	6,216	65.8%	9,446	121	80	56	70.2%	
18561	Atliq Blu	Hyderabad	55M	5,679	65.5%	8,676	107	70	49	70.4%	
18560	Atliq City	Hyderabad	60M	6,068	66.1%	9,185	109	72	51	70.9%	
18559	Atliq Exotica	Hyderabad	47M	4,061	44.6%	9,111	128	57	40	70.6%	
18558	Atliq Grands	Hyderabad	46M	5,514	53.4%	10,331	91	49	34	69.7%	
17564	Atliq Seasons	Mumbai	65M	7,397	44.6%	16,597	97	43	31	70.6%	
17563	Atliq Palace	Mumbai	100M	10,592	66.1%	16,016	104	69	49	70.7%	
17562	Atliq Bay	Mumbai	51M	6,803	44.9%	15,167	83	37	26	69.6%	
17561	Atliq Blu	Mumbai	73M	9,447	66.2%	14,271	85	56	39	70.1%	
Total			1688M	7,337	57.8%	12,696	2,528	1,461	1,025	70.1%	

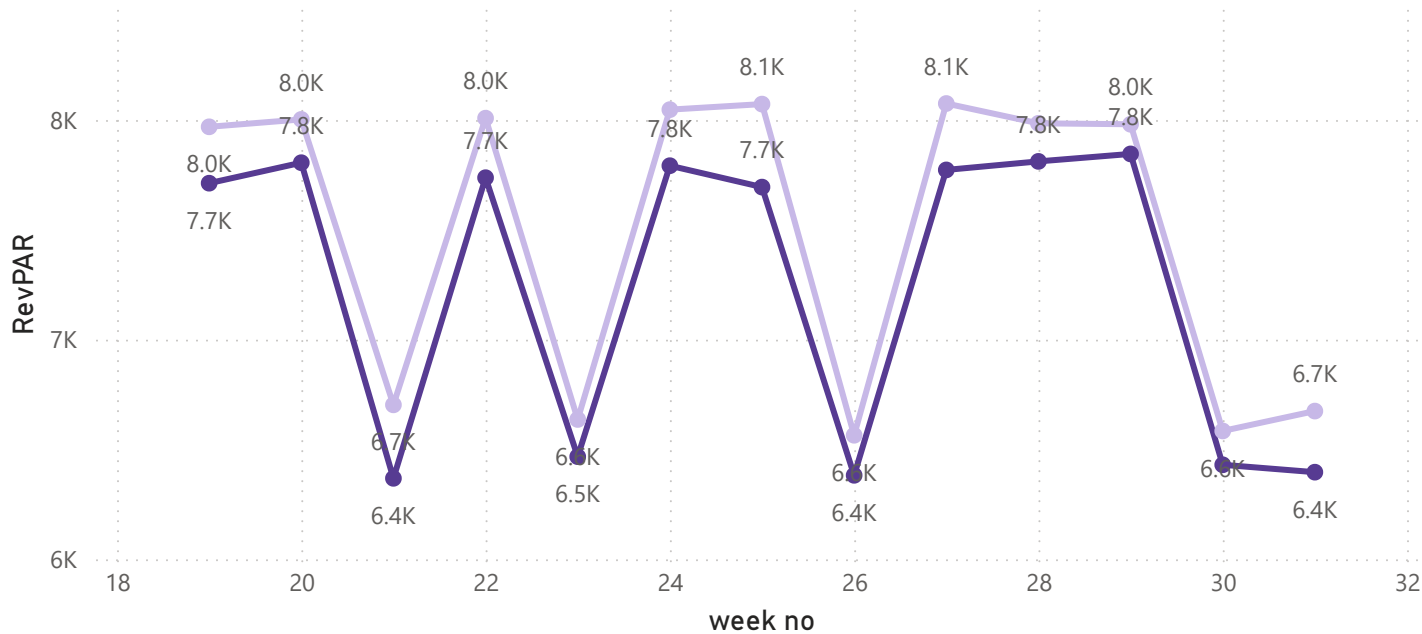
## Revenue by Week No

category ● Business ● Luxury



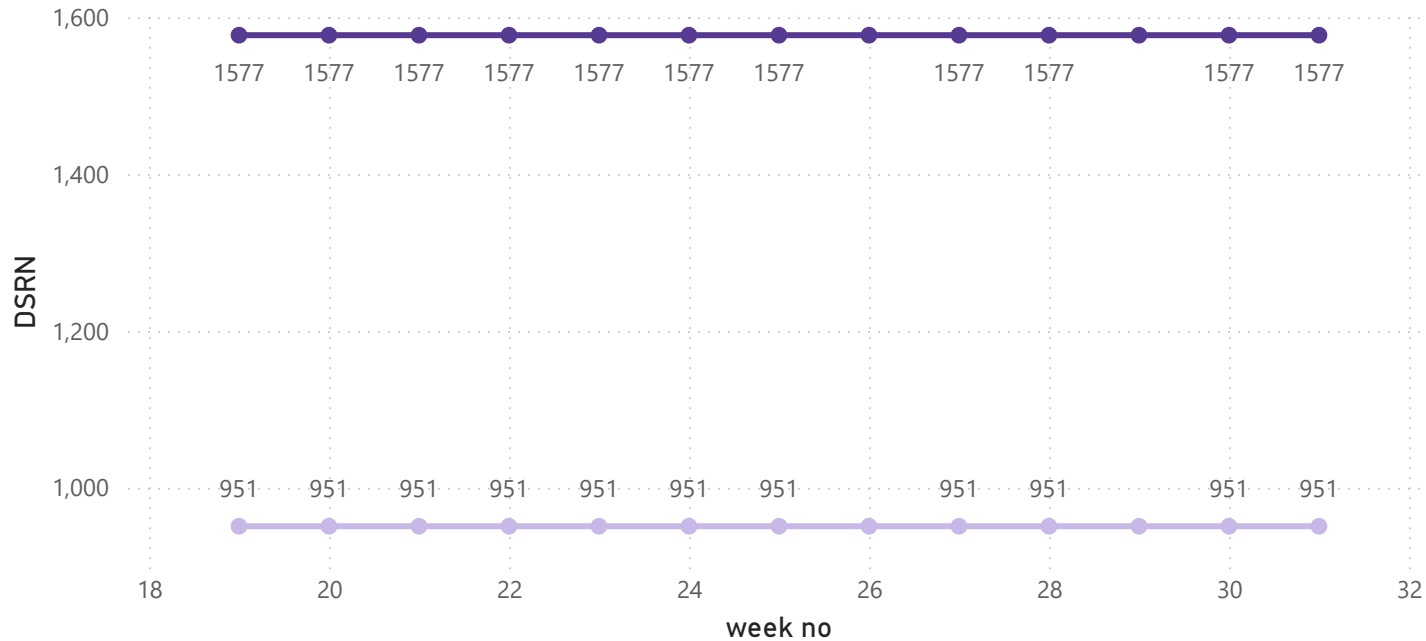
## RevPAR by Week No

category ● Business ● Luxury



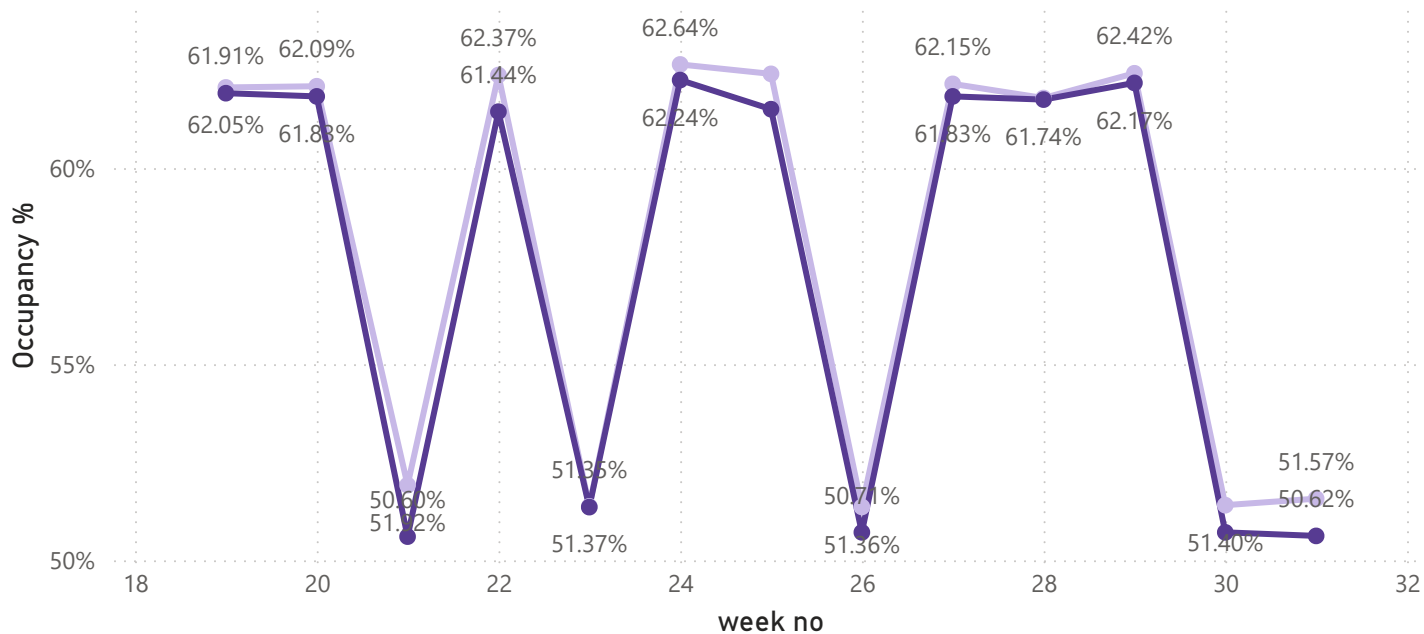
## DSRN by Week No

category ● Business ● Luxury



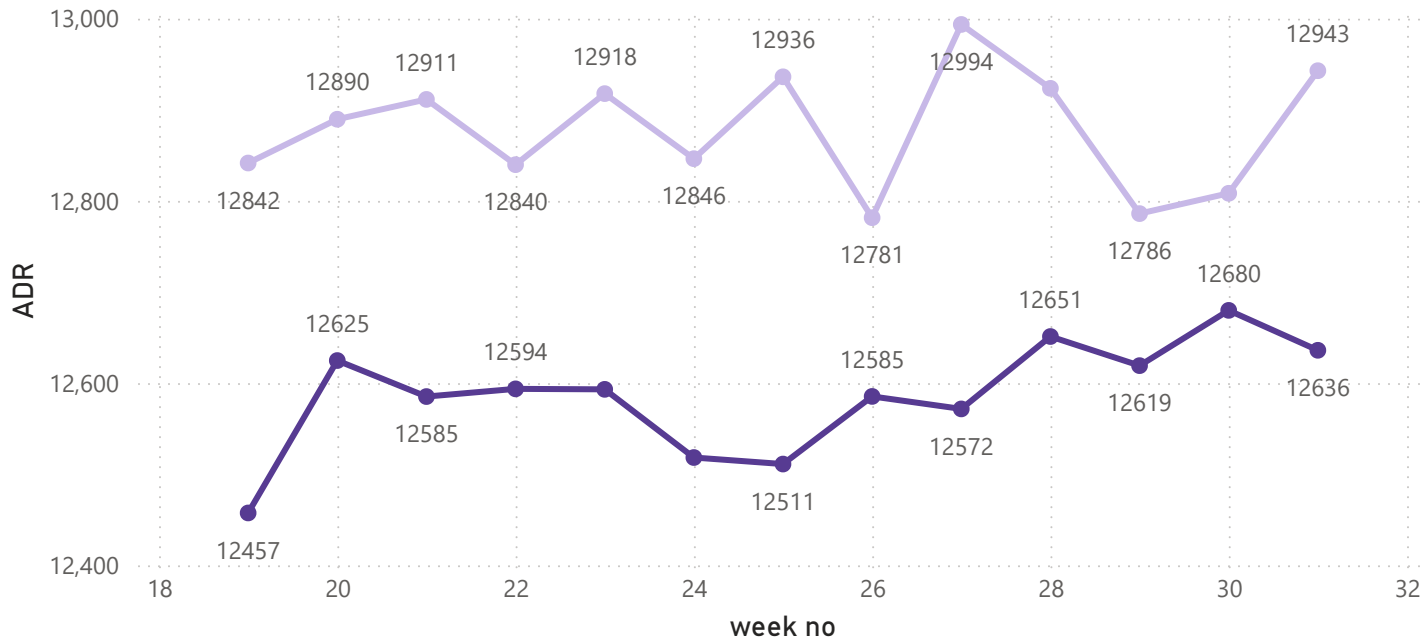
## Occupancy% by Week No

category ● Business ● Luxury



## ADR by Week No

category ● Business ● Luxury



## Realisation% by Week No

category ● Business ● Luxury

