

Crypto Dashboard



Bitcoin



AirSwap



Enjin Coin



Doge Coin



Solana



Cardana



Storj



Tether

.....

Bitcoin Dashboard

3.58E+15

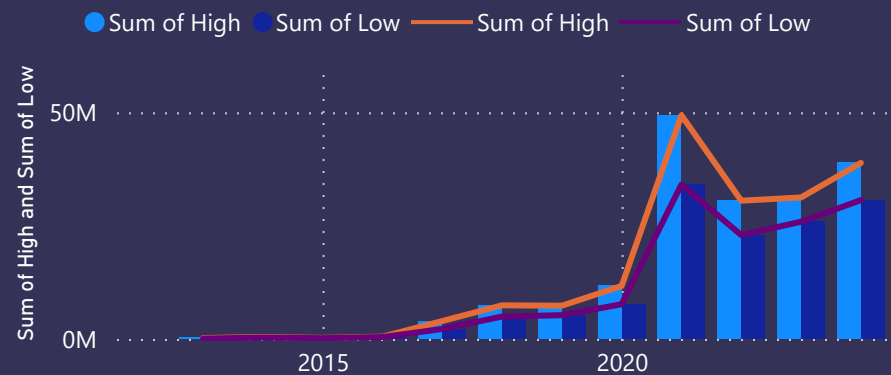
Volume

2.93E+15

Market Cap



Sum of High, Sum of Low, Sum of High and Sum of Low by Year



3.95K

Min of Low

6,111.80K

Max of High

155,351....

Sum of Open

419.14K

Median of Low

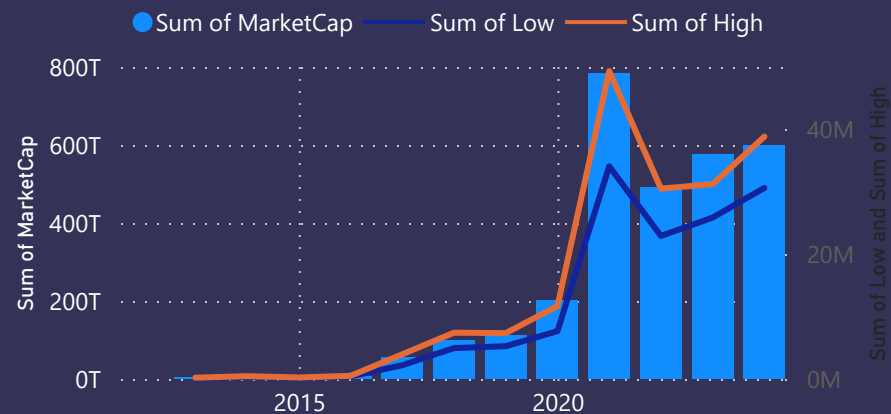
638.13K

Median of High

159,892....

Sum of Close

Sum of MarketCap, Sum of Low and Sum of High by Year



2013

2016

2019

2022

2014

2017

2020

2023

2015

2018

2021

2024

Qtr 1

Qtr 3

Qtr 2

Qtr 4



AirSwap

374,405,442.95K

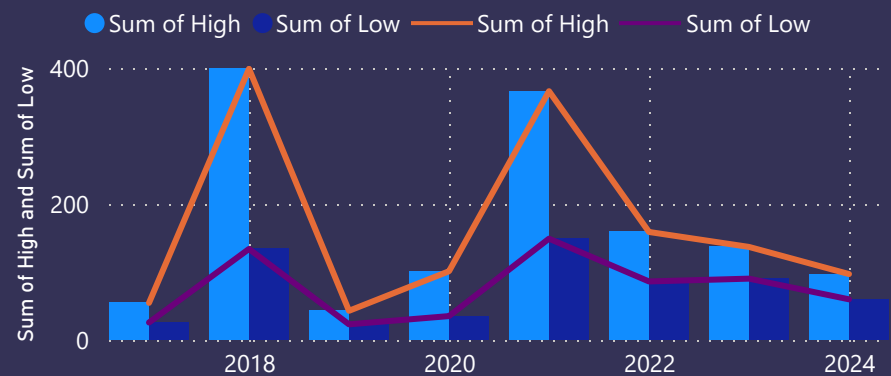
Volume

135,931,037,29...

MarketCap



Sum of High, Sum of Low, Sum of High and Sum of Low by Year



0.15

Min of Low

132.18

Max of High

0.89K

Sum of Open

6.77

Median of Low

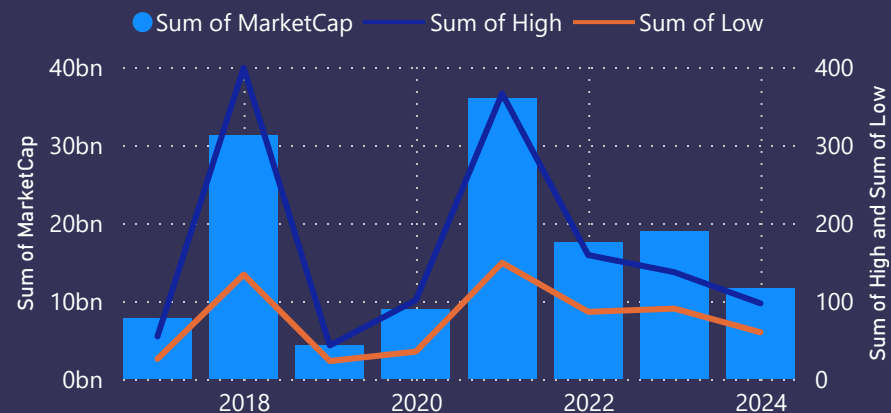
11.34

Median of High

0.88K

Sum of Close

Sum of MarketCap, Sum of High and Sum of Low by Year



2017

2020

2023

2018

2021

2024

2019

2022

Qtr 1

Qtr 3

Qtr 2

Qtr 4



EnjinCoin Dashboard

13,799,108.37M

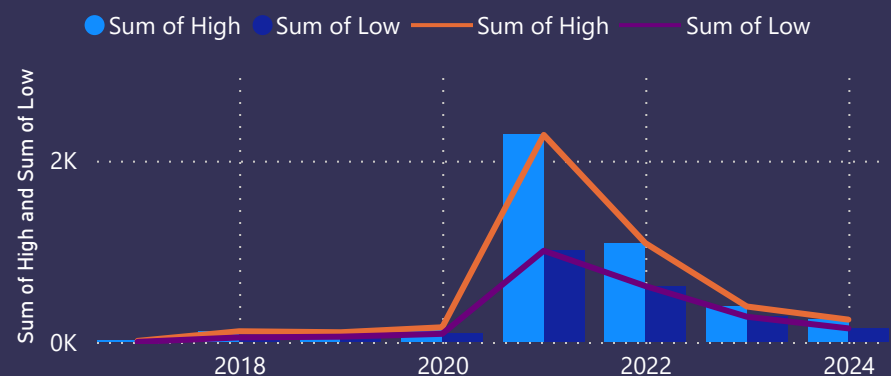
Volume

2,881,203.58M

Market Cap



Sum of High, Sum of Low, Sum of High and Sum of Low by Year



0.15

Min of Low

361.20

Max of High

3.24K

Sum of Open

15.96

Median of Low

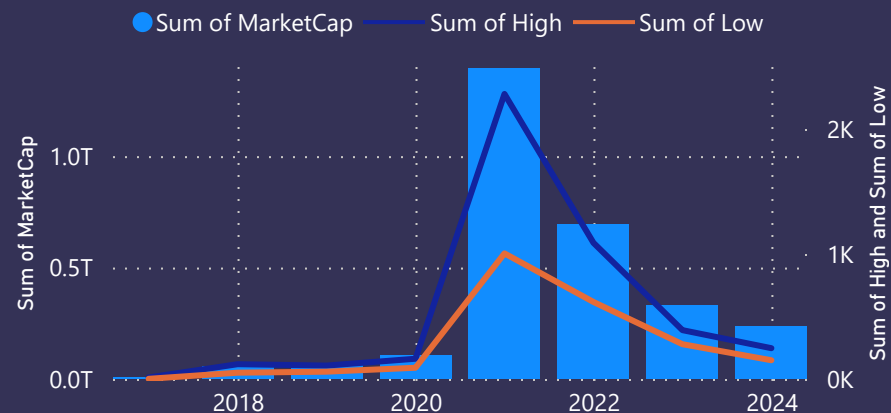
25.61

Median of High

3.24K

Sum of Close

Sum of MarketCap, Sum of High and Sum of Low by Year



2017

2020

2023

2018

2021

2024

2019

2022

Qtr 1

Qtr 3

Qtr 2

Qtr 4



Doge Dashboard

207,628,578,37...

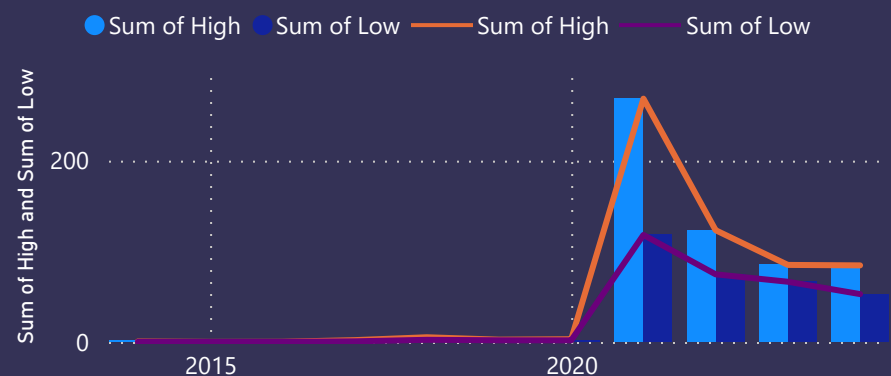
Volume

57,232,244,242,...

Market Cap



Sum of High, Sum of Low, Sum of High and Sum of Low by Year



0.00

Min of Low

54.06

Max of High

0.42K

Sum of Open

0.15

Median of Low

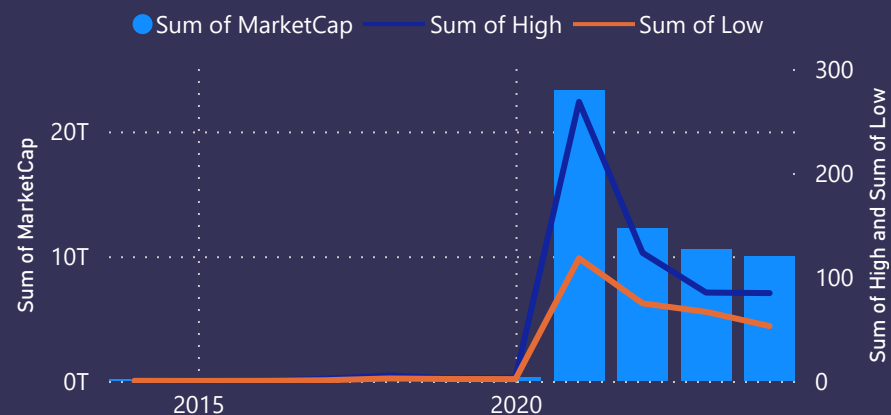
0.25

Median of High

0.43K

Sum of Close

Sum of MarketCap, Sum of High and Sum of Low by Year



2014

2017

2020

2023

2015

2018

2021

2024

2016

2019

2022

Qtr 1

Qtr 3

Qtr 2

Qtr 4



Solana Dashboard

162,091,669,98...

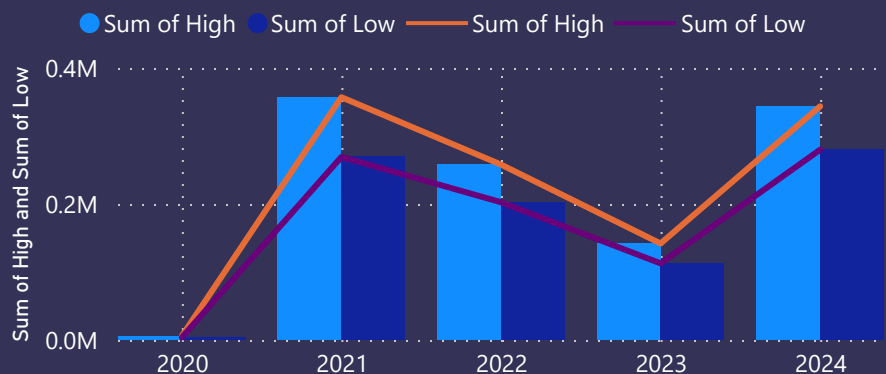
Volume

359,011,749,17...

Market Cap



Sum of High, Sum of Low, Sum of High and Sum of Low by Year



2.62

Min of Low

19,294.31

Max of High

986.04K

Sum of Open

2,035.77

Median of Low

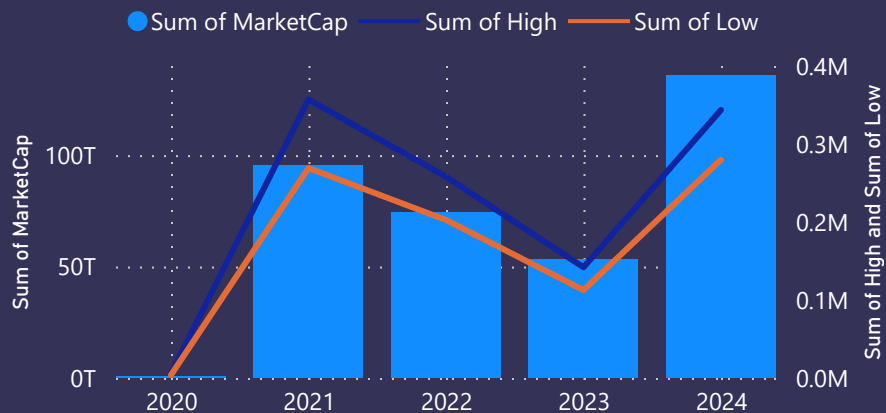
2,742.24

Median of High

996.42K

Sum of Close

Sum of MarketCap, Sum of High and Sum of Low by Year



2020

2023

2021

2024

2022

Qtr 1

Qtr 3

Qtr 2

Qtr 4



Cardano Dashboard

174,790,698,74...

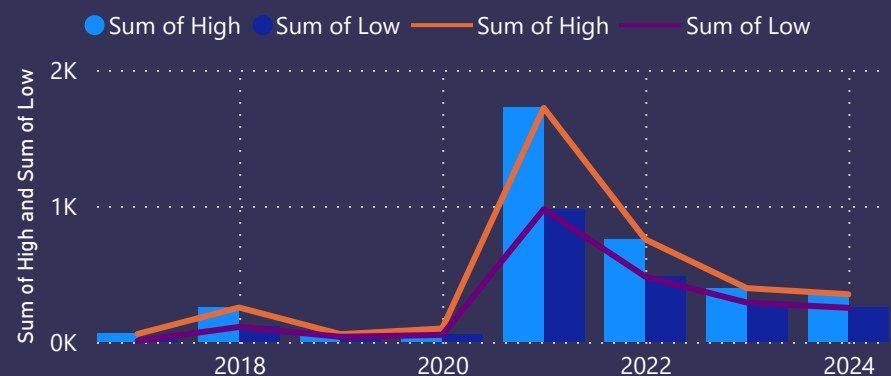
Volume

93,217,975,573,...

Market Cap



Sum of High, Sum of Low, Sum of High and Sum of Low by Year



0.08

Min of Low

226.20

Max of High

2.87K

Sum of Open

19.89

Median of Low

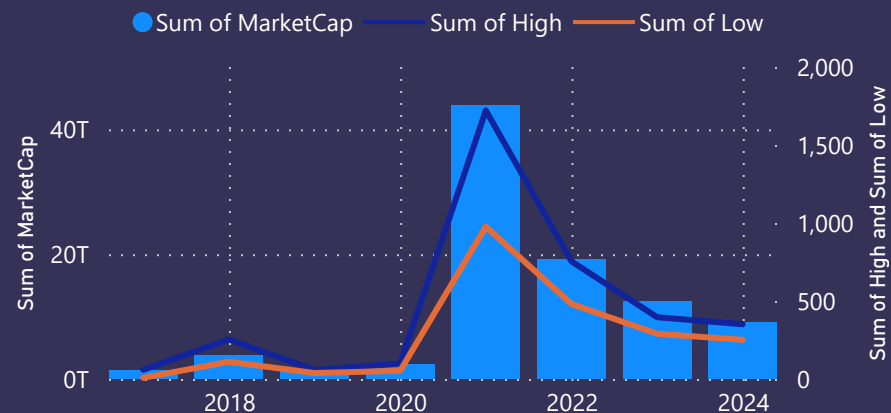
30.74

Median of High

2.90K

Sum of Close

Sum of MarketCap, Sum of High and Sum of Low by Year



2017

2020

2023

2018

2021

2024

2019

2022

Qtr 1

Qtr 3

Qtr 2

Qtr 4



Storj Dashboard

7,550,033,197.3...

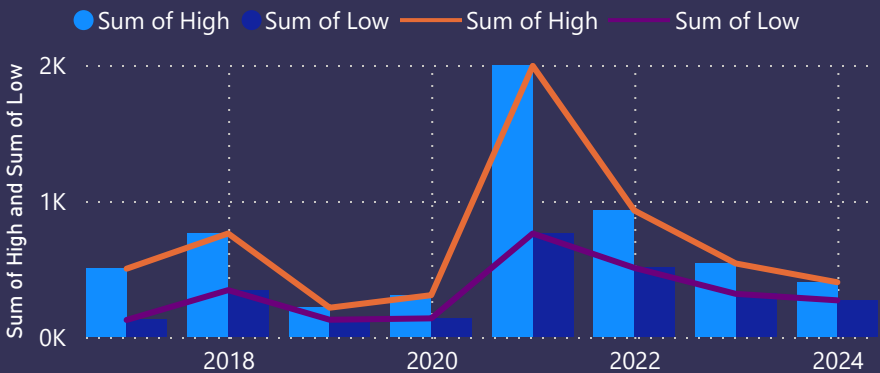
Volume

1,106,342,734,8...

Market Cap



Sum of High, Sum of Low, Sum of High and Sum of Low by Year



0.45

Min of Low

283.12

Max of High

3.87K

Sum of Open

23.73

Median of Low

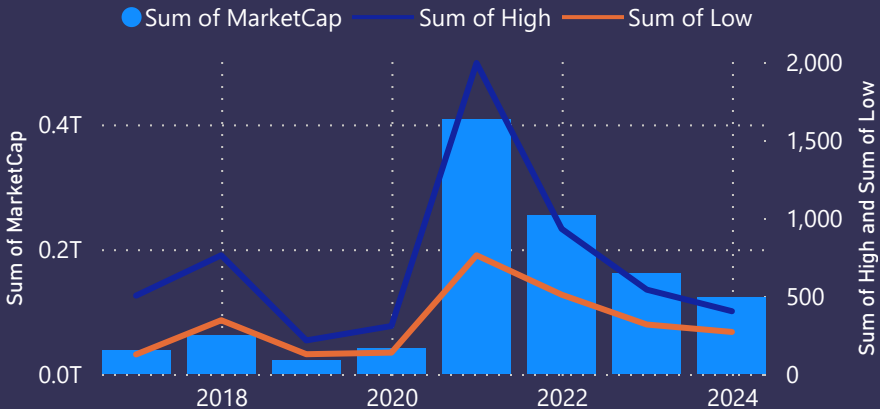
45.05

Median of High

3.87K

Sum of Close

Sum of MarketCap, Sum of High and Sum of Low by Year



2017

2020

2023

2018

2021

2024

2019

2022

Qtr 1

Qtr 3

Qtr 2

Qtr 4



Tether Dashboard

6.74E+15

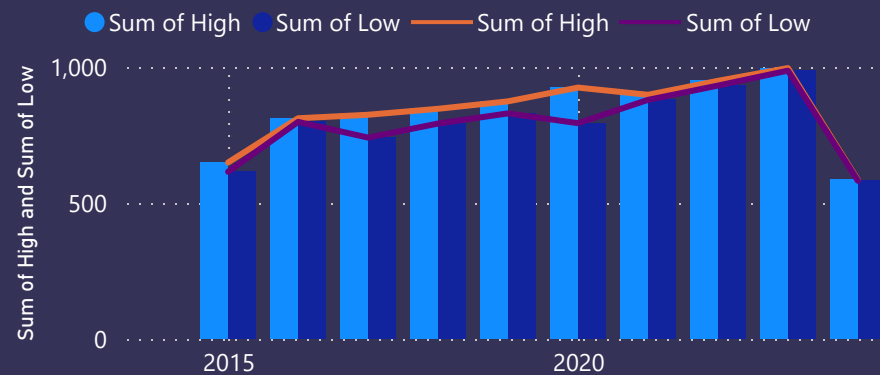
Volume

267,678,380,60...

Market Cap



Sum of High, Sum of Low, Sum of High and Sum of Low by Year



0.68

Min of Low

87.09

Max of High

8.14K

Sum of Open

69.79

Median of Low

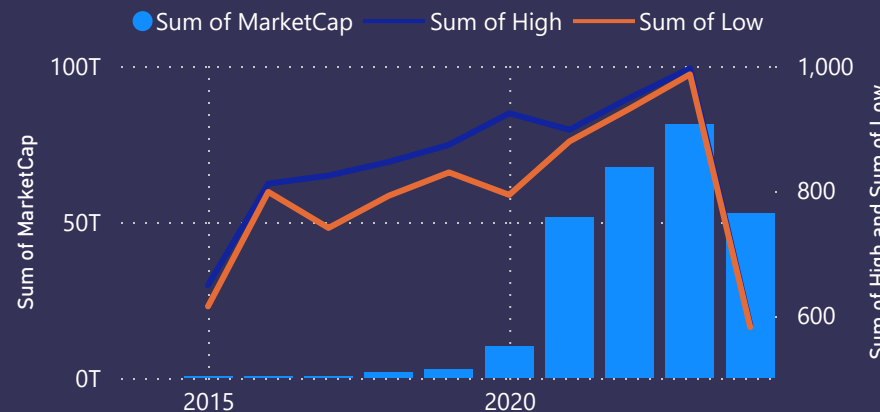
73.99

Median of High

8.19K

Sum of Close

Sum of MarketCap, Sum of High and Sum of Low by Year



2015

2018

2021

2024

2016

2019

2022

2017

2020

2023

Qtr 1

Qtr 3

Qtr 2

Qtr 4

