

# Portfolio Website Starter Template

---



## STEP 0: Overview Instructions

<b>Project Overview</b>	Amanda is an application that provides a service of sewing wedding dresses and selling ready-made models to the customer from designers with high skills and experience.
<b>Project Real-World Application</b>	<p>The portfolio website:</p> <ul style="list-style-type: none"><li>• Welcome to Amanda I'm a creator Amanda, a web developer, and I'm interested in fashion design.</li><li>• Amanda is a group of fashion designers to share with you your most beautiful moments and salute you with the love of your wedding dress with skill and high quality. We care about your opinion and want to earn your trust in us and provide the best service for you. We always want to provide the best. Contact us: phone number (+966543699008) tel (77075479065) Email (<a href="mailto:amanda.shop@outlook.com">amanda.shop@outlook.com</a>) twitter (AMANDA.shop) instagram (AMANDA.shop)</li></ul>

## Project Requirements

Your portfolio website will have two important components: the website pages, and the header and footer.

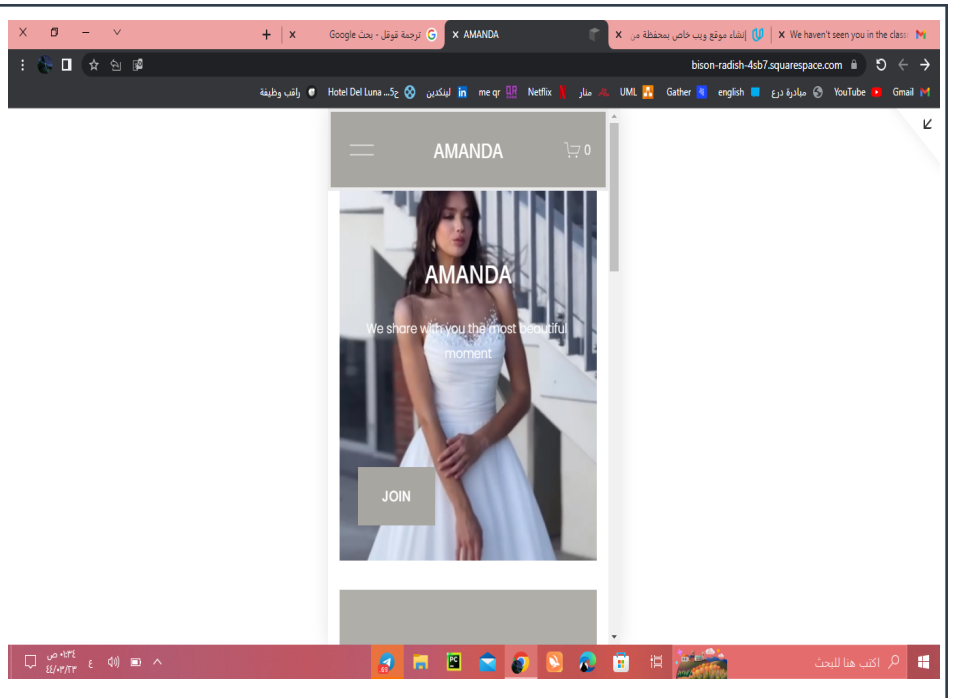
- You will be creating a 4 to 6 page portfolio website that consists of the following pages:
- <https://emmae2019e.wixsite.com/amanda-shop>

## Submission

You will be using this template to take screenshots of your work for submission to both streamline the processes of student project submission and project review from our mentors. Use the boxes below to submit screenshots of your work. As a “nice to have,” please highlight and/or put a box around the focus area of the website (see instructions in the blue boxes beside each submission area.) You may use the example below for reference. Lastly, be sure to include the URL of your website page, whether the screenshot is proof of your portfolio website or your social media presence.

## Submission Example

Here, you will find an example of a submission for the social media page focusing on the profile picture and profile description. Notice how the URL is included for the reviewer to see that the website is professionally named and that the profile picture and profile description are focused on by using a highlighting tool.



## STEP 1: Create Your Website

Use the resources you previously created in exercises (like your “brand bible,” resume, etc...) to create and submit screenshots of each of your portfolio website pages. Your screenshots must show consistency in font and colors across the entire website, and *your profile description must be consistent, where requested to be displayed*. Your navbar must have access to all of the pages below. Your footer must link your social media and freelance market accounts.

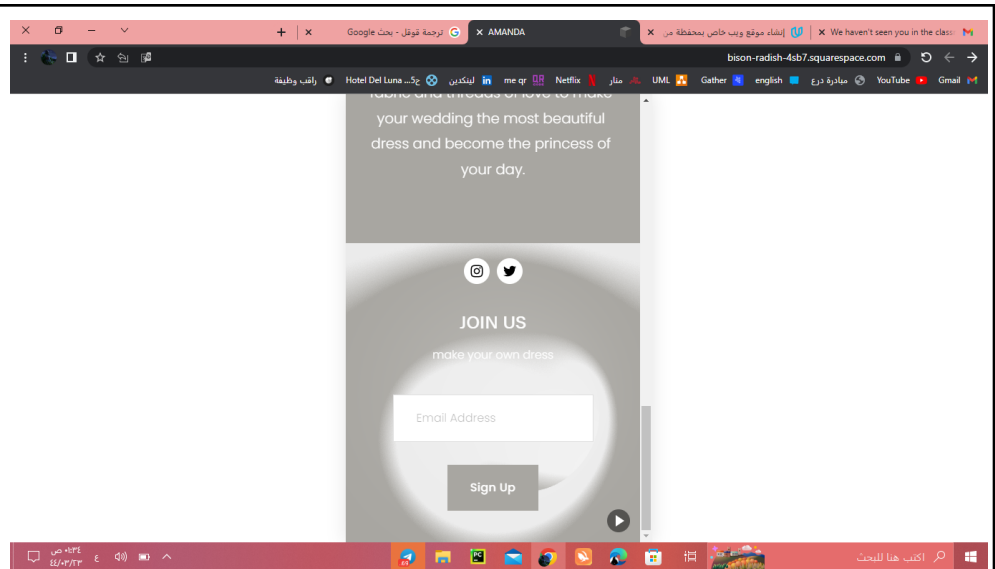
### Landing Page Instructions

Your Home page must include the following:

1. Hanin
2. Alzhrani
3. Welcome to Amanda  
I'm a creator Amanda, a web developer, and I'm interested in fashion design. I hope you enjoy spending your time browsing the Amanda application, we welcome you always..
4. Join us now

## Landing Page Submission

Submit a screenshot of your Home page. Place highlighting boxes around your name, title, description, and call-to-action button. Be sure to include the URL in your screenshot for proof that your website is hosted and your URL is professional. Depending on how you structure your Home page, you may need to take more than one screenshot to capture the required elements.



## About Page Instructions

Your About page must include the following:

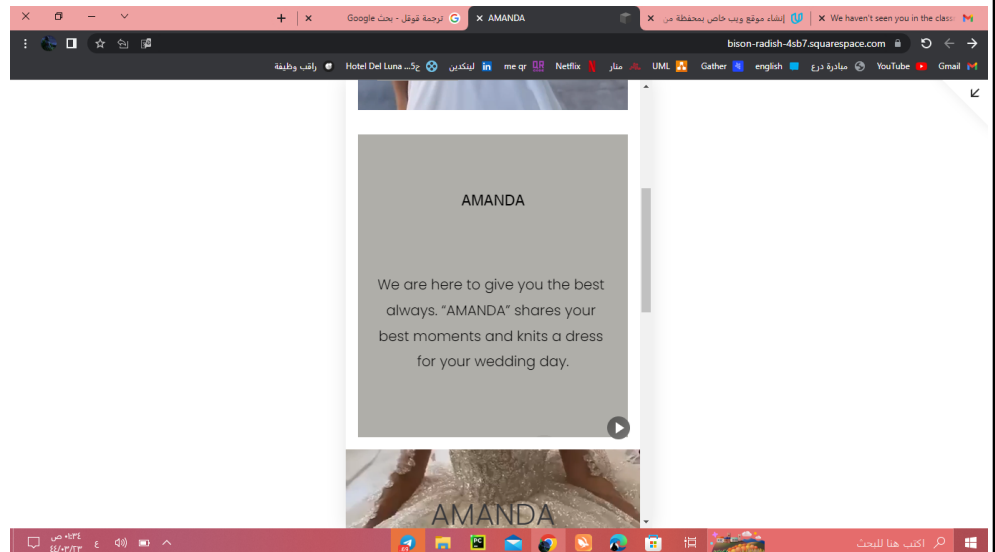


- 1.
2. A profile description, which must:
  - a. I have love and passion in this field and I can do the best in it
  - b. I have degrees in web design and development.
  - c. data analysis, Finding solutions to problems - Writing a report, Programming in Python language, Java and JavaScript , Feasibility study of the project ,Back-end basics, html / css ,Design skills ,Fast response, Interpersonal skills, Correction test skills and Professional content writing.
  - d. I designed a complete website for a store that includes several web stores, but I could not win due to the withdrawal of the team members. The jury refused to present my project as an individual, and with all this I received a certificate for the best business idea presented in the program for the year 2020.
  - e. Amanda's application has found a solution to many problems and provides many features that make things simpler.
3. Your resume, which must:
  - a. Include general Information:
    - i. A template from Squarespace was used.
    - ii. Develop a special site for donation and volunteering and an application that includes many stores.
    - iii. Bachelor's degree majoring in Computer Science.

- iv. data analysis, Finding solutions to problems - Writing a report, Programming in Python language, Java and JavaScript , Feasibility study of the project ,Back-end basics, html / css ,Design skills ,Fast response, Interpersonal skills, Correction test skills and Professional content writing.
- v. Phone number (+966532246566)  
Email ([wahrma.1314@gmail.com](mailto:wahrma.1314@gmail.com))
- vi. I'm Hanin Alzhrani I have the experience of a cyber security specialist for four months as a trainer at the Saudi Digital Academy and Virtual Internships, and I have experience in developing websites, creating and maintaining applications, fixing errors and experience in the field of basics of penetration for a period of four months with Draa company.
- vii. **Optional:** a profile picture

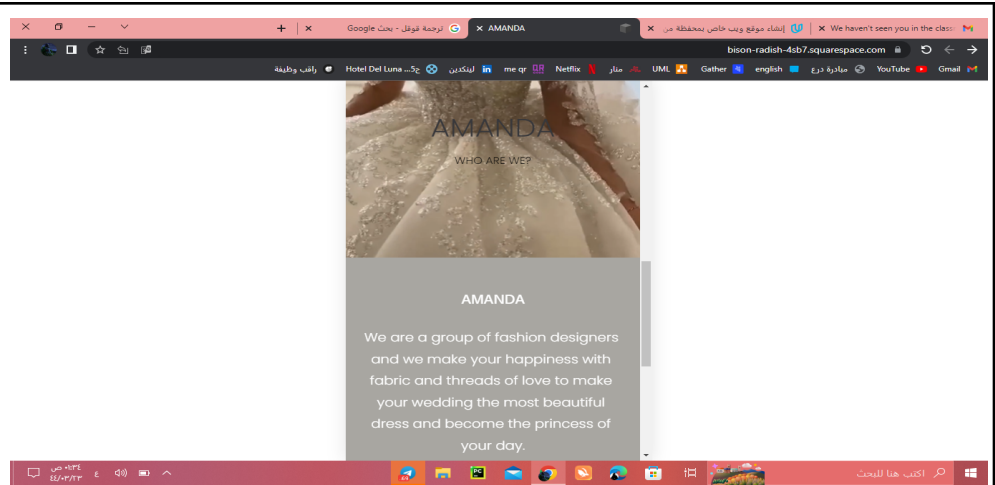
## About Page Profile Picture and Description Submission

*Submit a screenshot of your About page including your profile picture and profile description. Be sure to include the URL in your screenshot for proof that your website is hosted and your URL is professional. . Depending on how long your profile description is, this may take more than one screenshot.*



## About Page Resume Section Submission

*Submit a screenshot of your About page focusing on your resume. Be sure to include the URL in your screenshot for proof that your website is hosted and your URL is professional. Depending on how long your resume is, this may take more than one screenshot.*



## Project Page Instructions

Your Project Page must include the following:

- Include at least 2 projects.
- Each project must have:
  - A project description:
    - The goal of the project is to make Amanda a global application in which designers meet, and it aims to collect a large number of beneficiaries and provide them with service in an easier and remote way.
    - And create the application for the audience.
      - I work individually on developing the application and with the publication of the application I will work with a group.
      - I made an interactive application interface through which you can preview the application's operation in reality without html, css and java script codes.
    - There is a video in the zip file.
    - Analysis skills, feasibility study of the project, design of the logo for the application and interfaces, and finding a solution to the problem.
    - HTML , CSS, Javascript, PHP, database.
    - Display project link (if applicable)
    - 3 month and 48 hours
    - The video is in the zip file.

## Contact Page Instructions

Your Contact page should include the following:

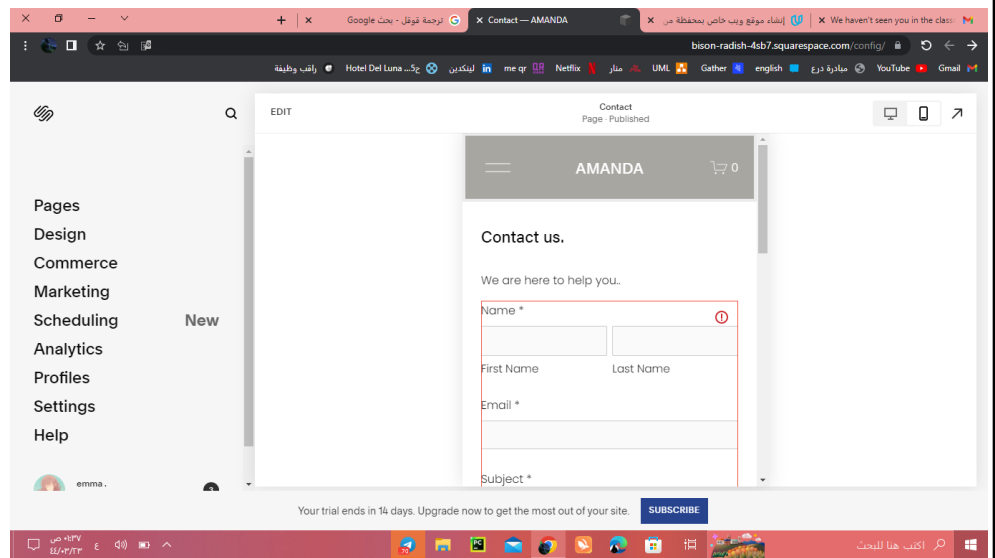
- Phone number (+966532246566)  
Email ([wahrma.1314@gmail.com](mailto:wahrma.1314@gmail.com))
- A contact form that includes text boxes for the potential client to submit:

- Reem
- reem.9991@gmail.com
- Hello Miss Reem

We are glad to have chosen Amanda to share with you the details of your best days. You can write your request in the following form and we will contact you soon.

## Contact Page Contact Info and Contact Form Submission

*Submit a screenshot of your Contact page here focusing on your [Contact Information and Contact Form](#). Be sure to include the URL in your screenshot for proof that your website is hosted and your URL is professional.*



## Media Page Instructions (Optional)

Your Media page may have two standout suggestions (completely optional):

- A Blog reflecting on developments in your professional field, your own work, or your studies within the field.
  - Be sure to have at least three blog entries, each at least one full paragraph focusing on professional development.
- As an optional standout suggestion, you may include a section for publications, press releases, or noteworthy news about you. You must have at least one entry. Be sure to include:
  - A description of the article about you
  - A link to the article about you

<p><b>Media Page Publications (Optional) Evidence Submission</b></p> <p><i>Submit a screenshot of your Media page focusing on <u>Publications About You</u> here. Be sure to include the URL in your screenshot for proof that your website is hosted and your URL is professional.</i></p>	
<p><b>Media Page Blog Evidence Submission (Optional)</b></p> <p><i>Submit a screenshot of your Media page focusing on your <u>Blog</u> here. Be sure to include the URL in your screenshot for proof that your website is hosted and your URL is professional.</i></p>	
<p><b>Testimonial Page Instructions (Optional)</b></p>	<p>Your <b>optional</b> Testimonial page should include the following:</p> <ul style="list-style-type: none"> <li>• For each testimonial, you must have: <ul style="list-style-type: none"> <li>○ The name or a description of the reviewer</li> <li>○ The testimonial/review</li> <li>○ Rating (if applicable)</li> </ul> </li> </ul>
<p><b>Testimonial Page Submission (Optional)</b></p> <p><i>Submit a screenshot of your Testimonial page here. Be sure to include the URL in your screenshot for proof that your website is hosted and your URL is professional. Depending on how many testimonials you include, this may require multiple screenshots.</i></p>	
<p><b>Website Header Instructions</b></p>	<p>Your Website Header/navbar must be consistent across all pages. You will submit a screenshot below of one of your pages to provide evidence of the consistency. You may use buttons (either plain/text or with design elements consistent with your website CSS) or a menu (hamburger, dropdown, etc...). You must show evidence of links to all pages: <b>About</b>, <b>Contact</b>, and <b>Portfolio</b>. Note: if you are completing either of the <i>optional</i> <b>Media</b> or <b>Testimonials</b> pages, you must also provide evidence of a link for this page in your header.</p>



## Website Header Submission

Submit a screenshot of your header [here](https://emmae2019e.wixsite.com/amanda-shop). It must include links to the About, Portfolio, Media, and Contact Pages. If you choose to do the optional standout suggestion of a Testimonials page, you must also include it here. Be sure to include the URL in your screenshot for proof that your website is hosted and your URL is professional.

<https://emmae2019e.wixsite.com/amanda-shop>

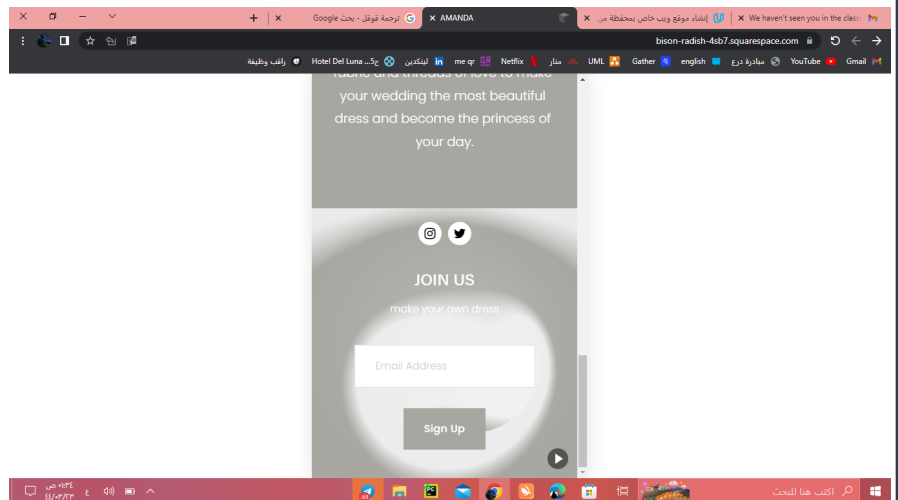


## Website Footer Instructions

Your website footer must include icons/buttons/links to your social media, which must include both your professional social media page (e.g. LinkedIn) and your freelance marketplace page.

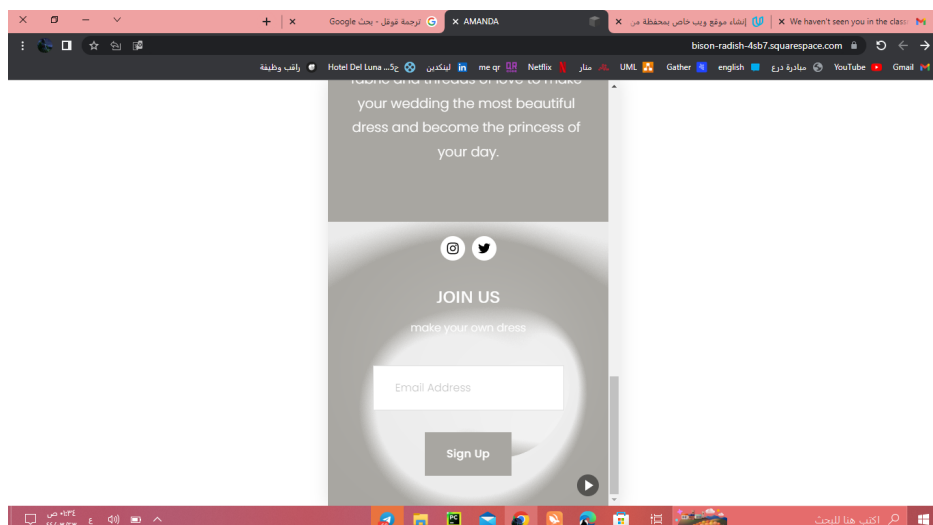
## Website Footer Submission

Submit a screenshot of your footer [here](https://emmae2019e.wixsite.com/amanda-shop). It must include links to your social media. Be sure to include the URL in your screenshot for proof that your website is hosted and your URL is professional.



## STEP 2: Develop Your Marketing

## Social Media Profile



## Social Media Profile Evidence Submission

*Submit a screenshot of your Social Media Profile here. It must include your profile picture and the abbreviated version of your profile description. Be sure to include the URL in your screenshot for proof that your social media handle/name is professional.*

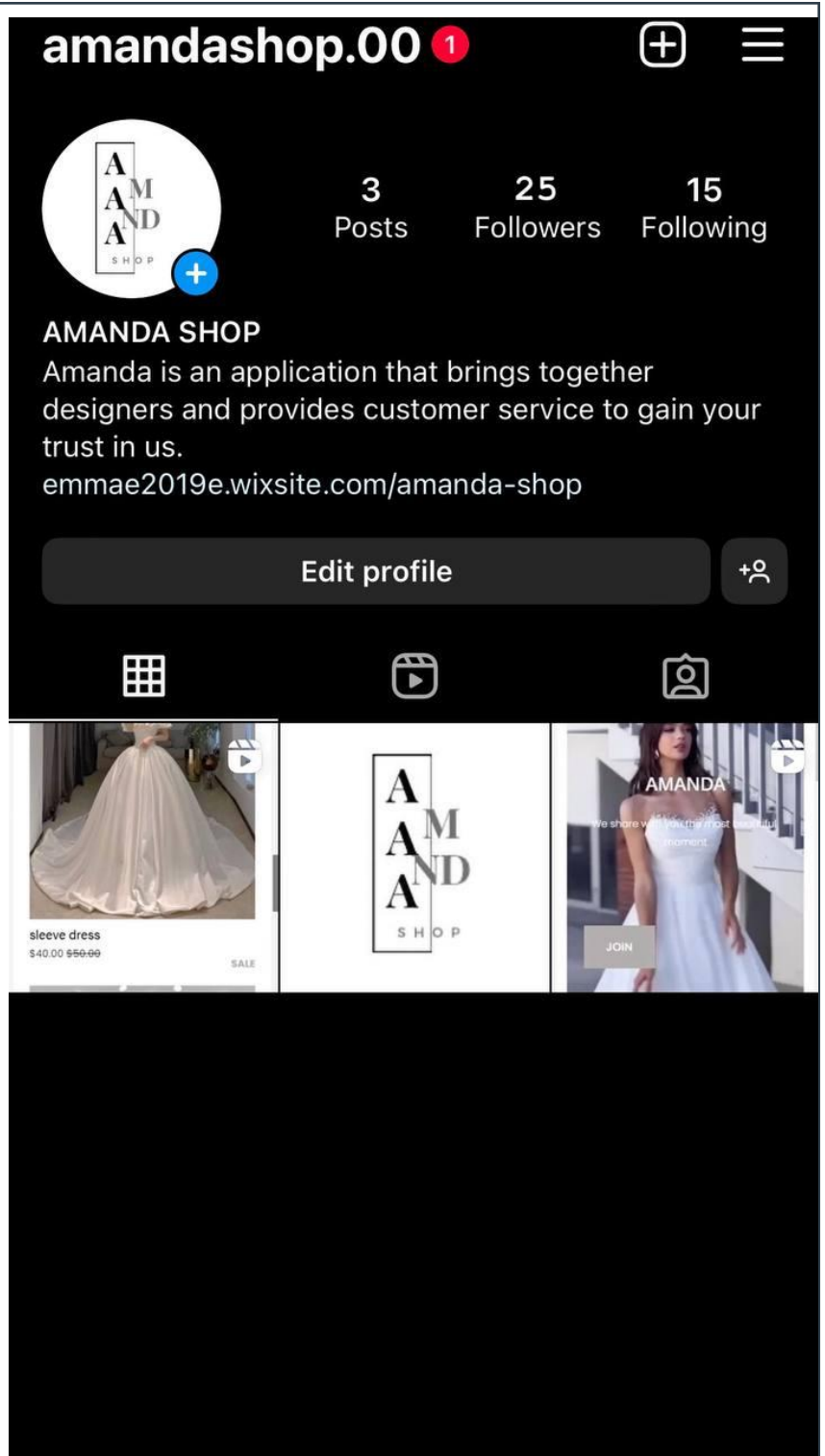
<https://instagram.com/amandashop.00?igshid=YmMyMTA2M2Y=>

## Social Media Account Networking

Develop your social media account further. Be sure to connect with at least 25 other people within your field. Submit evidence of your networking page below. You may need to research how to find your list of connections/contacts through your specific social media account. Examples of social media accounts to build are: LinkedIn or Twitter.

## Social Media Account Networking Evidence Submission

*Submit a screenshot of your Social Media Contact/Connections page here. Be sure to include the URL in your screenshot for proof that your social media handle/name is professional. Depending on the structure of your Social Media website and/or how many connections you have, this may require multiple screenshots.*

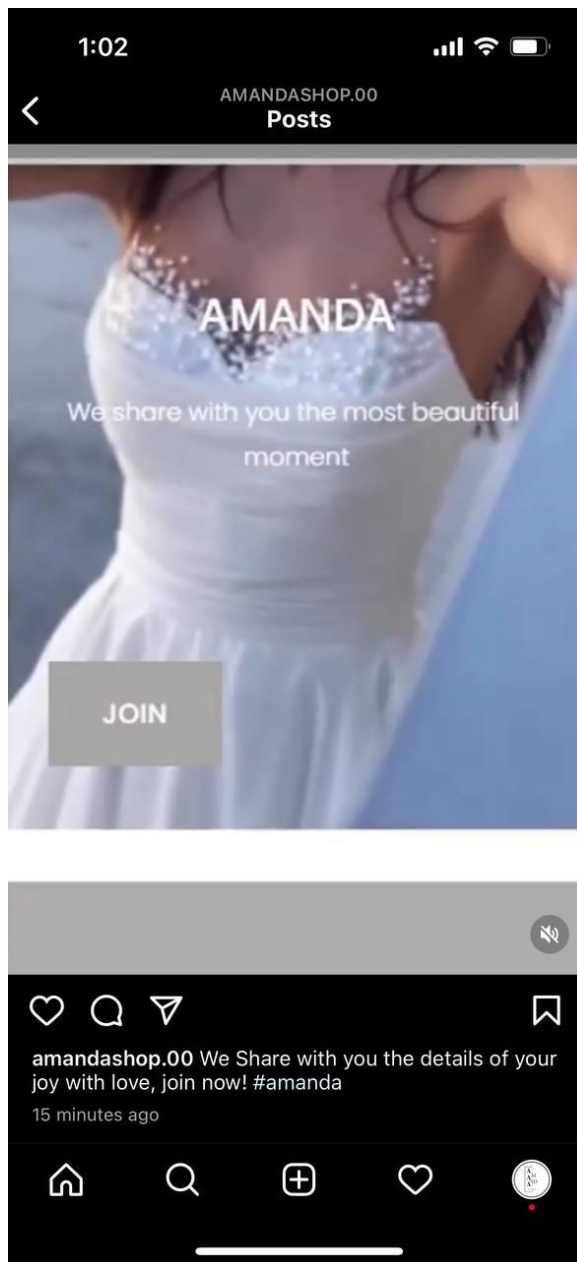


## Social Media Posts Evidence

You must show evidence of at least 3 posts or comments on other people's posts. If creating a post, it should be related to your area of expertise, the area for which you are trying to freelance. If submitting a comment to another post, the comment should include full and complete sentences that reflect an understanding and provide commentary on the content of the original post.

## Social Media Posts Evidence Submission- Post #1

Submit a screenshot of your first post or comment here. Your screenshot must include your original post, or if commenting, both the original post and your response. Be sure to include the URL in your screenshot for proof that your social media handle/name is professional.



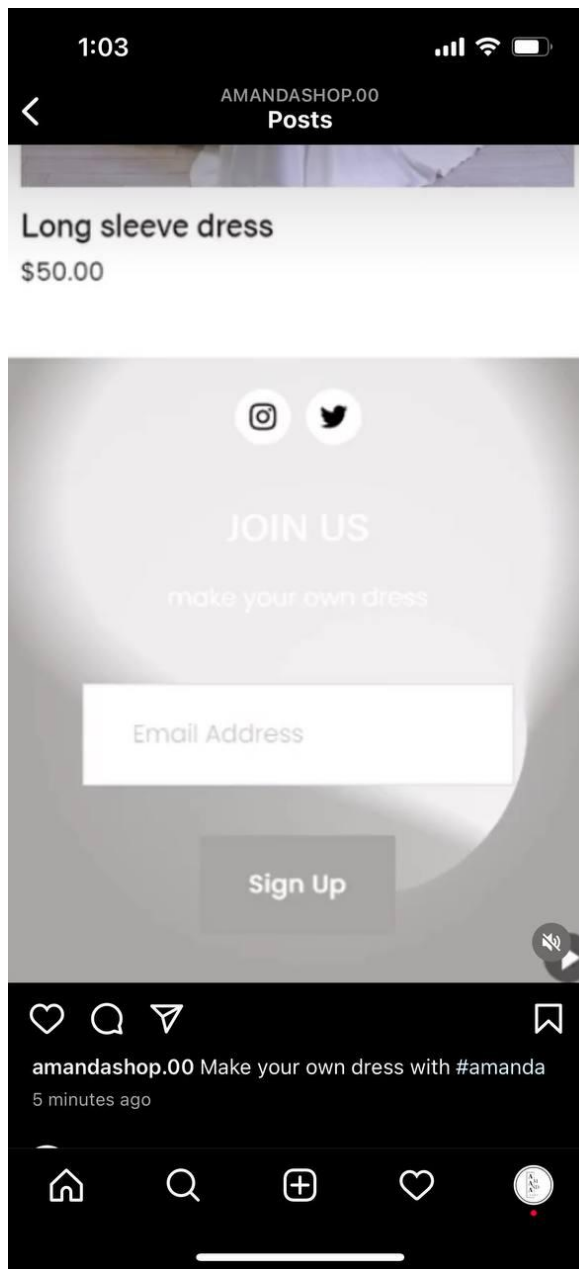
## Social Media Posts Evidence Submission -Post #2

*Submit a screenshot of your second post or comment here. Your screenshot must include your original post, or if commenting, both the original post and your response. Be sure to include the URL for proof that your social media handle/name is professional.*



## Social Media Posts Evidence Submission- Post #3

Submit a screenshot of your third post or comment here [here](#). Your screenshot must include your original post, or if commenting, both the original post and your response. Be sure to include the URL in your screenshot for proof that your social media handle/name is professional.



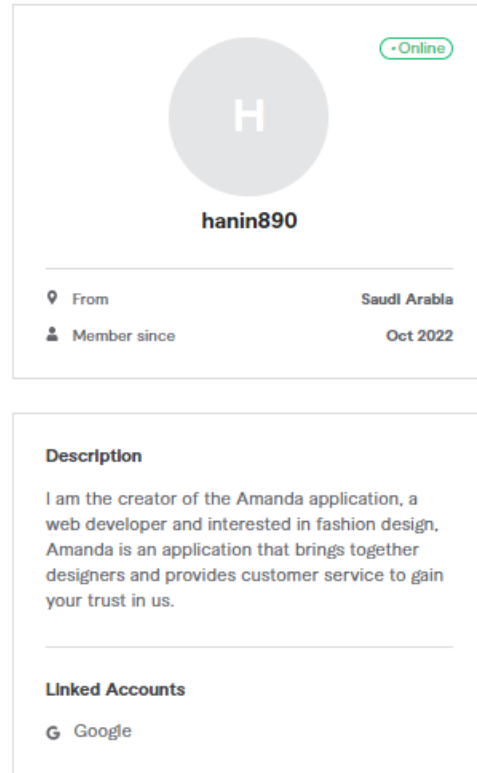
## Freelance Marketplace Profile

On your profile page for your freelance marketplace account, include the following:

- Your profile picture
- An abbreviated version of your profile description (used on your About page for your portfolio website)
- Evidence/links to your two projects included on your Portfolio page for your website. **An account was created without adding a personal picture or information about me or the site**

## Freelance Marketplace Profile Evidence Submission

*Submit a screenshot of your Freelance Marketplace Profile page here. It must include your profile picture, the abbreviated version of your profile description, and links to your two projects. Be sure to include the URL in your screenshot for proof that your social media handle/name is professional.*



<https://online.fliphtml5.com/pqfbu/sjzv/?1667342661731>  
brand bible