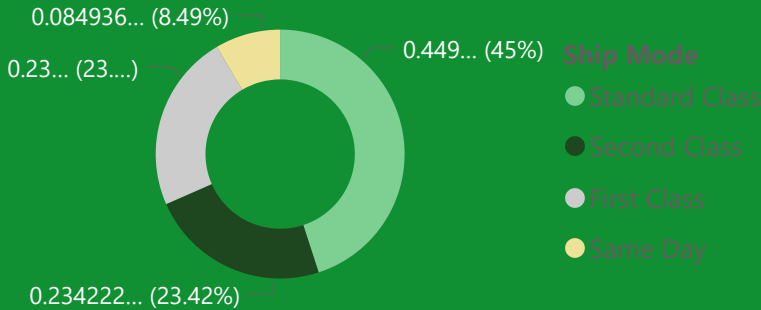


GLOBAL SUPERSTORE ANALYSIS

| Ship Mode | Sum of Shipping Cost | Shipping Percentage |
|----------------|----------------------|---------------------|
| Standard Class | 4,75,387.60 | 45.00% |
| Second Class | 2,47,461.41 | 23.42% |
| First Class | 2,43,938.41 | 23.09% |
| Same Day | 89,737.23 | 8.49% |
| Total | 10,56,524.66 | 100.00% |

Shipping Percentage by Ship Mode



Year

2011

2014

9.48M

Total sales

1.09M

Sum of Profit

3.21M

sales YTD

Region, Country, Mar...

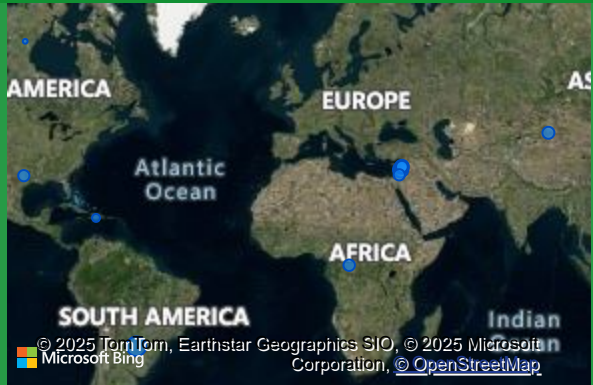
✓ ☐ (Blank)

✓ ☐ Africa

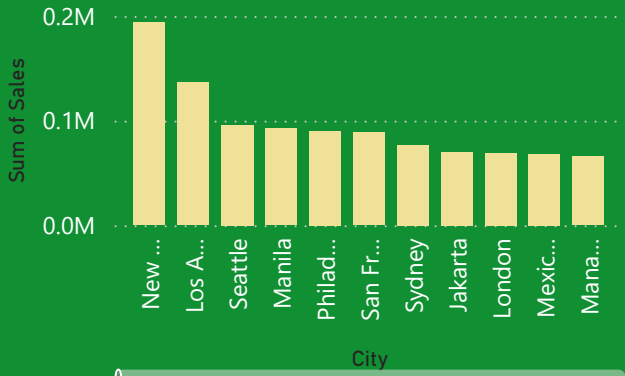
✓ ☐ Canada

✓ ☐ Caribbean

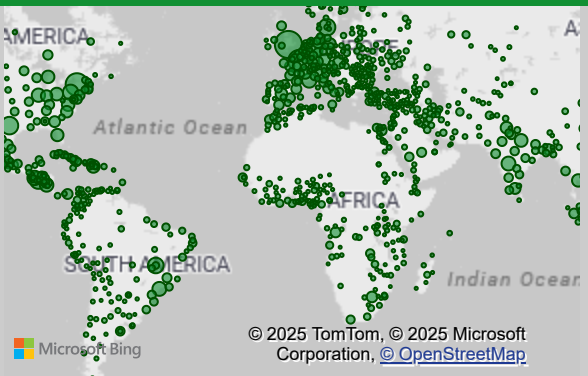
Sum of Sales by Region



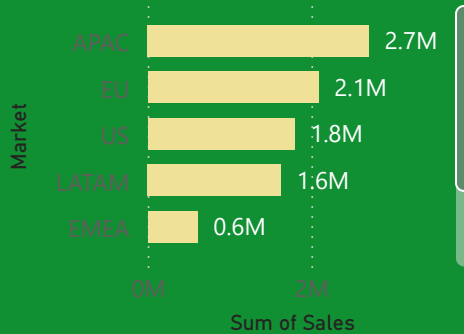
Sum of Sales by City



Sum of Sales by State



Sum of Sales by Market



| Region | Sum of Sales |
|--------------|--------------|
| Africa | 5,94,860.22 |
| Canada | 50,902.44 |
| Caribbean | 2,37,372.95 |
| Central | 20,66,692.21 |
| Central Asia | 5,68,652.75 |
| Total | 94,76,279.20 |

| City | Sum of Sales |
|--------|--------------|
| Aachen | 3,282.56 |
| Aalen | 979.70 |
| Aalst | 138.69 |
| Aba | 692.42 |
| Aachen | 3,282.56 |
| Total | 94,76,279.20 |

| State | Sum of Sales |
|-------------------------|--------------|
| Abia | 692.42 |
| Abruzzi | 5,738.43 |
| Abuja Capital Territory | 38.02 |
| Aceh | 272.98 |
| Aachen | 3,282.56 |
| Total | 94,76,279.20 |

| Market | Sum of Sales |
|--------|--------------|
| Africa | 5,94,860.22 |
| APAC | 27,05,846.46 |
| Canada | 50,902.44 |
| EMEA | 6,10,008.36 |
| EU | 20,66,692.21 |
| Total | 94,76,279.20 |