

The background features a vibrant red and blue color scheme. It is populated with numerous 3D renderings of COVID-19 virus particles, which are spherical with prominent, irregular spikes. Interspersed among these are dark blue silhouettes of human heads and shoulders, facing each other as if in conversation. The overall effect is a stylized, high-contrast representation of the virus's impact on humanity.

COVID -19 ANALYSIS



INDEX

COUNTRY WISE LATEST ANALYSIS

DAY WISE ANALYSIS

WORLDOMETER DATA

TABLES



17M

Total Confirmed

COUNTRY WISE LATEST ANALYSIS

10M

Total Recovered

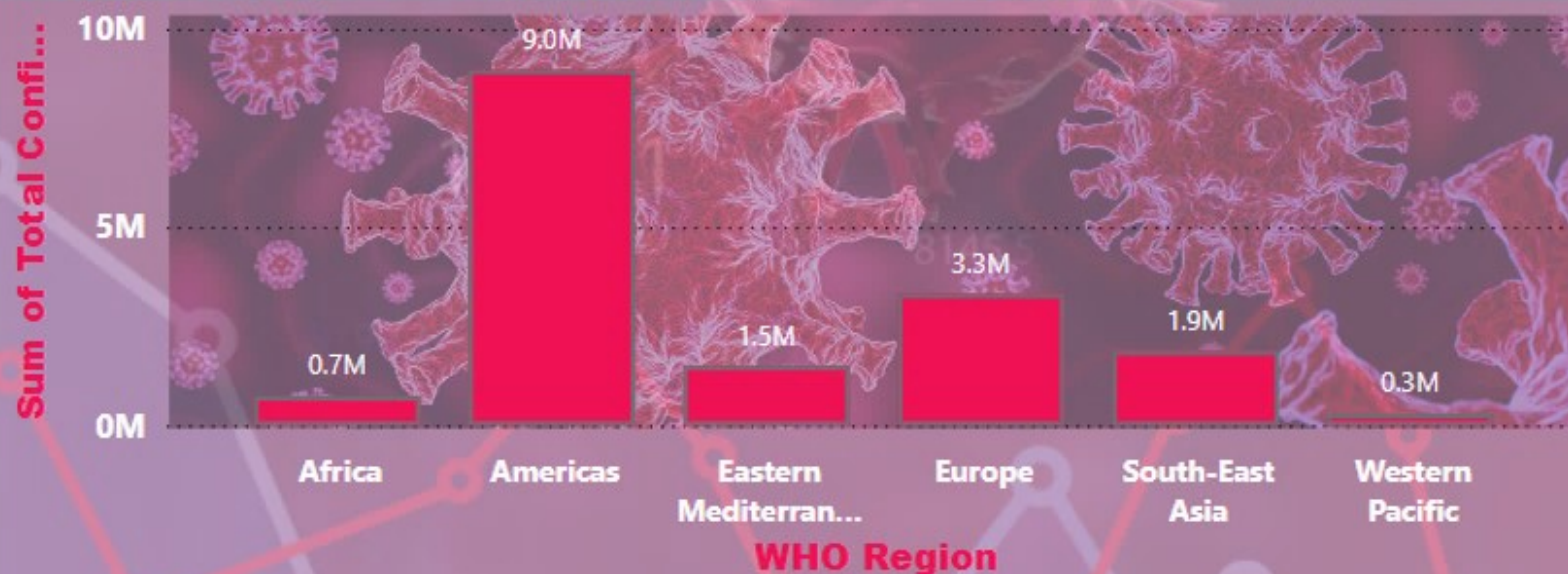
659K

Total Death

6.41M

Active Cases

Sum of Total Confirmed by WHO Region



Sum of Total Death by Total Confirmed



WHO REGION V/S TOTAL CONFIRMED

Africa
35383
Sum of Total Confirmed

Americas
968817
Sum of Total Confirmed

Eastern Mediterranean
503154
Sum of Total Confirmed

Europe
321817
Sum of Total Confirmed

South-East Asia
384290
Sum of Total Confirmed

WHO Region

(Blank)

Africa

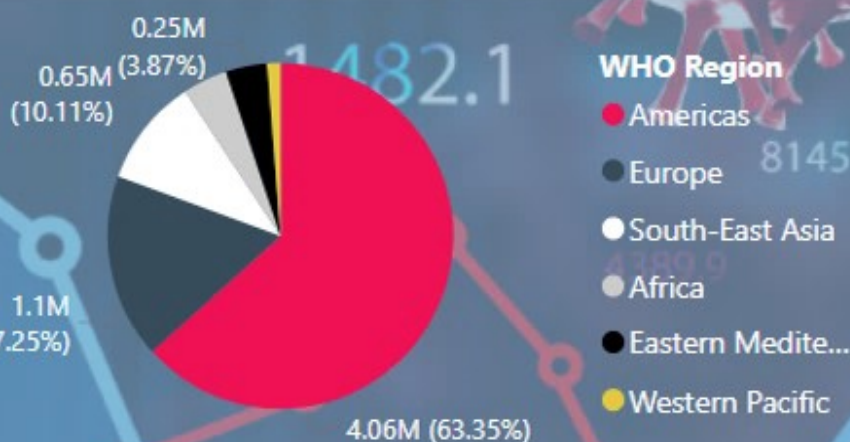
Americas

Eastern Medite...

Europe

South-East Asia


Active Cases by WHO Region



Total Death by Country/Region



Total Recovered by WHO Region



Total Recovered and Total Confirmed



DAY WISE ANALYSIS

0.40
Recovery Rate

0.06
Death Rate

Date

28-01-2020



03-07-2020



Total analysis

498225067

Sum of Conf.

29238893

Sum of Death

205683261

Sum of Reco.

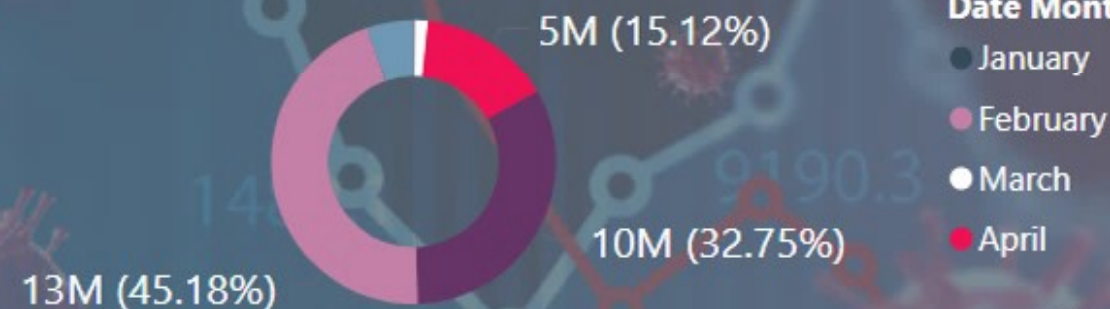
273346963

Sum of Activ.

Sum of Active Cases by Month



Total Death by Month



WOLRDOMETER DATA

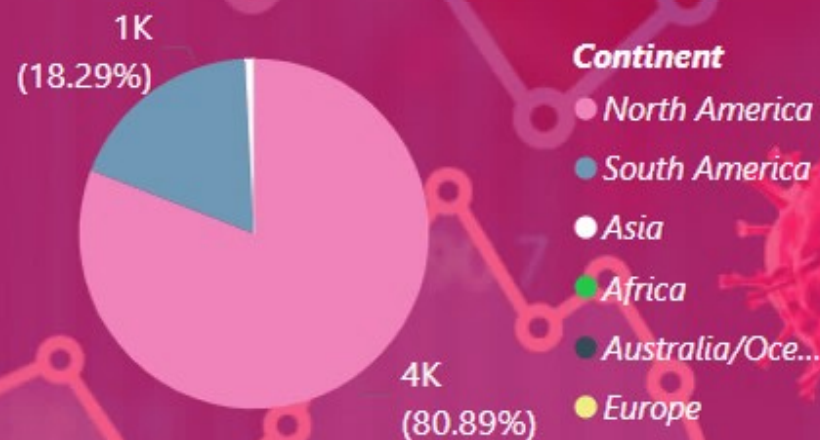
Continent, To...

- ☐ (Blank)
- ☒ Africa
- ☒ Asia
- ☒ Australia/Ocea...
- ☒ Europe
- ☒ North America
- ☒ South America

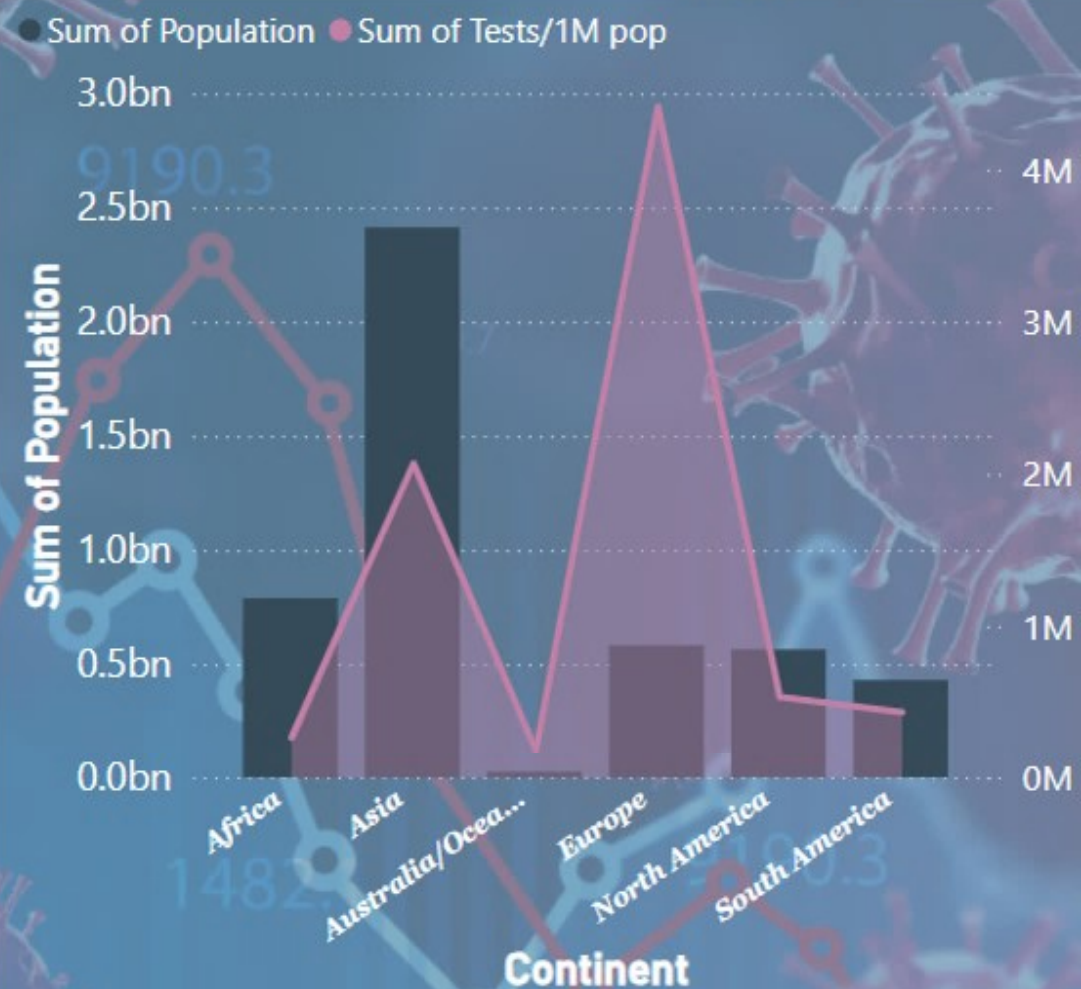
Sum of Serious,Critical by Continent



NewRecovered by Continent



Population V/S Tests/1M pop by Continent



TABLES

Month	Sum of NewCases
January	7892
February	7892
March	7892
April	7892
May	7892
June	7892
July	7892
August	7892
September	7892
October	7892
November	7892
Total	7892

Country/Region	Sum of Population	Sum of Serious,Critical
Andorra	77278	
Antigua and Barbuda	98010	
Bahamas	393616	
Benin	12151976	
Botswana	2356075	
Sri Lanka	21422362	
Thailand	69817894	
Belize	398312	
Denmark	5794279	
Guyana	786936	
Malaysia	32406372	
Total	4806630449	643

WHO Region	Sum of Confirmed	Sum of Deaths	Sum of Recovered	Sum
Africa	723207	12223	440645	
Americas	8839286	342732	4468616	
Eastern Mediterranean	1490744	38339	1201400	
Europe	3299523	211144	1993723	
South-East Asia	1835297	41349	1156933	
Western Pacific	292428	8249	206770	
Total	16480485	654036	9468087	

Continent	Sum of Population	Sum of Tests/1M pop
Europe	582448947	4413767
Asia	2413611562	2070514
North America	564889926	535088
South America	430807590	434829
Africa	789343560	267002
Australia/Oceania	25528864	181419
Total	4806630449	7902619