

Import Plugins:

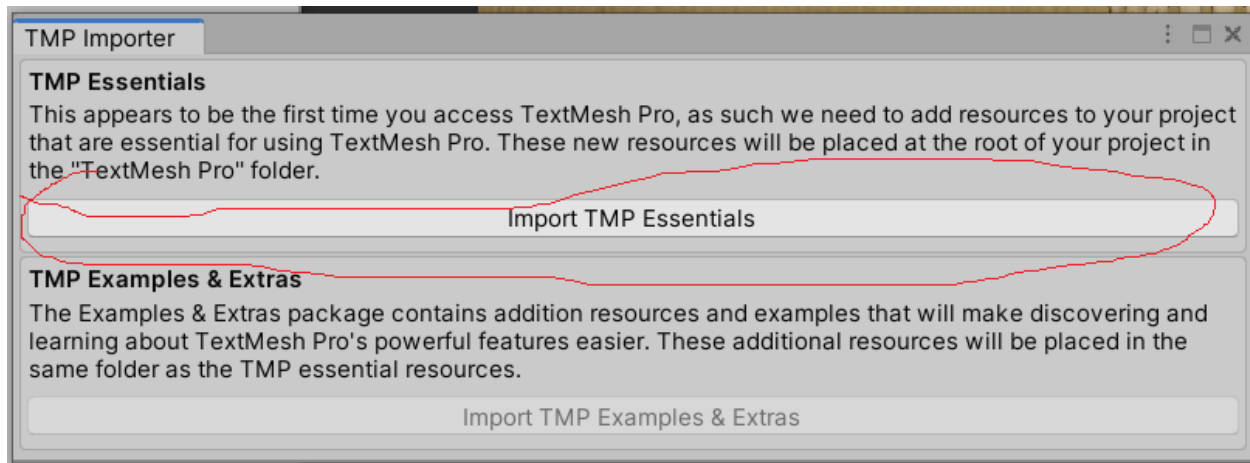
Google Mobile Ads (admob): **Support Admob: 9.5.0**

Download and run it: <https://github.com/googleads/googleads-mobile-unity/releases>

LeanTween:

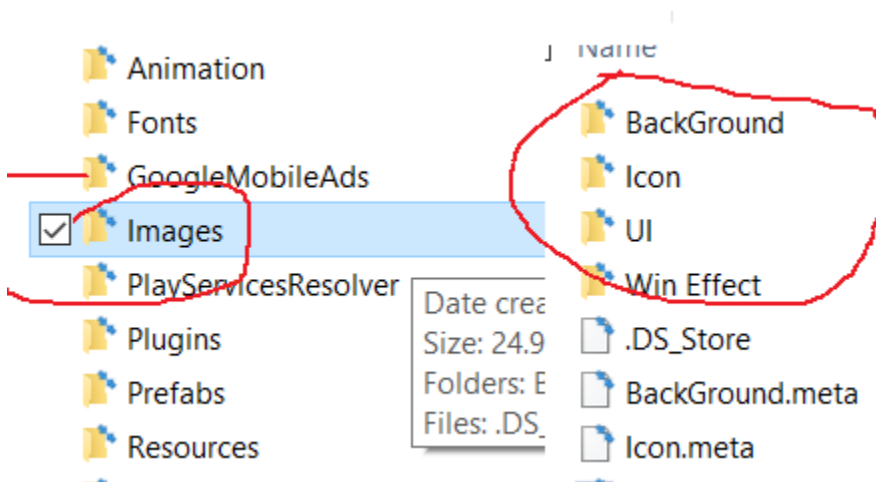
Download and import : <https://assetstore.unity.com/packages/tools/animation/leantween-3595>

Import Textmesh Pro: when click Play scene it will show window TMP Importer, click Import TMP Essentials (if this place button disable you need to delete TestMesh Pro folder before click Stage scene)



How to reskin:

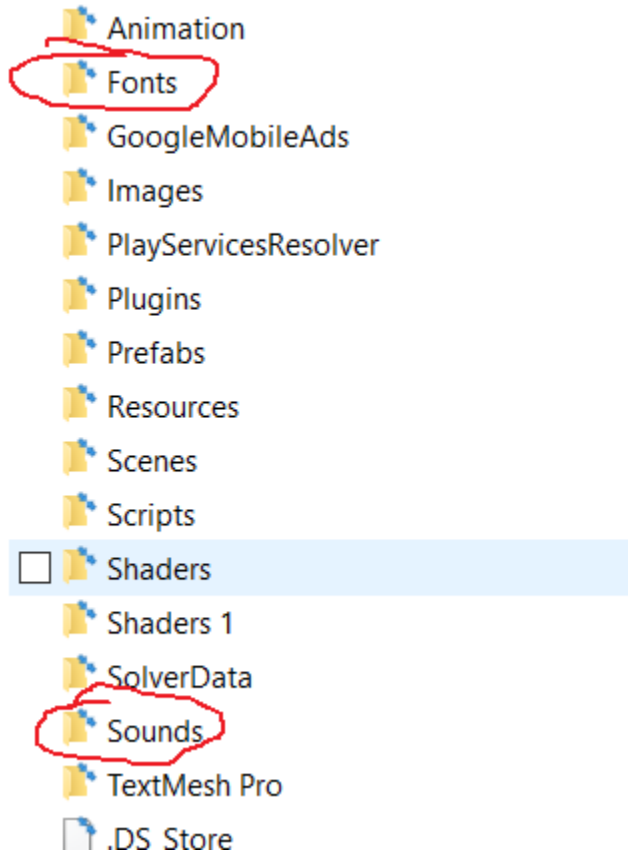
Replace all .png in Images Folder



Change Audio and Fonts:

replace all files .wav in Sound folder

replace .ttf in Fonts folder

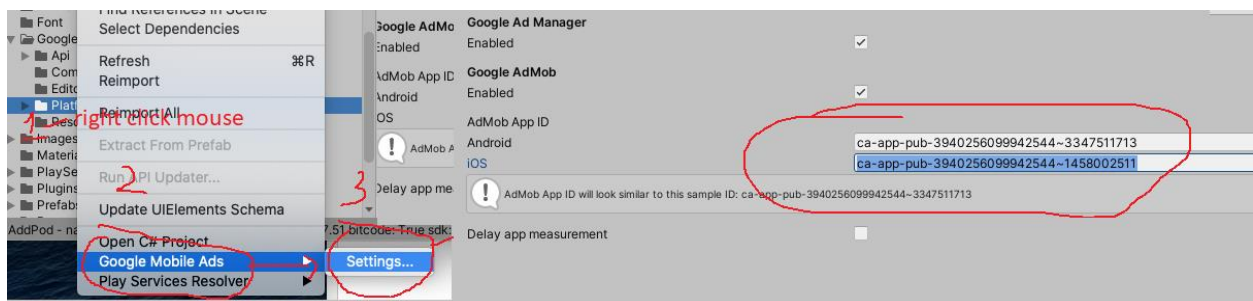
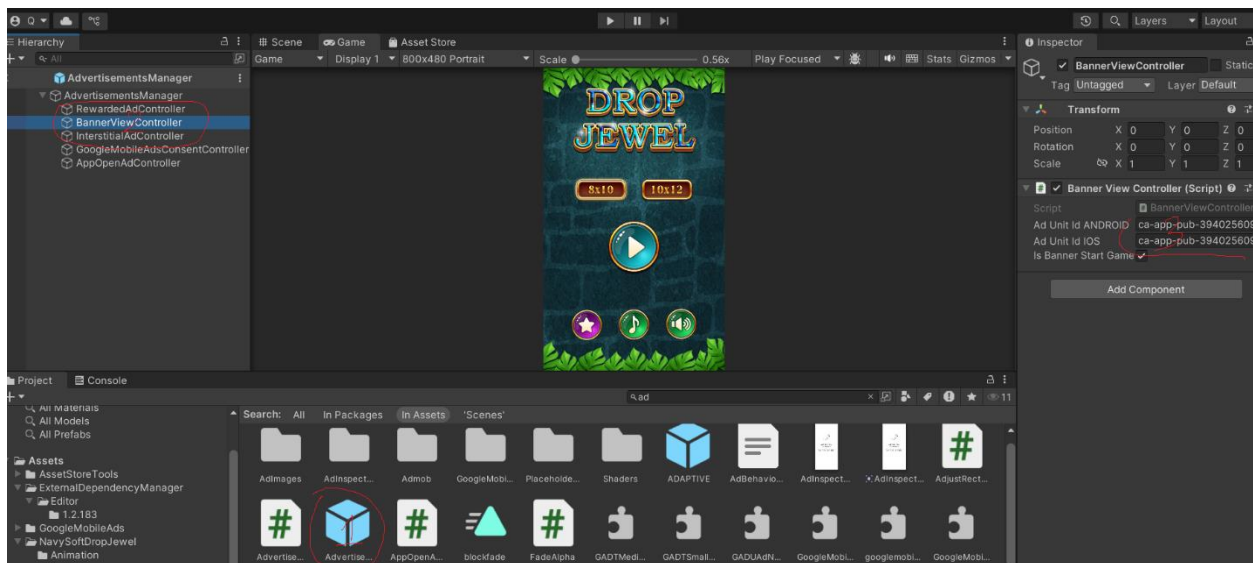


1.Change admob key:

Find prefab have name: Advertisementsmanager.prefab (in this direct: \Resource\Prefab)

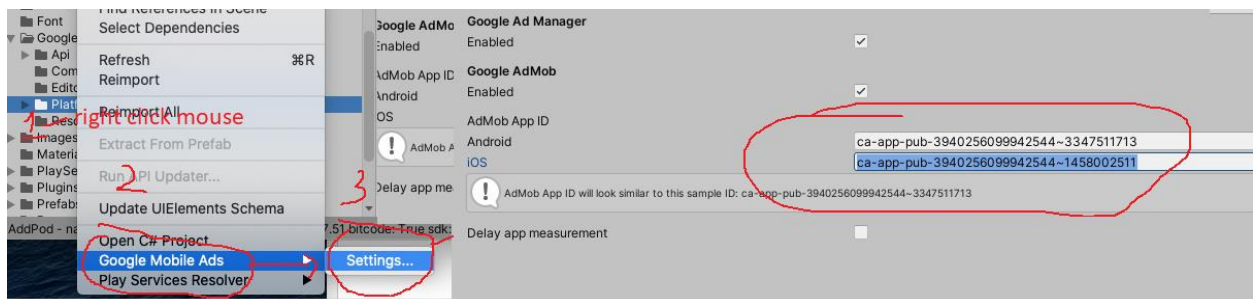
Double click Advertisementsmanager.prefab --> In Hierarchy choice BannerViewController, InterstitialAdController, RewardedAdController

Change admob app id : right click in Assets --> Google Moble Ads -> Settings...-->replace with your admob app id



Use your admob key replace at here:

(if you don't know create admob key how do please contact us. We will support)



(if you don't know create admob key how do please contact us. We will support)

2.Change link rate: change link rate in RateUSController.cs (Scripts → RateUS→ RateUsController.cs)

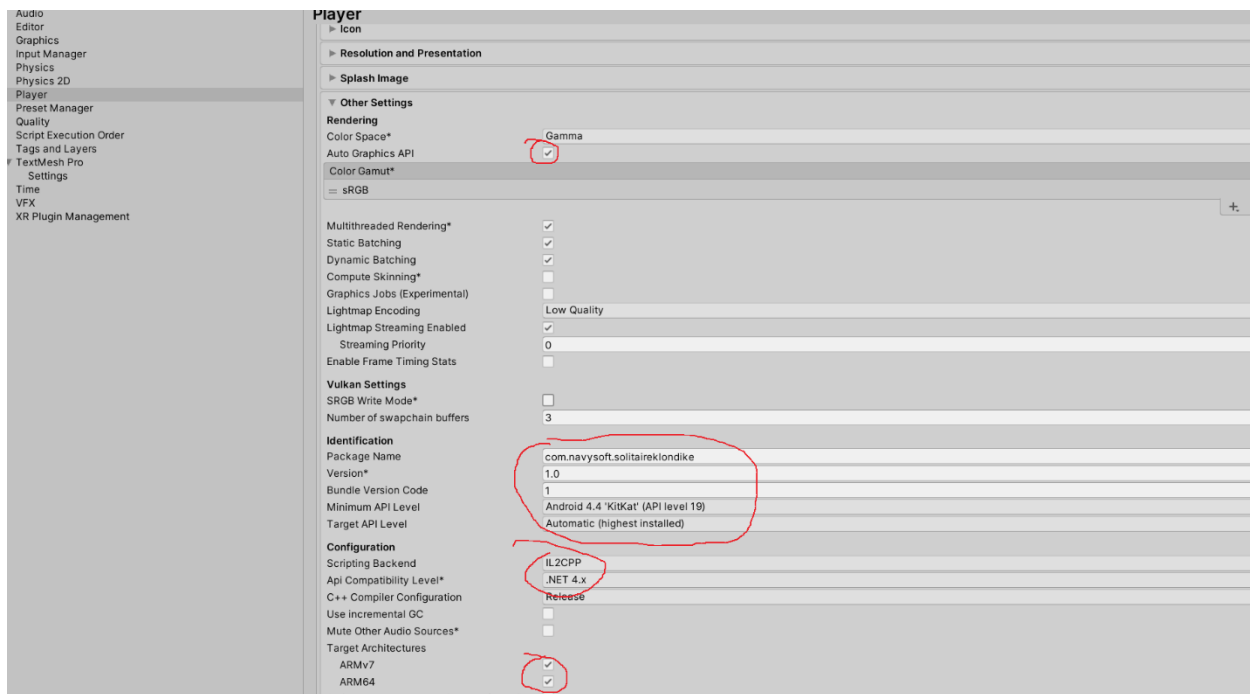
```

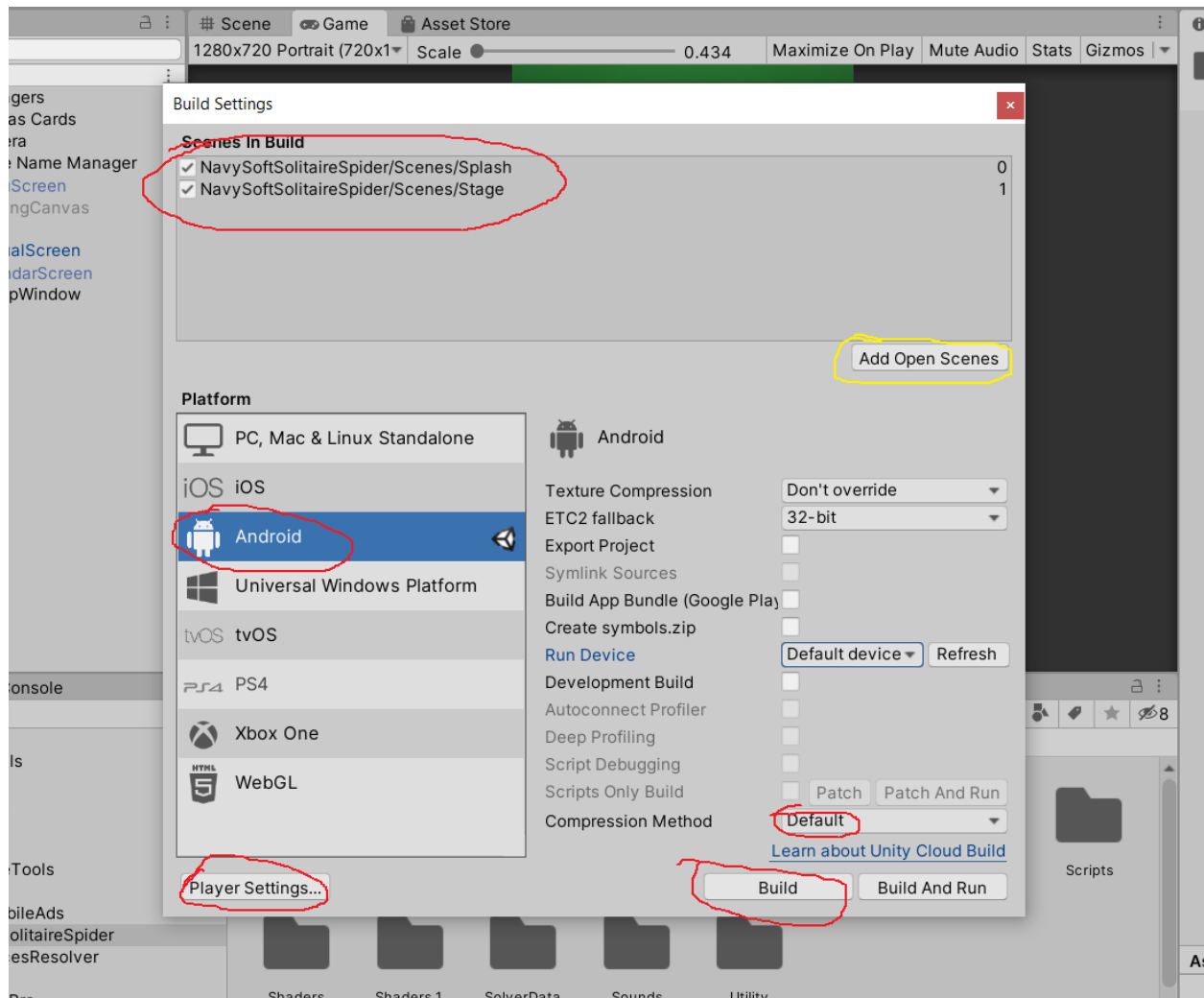
4 using UnityEngine;
5
6 public class RateUsController : MonoBehaviour {
7
8
9     private string appleId = "123456789";
10    private string androidAppId = "com.solitaire.klondike";
11
12    private static RateUsController _instance = null;
13    public static RateUsController instance{
14        get{
15            if (_instance == null) {
16                _instance = FindObjectOfType<RateUsController>();
17                if (_instance == null) {

```

3.How to build for Android:

Choose File in left top window --> Build Settings--> Android -> Playing Settings--> replace your Package Name in Other Settings tab





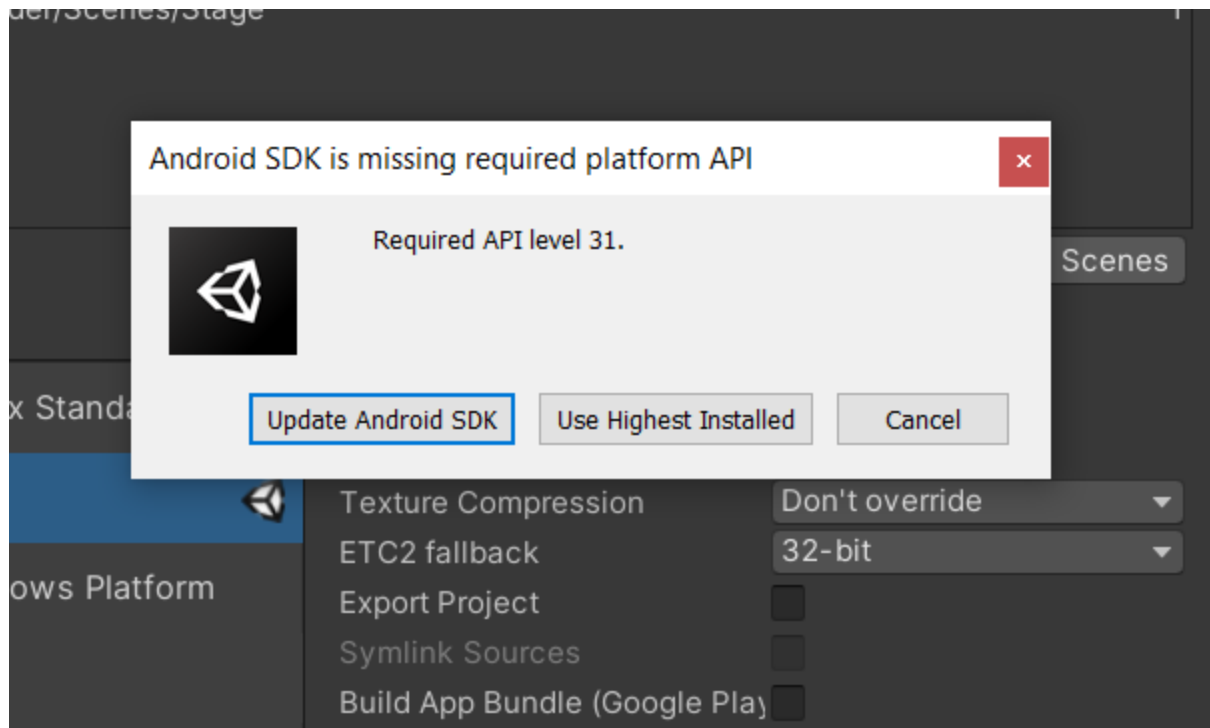
After click Build button

If have **SDK** issues please Force Resolve (right click Assets -> External Dependency Manager->android Resolver -> Force Resolve) after Play Game before build

Set Target API Level: API level 34 and above

After click build if show window Android SDK is missing required platform API choose

Update android SDK button . (Window: If update error please run Unity Hub as Administrator or reset computer and open with Unity Hub with Administrator)

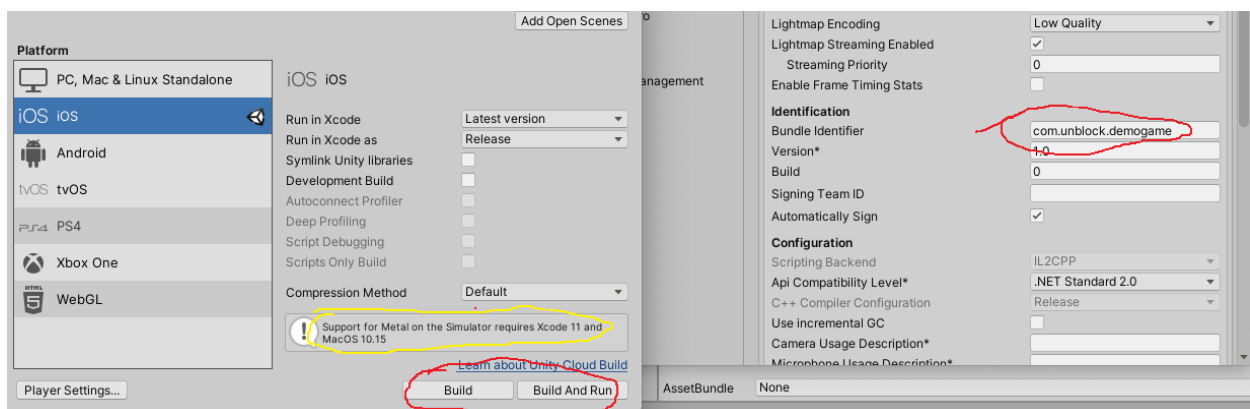
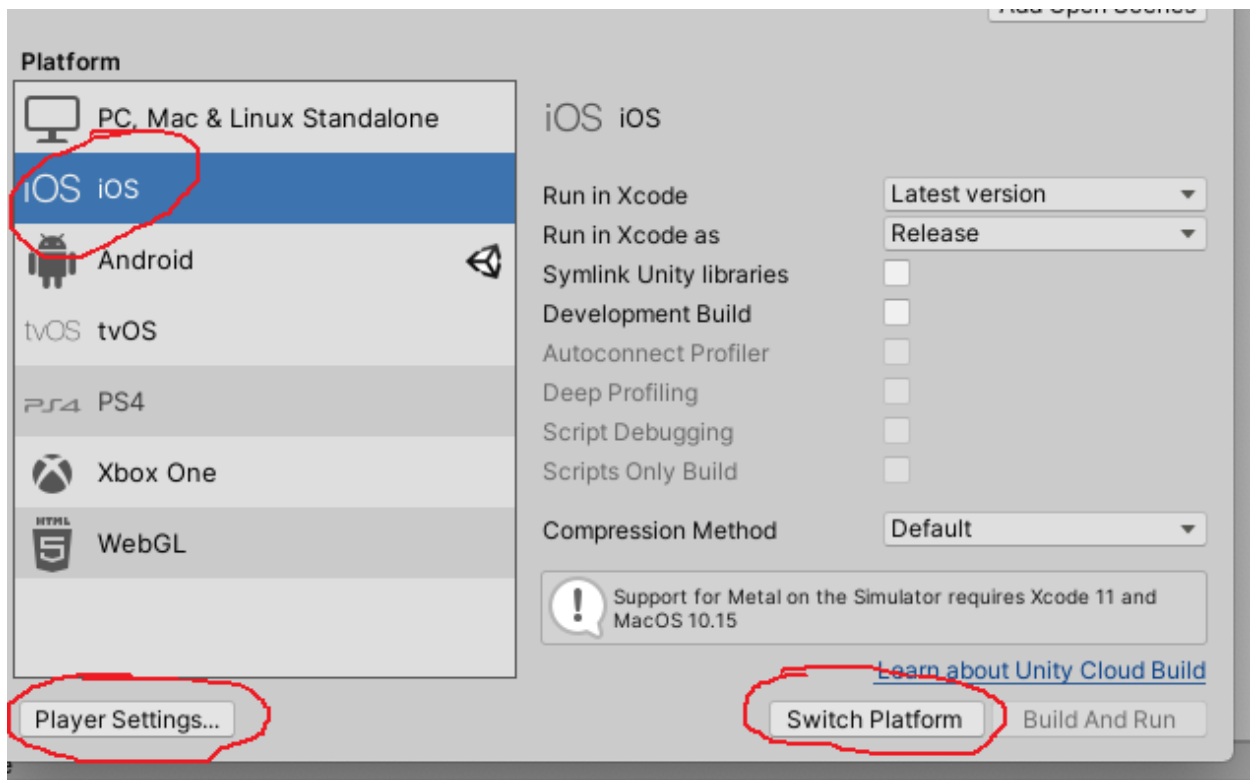


4.How to build for iOS:

File--> Build Settings-> iOS-> Switch Platform->Playing Settings

Change your Bundle Identifier and Build It with Build button or Build and Run

(you need MacOS 10.15 and Xcode 11 minimum)



Build

If you can't build or have any issues please contact us. We will respond as soon as possible. Normal 15 - 30 minutes after receiving your message

Free support contact: help@navysoftgames.com

If you need to customize or reskin this game please visit website: <https://navysoftgames.com>

More Quality Games help you increase revenue in your business:

<https://assetstore.unity.com/publishers/48620?aid=1100lcWRT>

You can search in Google Play. Many publishers have 5 solitaire games with one designs

Because reskin for 5 solitaire games with one designs same MobilityWare. Saving money and time

Users when install one game , they will install other solitaire games same designs

More 1M install/ app

revenue of that games: >\$200/ game

1. Klondike Solitaire:

<https://assetstore.unity.com/packages/templates/systems/klondike-solitaire-solitaire-game-170916?aid=1100lcWRT>

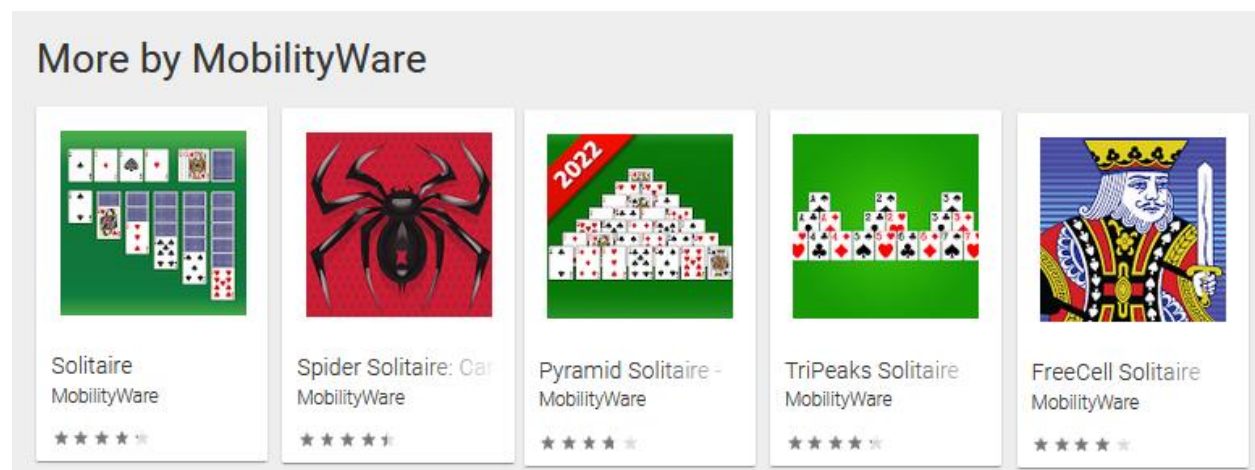
2. FreeCell Solitaire

3. Pyramid Solitaire

4. Tripeaks Solitaire

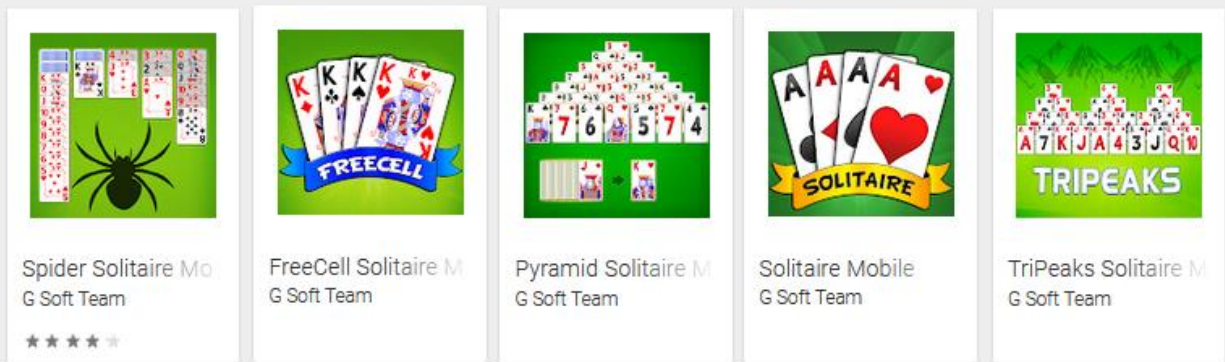
You would search other similar games in Google Play

<https://play.google.com/store/apps/dev?id=7125885284350687141>




<https://play.google.com/store/apps/dev?id=6775832922103090311>

More by G Soft Team



<https://play.google.com/store/apps/developer?id=Queens+Solitaire+Game>

Queens Solitaire Game



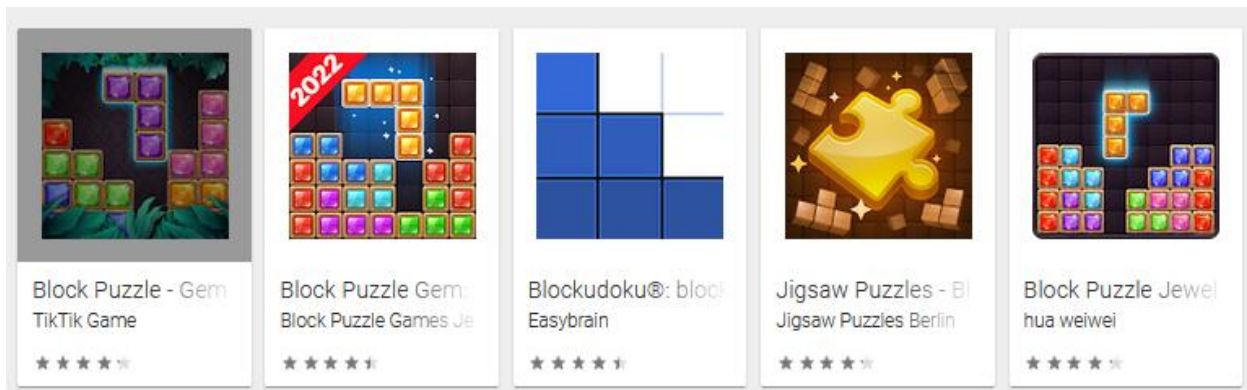
Also, our other games are also very trending. help increase revenue

Unblock, Word, Dropdom are puzzle games. Google Play support for new app

get more new installs easier than other types of games

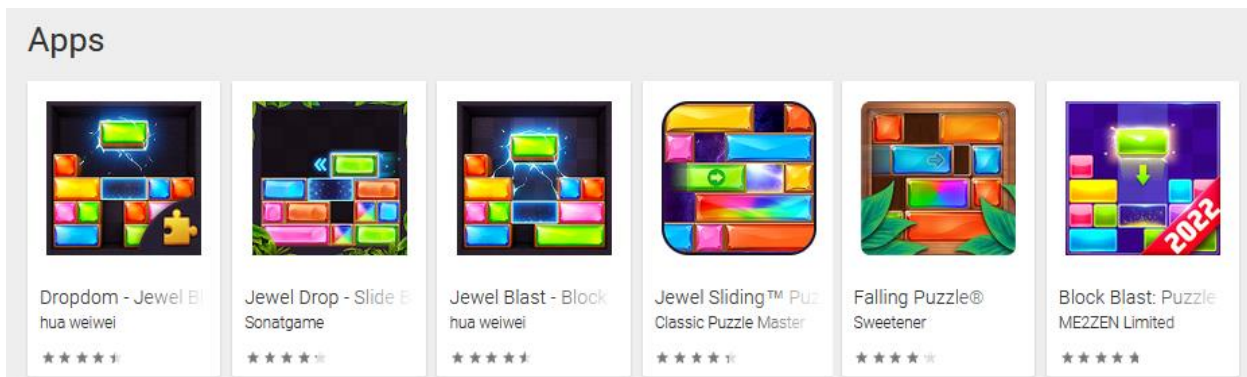
5. Wood Block Puzzle: <https://assetstore.unity.com/packages/templates/systems/wood-block-puzzle-block-puzzle-game-174940?aid=1100lcWRT>

You would search other similar games in Google Play




6. Drop Jewel: <https://assetstore.unity.com/packages/templates/systems/drop-jewel-puzzle-block-game-173900?aid=1100lcWRT>

You would search other similar games in Google Play



7. Unblock Wood: <https://assetstore.unity.com/packages/templates/packs/unblock-wood-170915?aid=1100lcWRT>

You would search other similar games in Google Play



8. Word Search Hexa: <https://assetstore.unity.com/packages/templates/systems/word-search-hexa-word-crush-174205?aid=1100lcWRT>

You would search other similar games in Google Play



Words Crush: Hidden Themes!

XLsoft Word

★★★★★ 169,567

3+

Contains Ads · Offers in-app purchases

 Add to Wishlist

Install

9. **Word Bubble:** <https://assetstore.unity.com/packages/templates/systems/word-bubble-word-discover-game-174233?aid=1100lcWRT>




Word Pop - Hidden Word Search

CQN LLC Word

3+

Contains Ads · Offers in-app purchases

 Add to Wishlist

Install



Word Bubble Puzzle - Word Game

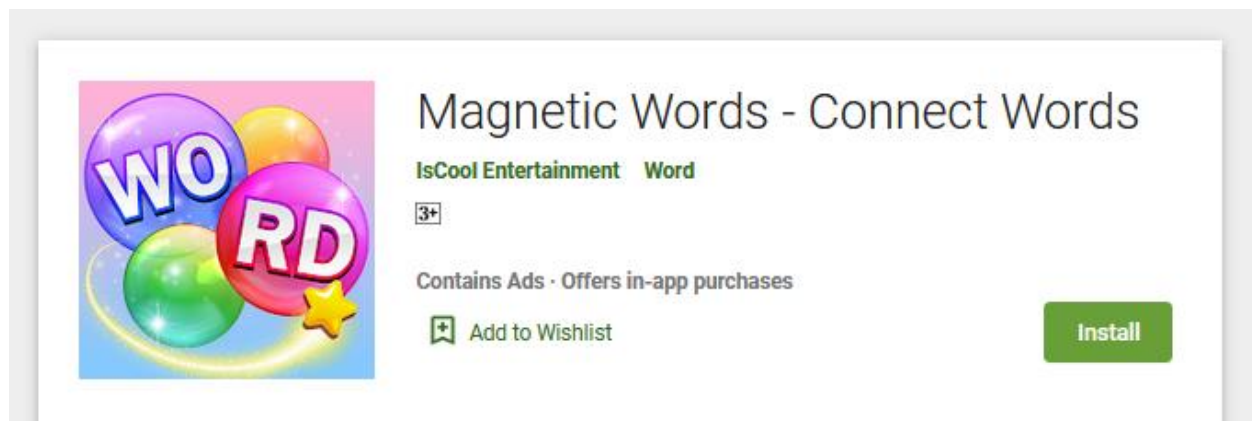
Connect Word Games Word

3+

Contains Ads · Offers in-app purchases

 Add to Wishlist

Install



Some our clients have high revenue after 3 months purchase and reskin our games

Report games / day from Admob of our clients

Solitaire [REDACTED]	\$69.21
Word [REDACTED]	\$61.70
Solitaire [REDACTED]	\$59.72
Tripeaks [REDACTED]	\$55.11
Wood Block Puzzle [REDACTED]	\$44.37
Pyramid Solitaire [REDACTED]	\$42.73
Word [REDACTED]	\$36.50
FreeCell [REDACTED]	\$35.79
Block [REDACTED]	\$35.13
Word [REDACTED]	\$33.94
Spider [REDACTED]	\$33.66

Hope you like other games.

Thank you so much.