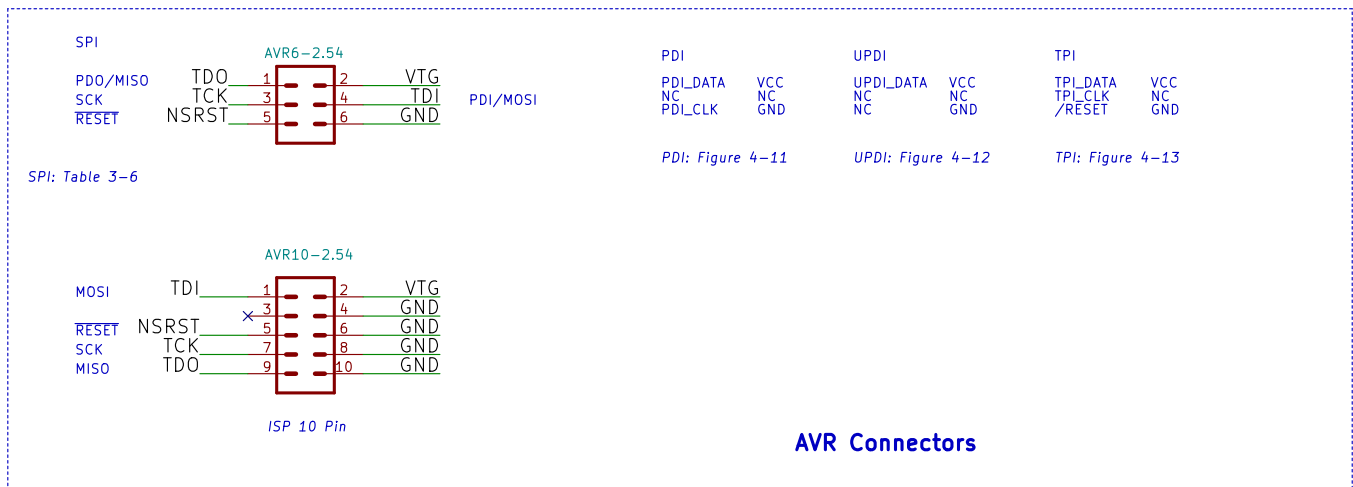


Table 3-1



AVR Connectors

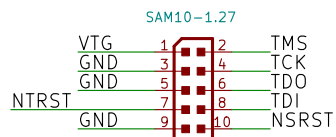


Table 4-1

Also for SWD Table 4-4

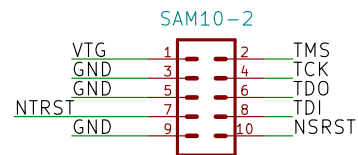
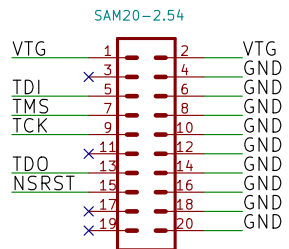
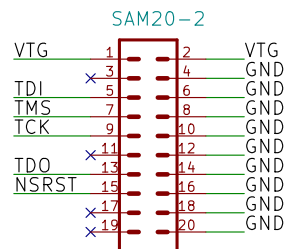


Table 4-1

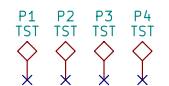


SAM JTAG/SWD Connectors



Notes

1. Table and figure references refer to Atmel-ICE User Guide, Doc no 42330C 10/2016



Sheet: /

File: ice header adapter pcb.sch

Title: ice header adapter pcb

Size: A4 Date: 05/12/2014 20:26

KiCad E.D.A. kicad 4.0.2-stable

Rev:

Id: 1/1