

**Total Hours Utilised  
SALES TAX**

**854.22**

ETR (hrs)

**Total Number of Stores  
PROCESSED**

**1602**

Count of ETR (hrs)

**10**

Team Members


**Top 3 Performers**


| Dimpee

| Hanspal


| Pooja

Month 

 Select all

 Aug'21




























 Jul'21

 Jun'21

**Vertical Based User Contribution ( % )**

User Name	Auto	CQ	Grocery	NAPA	Restaurant	Total
Pooja		6%	65%	10%	12%	<b>19%</b>
Hanspal		15%		18%	12%	<b>12%</b>
Dimpee		22%		15%	10%	<b>11%</b>
Pankaj		12%		21%	8%	<b>10%</b>
Sonu		26%	6%	11%	8%	<b>10%</b>
Dikshant		7%	1%	16%	10%	<b>10%</b>
Poonam	100%				19%	<b>9%</b>
Ranadip		9%	22%	1%	6%	<b>7%</b>
Astha		3%	6%	9%	7%	<b>7%</b>
Anubhooti					10%	<b>5%</b>
<b>Total</b>	<b>100%</b>	<b>100%</b>	<b>100%</b>	<b>100%</b>	<b>100%</b>	<b>100%</b>

**Activity Based User Performance (hrs)**

User Name	Filing	Processing	Reviewing
Anubhooti	 23	 12	 6
Astha	 17	 42	
Dikshant	 37	 45	
Dimpee	 43	 9	 41
Hanspal	 50	 5	 45
Pankaj	 53	 16	 19
Pooja	 122	 2	 41
Poonam	 44	 19	 14
Ranadip	 23	 37	 2
Sonu	 31	 56	
<b>Total</b>	<b>442</b>	<b>244</b>	<b>168</b>