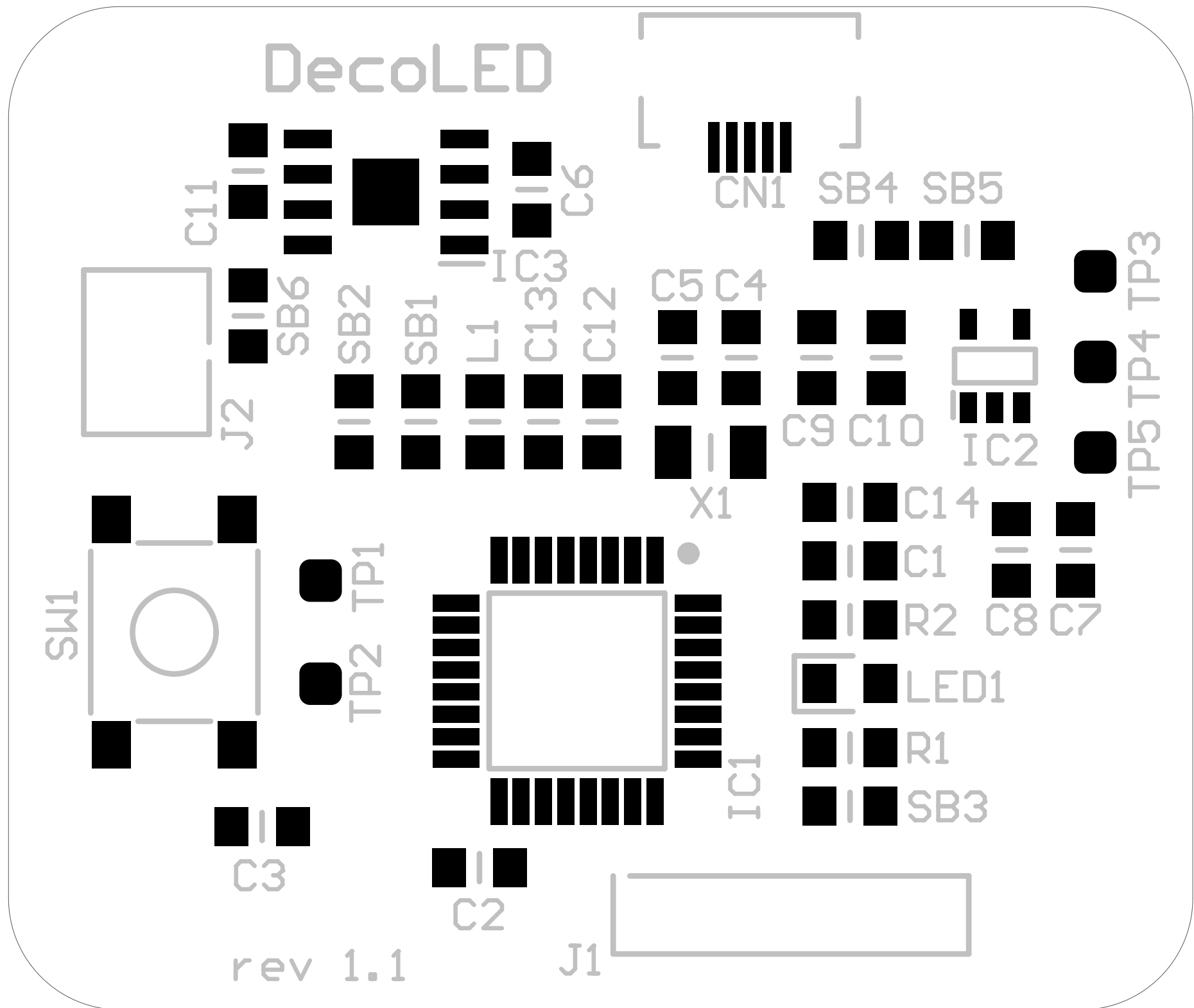




| | |
|--|----------------------------|
| Title: Main schematic | |
| Project: 2022_02_11_LED_Driver_PCB.PrjPcb | |
| Drawn By: HappyDonuts | |
| Size: A4 | Revision: 1.1 |
| Date: 15/03/2022 | Sheet 1 of 1 |





DecoLED

SW1




C3

rev 1.1

TP2 TP1

C2

J1



IC1



X1



J2

C11

SB6

SB2

SB1

L1

C13

C12

C6

C5

C4

CN1

SB4

SB5

C9

C10

IC2

C14

C1

R2

C8


C7

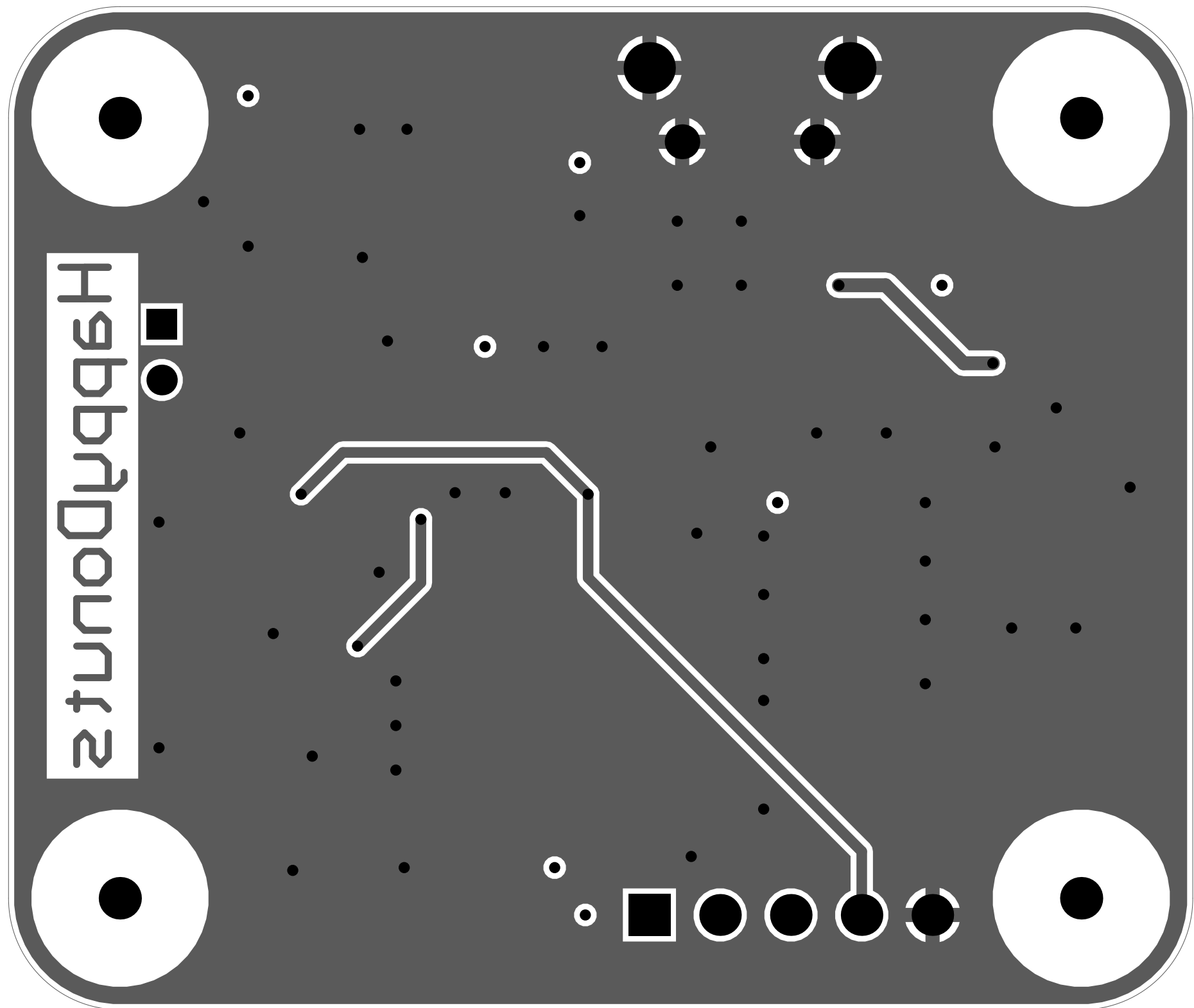
LED1

R1

SB3


TP5 TP4 TP3





DecoLED

SW1



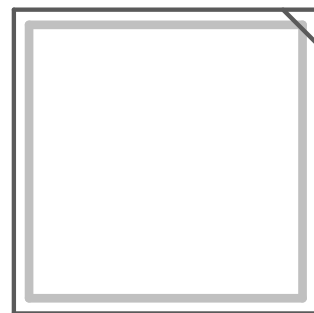
C3

rev 1.1

TP2 TP1

C2

J1



IC1



X1



C5 C4



C9 C10



IC2



C14



C1



R2



C8

C7

LED1



R1



SB3



CN1

SB4



SB5



IC3

C6



C13



C12



L1



SB1





SB2



SB6



C11



TP5 TP4 TP3

DecoLED

rev 1.1

