






**Thank you for
your purchase!**

Scan Here



with your smartphone for
Installation video,
schematics, bill of
materials, and more info.



 store.harbinrepairs.com
 github.com/harbinrepairs
 facebook.com/HarbinRepairs
 [twitter: @harbin_repairs](https://twitter.com/harbin_repairs)
 [Instagram: @harbinrepairs](https://instagram.com/harbinrepairs)






**Thank you for
your purchase!**

Scan Here



with your smartphone for
Installation video,
schematics, bill of
materials, and more info.




 store.harbinrepairs.com
 github.com/harbinrepairs
 facebook.com/HarbinRepairs
 [twitter: @harbin_repairs](https://twitter.com/harbin_repairs)
 [Instagram: @harbinrepairs](https://instagram.com/harbinrepairs)



Dell Optiplex/Precision Header Adapter Kit

(Optiplex 7010, 7020, 9010, 9020 and
Precision T1650, T1700, & 3620)




Revision 1.0



Dell Optiplex/Precision Header Adapter Kit

(Optiplex 7010, 7020, 9010, 9020 and
Precision T1650, T1700, & 3620)




Revision 1.0



- Package Contents -

- 1 – Power LED/Button Adapter
- 1 – Front Panel I/O Adapter




- Usage -

This kit is designed for the DT & MT mid tower (not SFF or small form factor) desktops. It allows you to connect standard PC case I/O headers to the Dell **Optiplex 7010, 9010, 7020, 9020 and Precision T1650, T1700, & 3620** motherboards. These are often used to build budget gaming PC's using decommissioned office desktops and convert them to work with modern PC cases. The images to the right show where these adapters need to be connected and the orientation. **Warning, connecting these adapters in the wrong orientation could result in damage to your motherboard. Do not use these adapters with models other than the ones mentioned above.** More information and installation video can be found linked in our Github repository here: github.com/HarbinRepairs/Dell-Optiplex-MB-Header-Adapters


Harbin Repairs is not affiliated with Dell in any way shape or form.

- Diagram -

Power LED/Button Adapter Orientation




Front Panel I/O Orientation



- Package Contents -

- 1 – Power LED/Button Adapter
- 1 – Front Panel I/O Adapter




- Usage -

This kit is designed for the DT & MT mid tower (not SFF or small form factor) desktops. It allows you to connect standard PC case I/O headers to the Dell **Optiplex 7010, 9010, 7020, 9020 and Precision T1650, T1700, & 3620** motherboards. These are often used to build budget gaming PC's using decommissioned office desktops and convert them to work with modern PC cases. The images to the right show where these adapters need to be connected and the orientation. **Warning, connecting these adapters in the wrong orientation could result in damage to your motherboard. Do not use these adapters with models other than the ones mentioned above.** More information and installation video can be found linked in our Github repository here: github.com/HarbinRepairs/Dell-Optiplex-MB-Header-Adapters

Harbin Repairs is not affiliated with Dell in any way shape or form.

- Diagram -

Power LED/Button Adapter Orientation



Front Panel I/O Orientation

