

File

Home


Insert


Modeling


View


Optimize


Help



Paste



Cut



Copy



Format painter



Get data



Excel workbook



OneLake data hub



SQL Server



Enter data



Dataverse



Recent sources


Transform data


Refresh


New visual


Text box


More visual

Clipboard

Data

Queries

Insert

