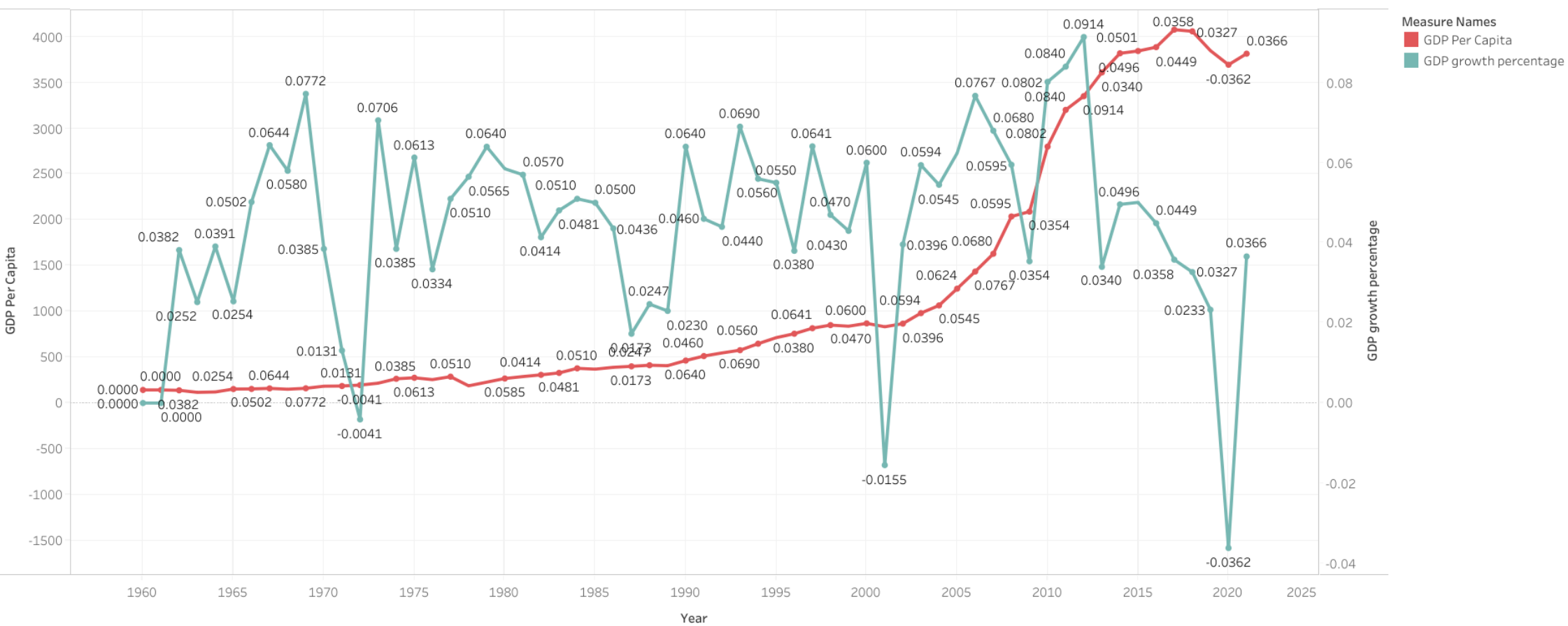
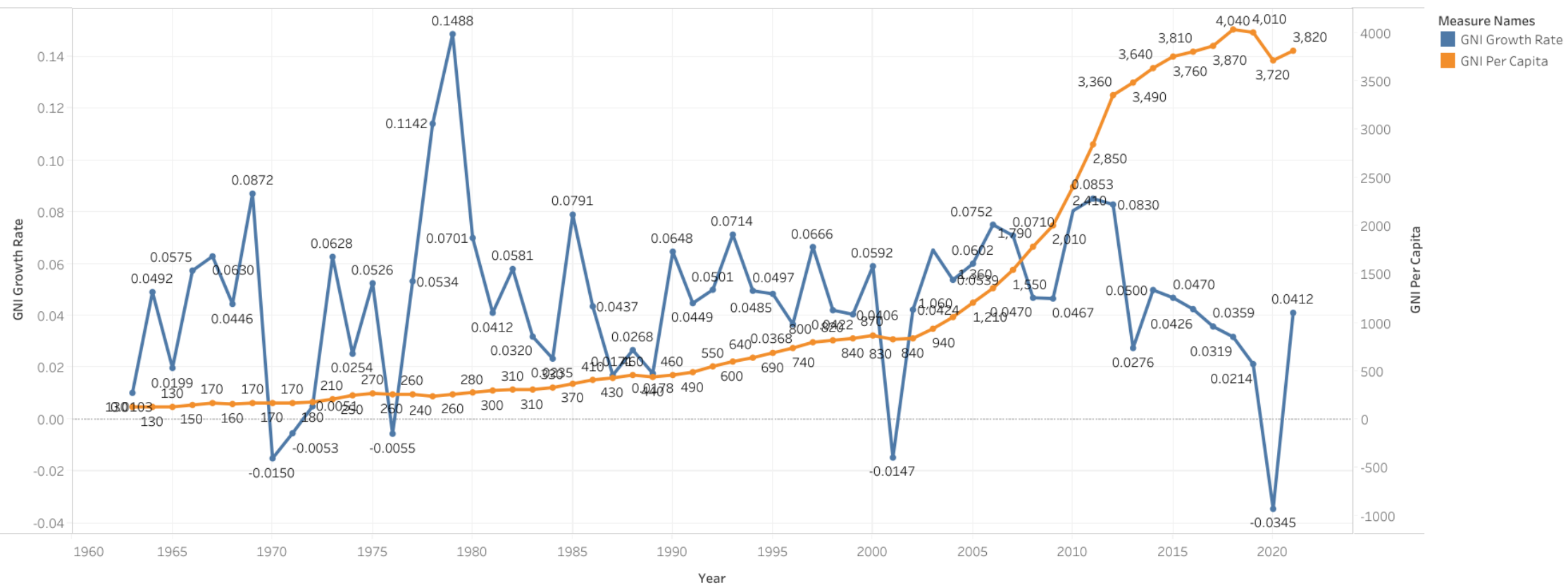


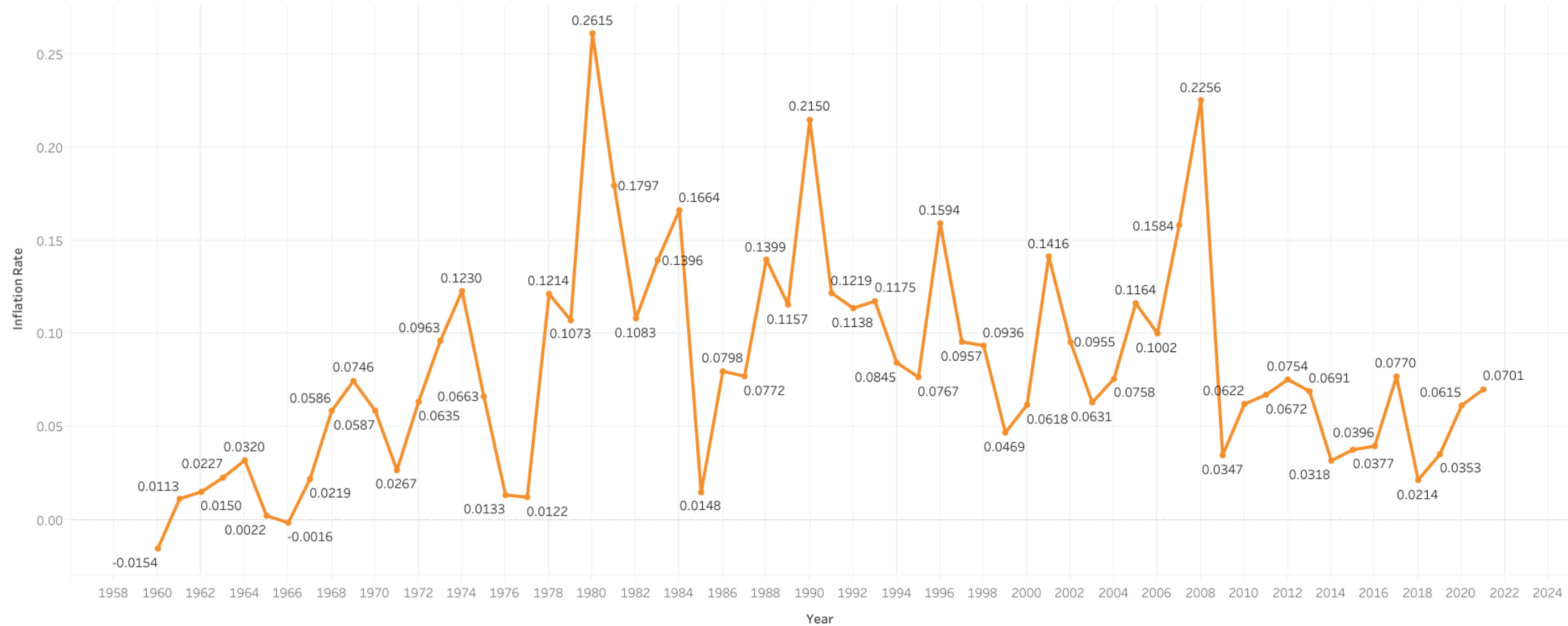
# GDP in Year

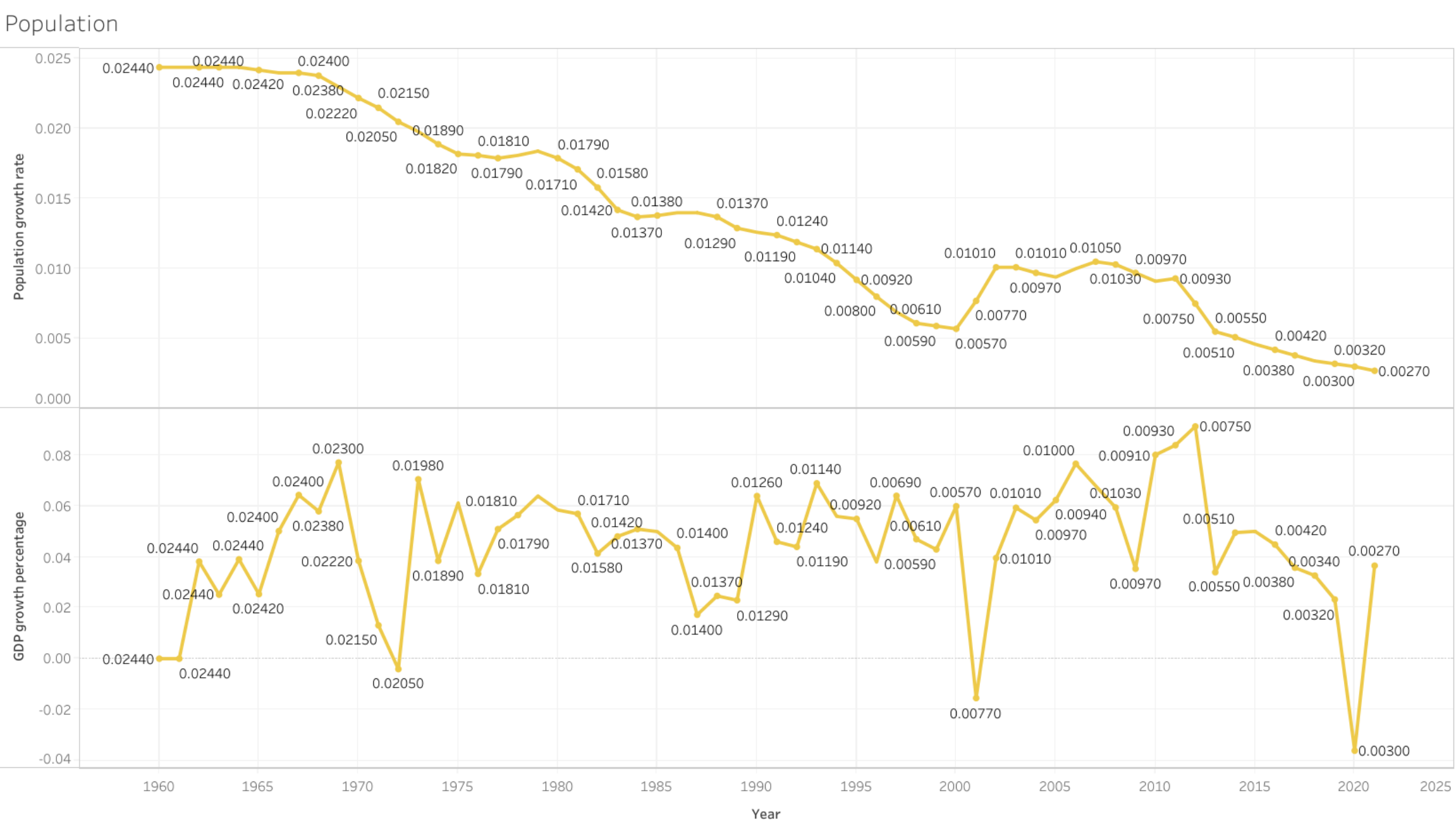


# GNI Growth Vs GNI Per Capita

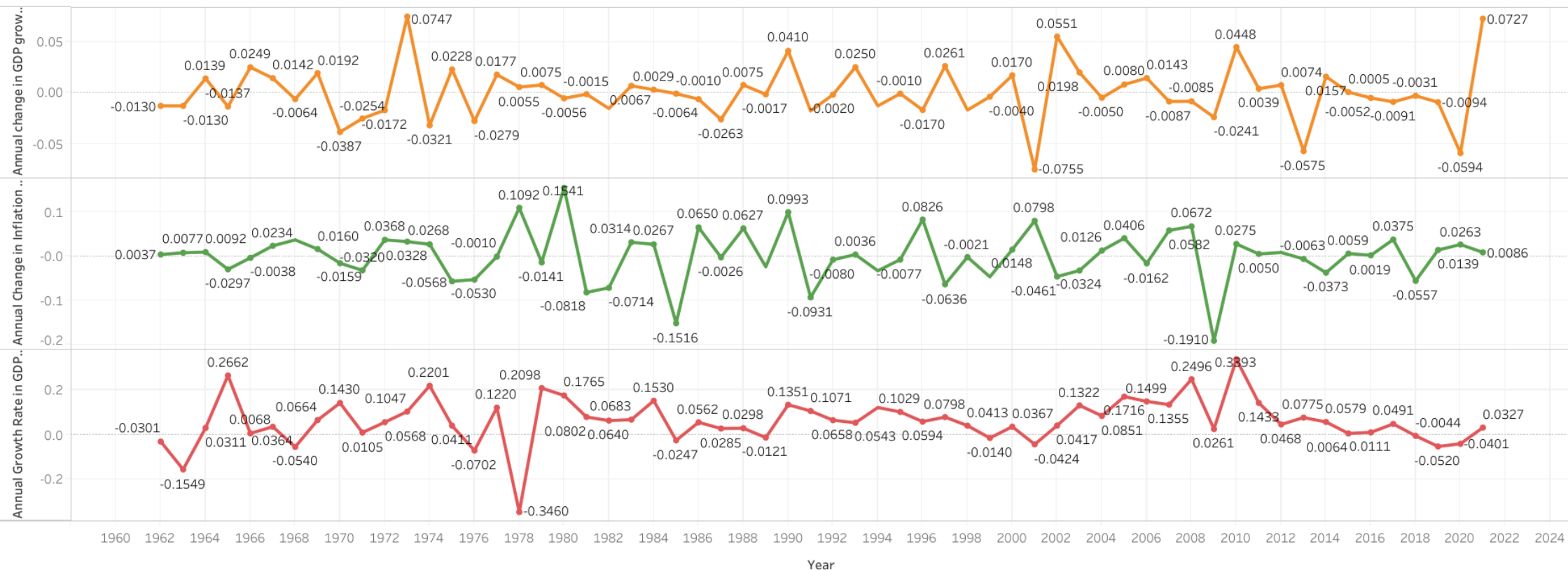


# Inflation Rate





Annual change rate



# Sri Lanka Economy	Abc Sri Lanka Economy	# Sri Lanka Economy	Abc Sri Lanka Economy	# Sri Lanka Economy	# Sri Lanka Eco
Year	Population	Population growth rate	GDP	GDP growth percentage	Annual ch
2021	2,17,73,441	0.0027000	\$84.52B	0.036600	
2020	2,17,15,079	0.0030000	\$80.97B	-0.036200	
2019	2,16,49,664	0.0032000	\$83.90B	0.023300	
2018	2,15,80,710	0.0034000	\$87.96B	0.032700	
2017	2,15,06,813	0.0038000	\$87.43B	0.035800	
2016	2,14,25,494	0.0042000	\$82.40B	0.044900	
2015	2,13,36,697	0.0046000	\$80.60B	0.050100	
2014	2,12,39,457	0.0051000	\$79.36B	0.049600	
2013	2,11,31,756	0.0055000	\$74.32B	0.034000	
2012	2,10,17,147	0.0075000	\$68.43B	0.091400	
2011	2,08,59,743	0.0093000	\$65.29B	0.084000	
2010	2,06,68,557	0.0091000	\$56.73B	0.080200	
2009	2,04,82,477	0.0097000	\$42.07B	0.035400	
2008	2,02,85,643	0.0103000	\$40.71B	0.059500	

Sri Lanka Economy

Type	Field Name	Phys...	Rem...
#	Year	Sri La...	Year
Abc	Population	Sri La...	Popul...
#	Population growth rate	Sri La...	Popul...
Abc	GDP	Sri La...	GDP
#	GDP growth percentage	Sri La...	GDP g...
#	Annual change in GDP growth	Sri La...	Annua...
#	GDP Per Capita	Sri La...	GDP P...
#	Annual Growth Rate in GDP Per Ca...	Sri La...	Annua...
Abc	GNI	Sri La...	GNI
#	GNI Growth Rate	Sri La...	GNI G...
#	GNI Per Capita	Sri La...	GNI P...