

Credit Card Transaction Report

Revenue

55M

Transaction
Amount

45M

Total Interest

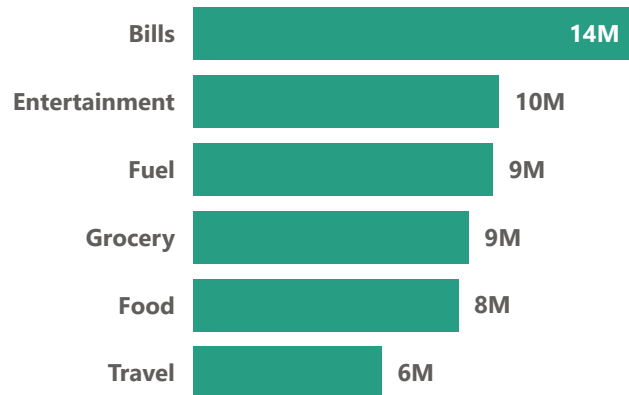
8M

Total Count

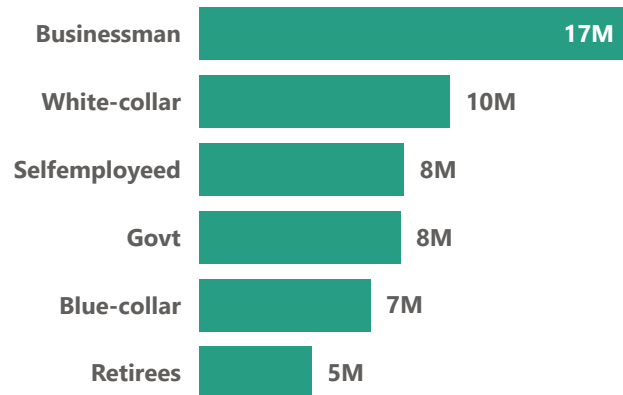
656K

Card_Category	Sum of Revenue	Sum of Total_Trans_Amt	Sum of Interest_Earned
Blue	46139398	36957875	6495888
Gold	2454072	2024078	373784
Platinum	1135608	953314	161629
Silver	5586332	4586746	812081
Total	55315410	44522013	7843382

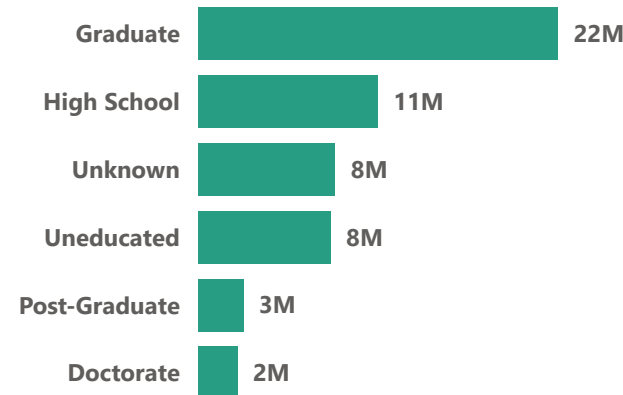
Revenue by Expenditure type



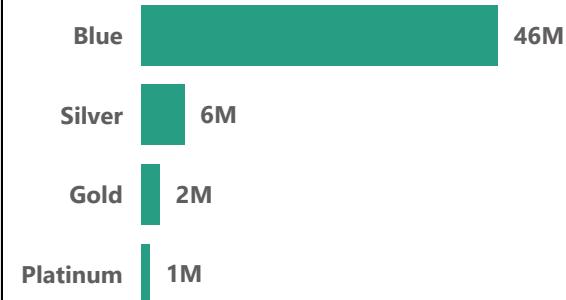
Revenue by Customer Job



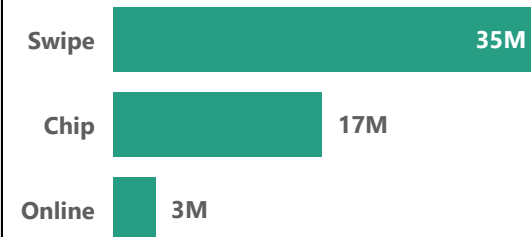
Revenue by Education Level




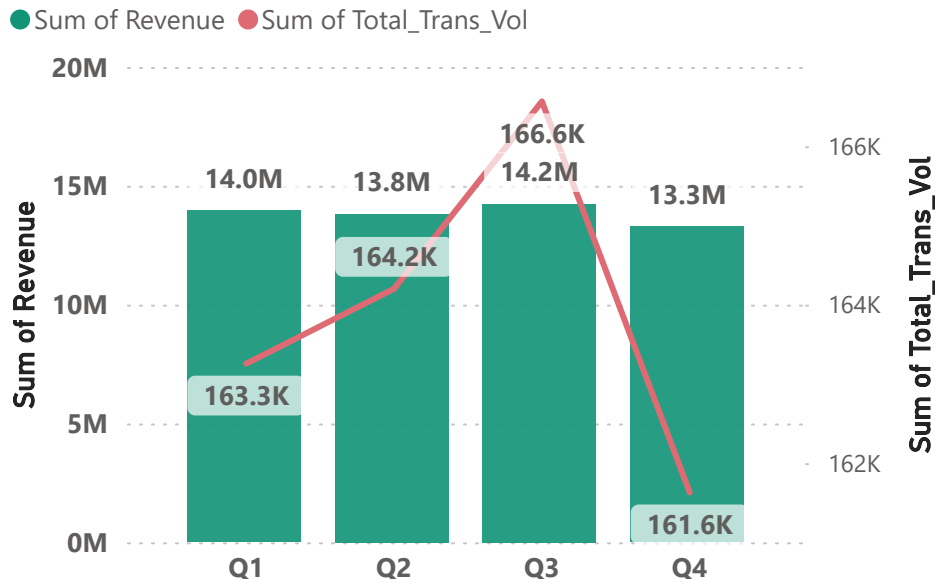
Revenue by Card Category



Revenue by Use Chip



QTR Revenue and Total Trans Count



Week_Start_Date

All

F

M

Mediam

Low

High

Silver

Blue

Gold

Platinum

Credit Card Customer Report

Revenue

55M

Income

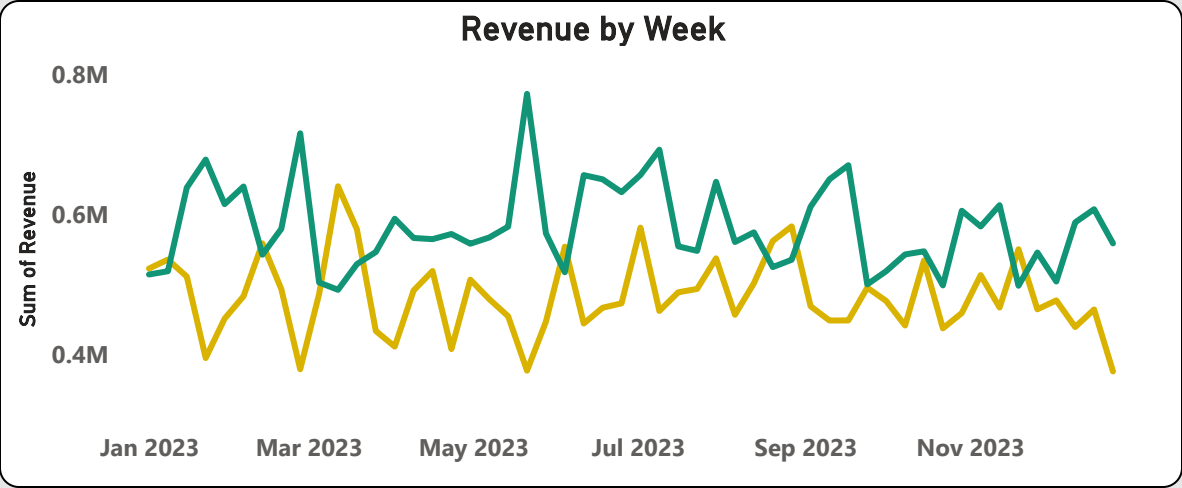
576M

Total Interest

8M

CSS

3.19



Q4

Q3

Q2

Q1

Week_Start_Date

All

Swipe

Online

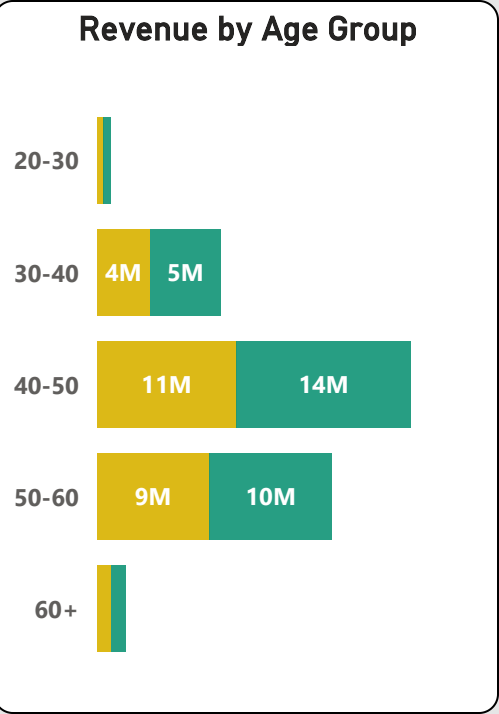
Chip

Silver

Blue

Gold

Platinum



M

F

30M

25M

Customer_Job	Sum of Revenue	Sum of Interest_Earned	Sum of Income
Blue-collar	6904279	952801	72262158
Businessman	17387832	2539390	186959919
Govt	8111701	1160016	88773989
Retirees	4535184	630359	48675030
Selfemployeed	8261758	1119742	75313288
White-collar	10114656	1441074	103930055
Total	55315410	7843382	575914439

