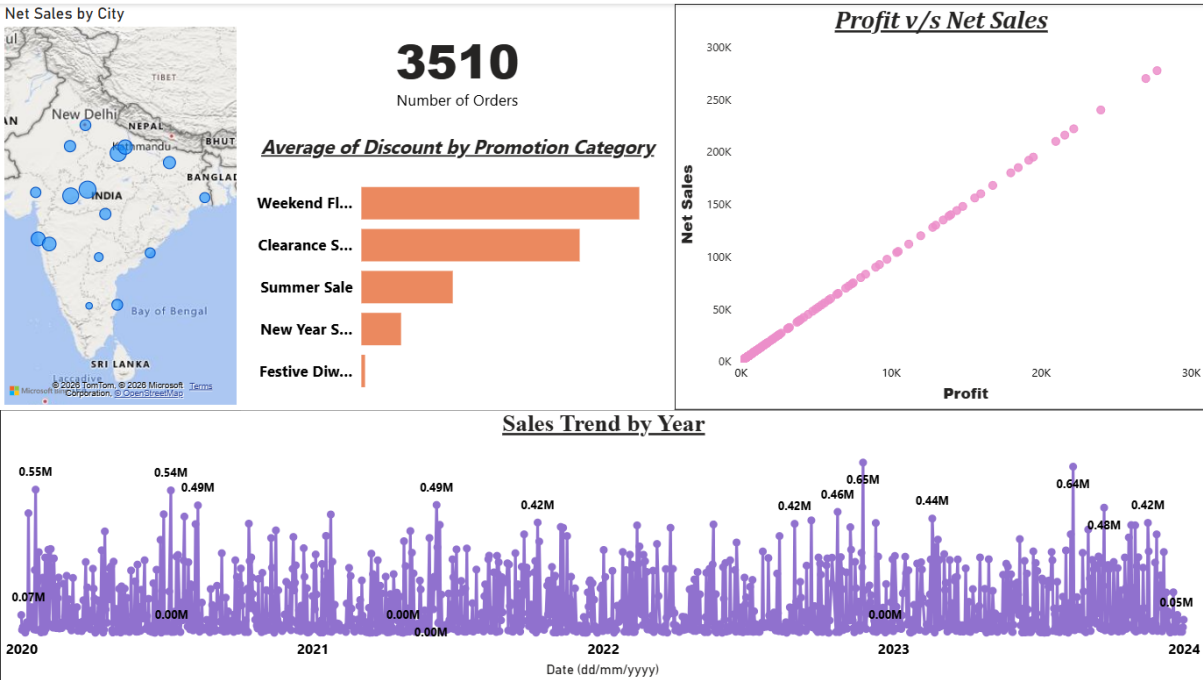
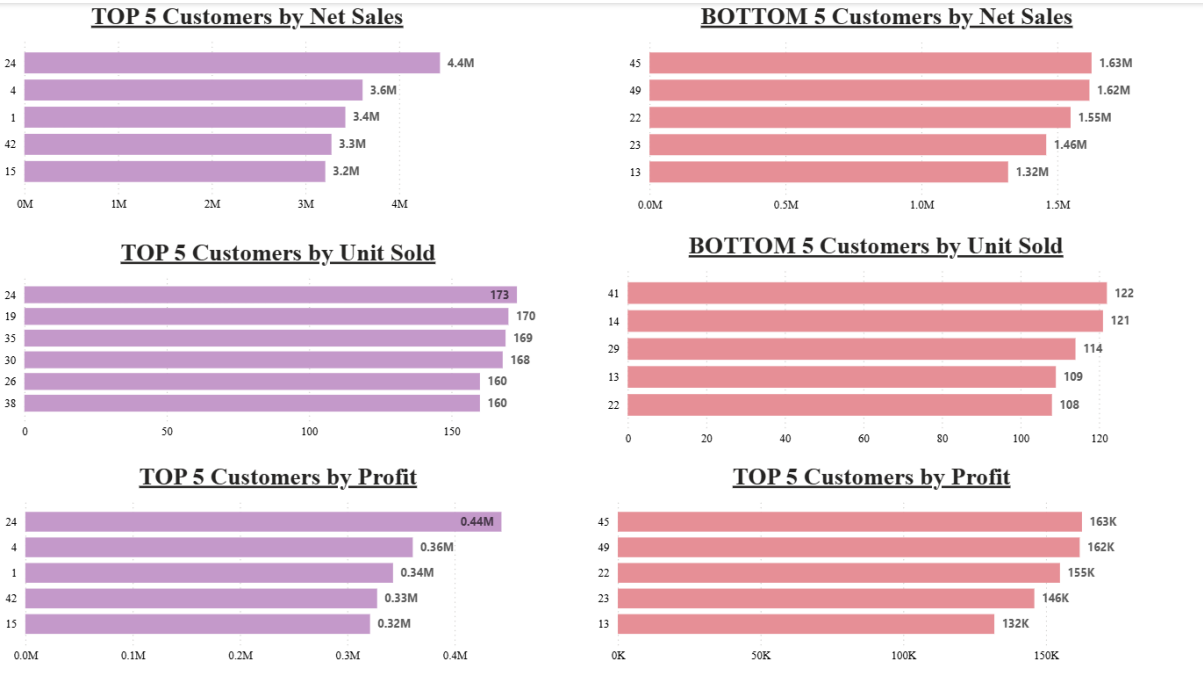


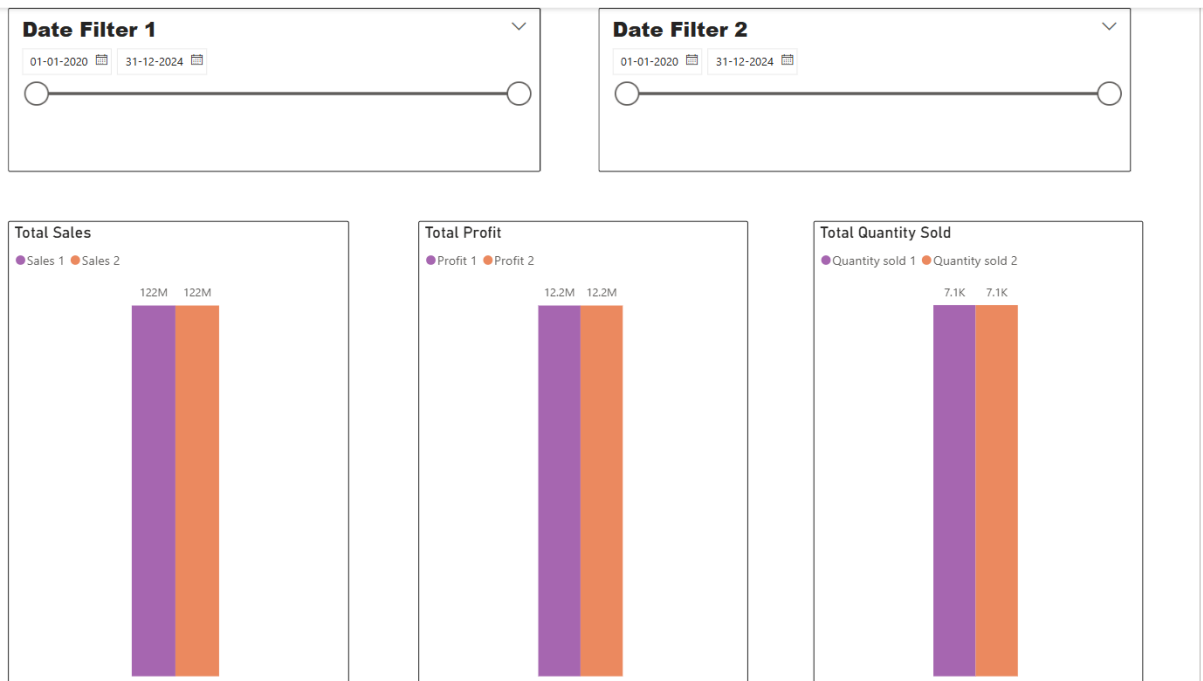
# OverView of the Sales Data :



# Top/Bottom Analysis :



# Comparision with Last Year :



# Filtering whole Data :

Date

All

Customer Name

All

Product Name

All

Promotion Name

All

CustomerID	Order Id	Product ID	PromotionID	Date (dd/mm/yyyy)	Discount Percentage	Discount Value	Net Sales	Sum of Price Per Unit (INR)	Sum of Profit	Total sales	Units Sold
1	29	P018	0	30 January 2020	0	0.00	2,299.00	2299	229.90	2299	1
1	59	P011	0	11 February 2020	0	0.00	4,497.00	1499	449.70	4497	3
1	87	P010	0	28 February 2020	0	0.00	4,398.00	2199	439.80	4398	2
1	160	P017	0	07 March 2020	0	0.00	20,998.00	10499	2,099.80	20998	2
1	207	P012	0	17 March 2020	0	0.00	5,998.00	2999	599.80	5998	2
1	222	P002	PR001	20 April 2020	20	13,999.80	55,999.20	69999	5,599.92	69999	1
1	268	P010	PR001	30 April 2020	20	879.60	3,518.40	2199	351.84	4398	2
1	310	P020	PR001	02 May 2020	20	5,199.60	20,798.40	12999	2,079.84	25998	2
1	424	P020	PR001	22 May 2020	20	2,599.80	10,399.20	12999	1,039.92	12999	1
1	435	P003	0	01 June 2020	0	0.00	89,999.00	89999	8,999.90	89999	1
1	496	P013	0	02 June 2020	0	0.00	47,997.00	15999	4,799.70	47997	3
1	506	P011	0	15 June 2020	0	0.00	4,497.00	1499	449.70	4497	3
1	553	P011	0	24 June 2020	0	0.00	4,497.00	1499	449.70	4497	3
1	561	P009	0	28 June 2020	0	0.00	10,497.00	3499	1,049.70	10497	3
1	752	P030	PR004	18 July 2020	50	199.50	199.50	399	19.95	399	1
1	788	P008	0	30 July 2020	0	0.00	10,998.00	5499	1,099.80	10998	2
1	811	P020	0	01 September 2020	0	0.00	12,999.00	12999	1,299.90	12999	1
1	820	P001	0	22 October 2020	0	0.00	79,999.00	79999	7,999.90	79999	1
1	882	P016	0	07 November 2020	0	0.00	24,999.00	24999	2,499.90	24999	1
1	894	P003	0	08 December 2020	0	0.00	89,999.00	89999	8,999.90	89999	1
Total							61861040	1,22,30,791.26			