

## MEASURES

**sales** \$61,626.00  
**table served** 5370  
**Dishes Served** 12234  
**Sales Per Order** \$11.48  
**Items Per Order** 2.28

\$61,626.00  
TOTAL SALE

5370  
table served

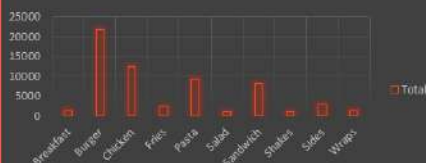
12234  
Dish served

\$11.48  
per order

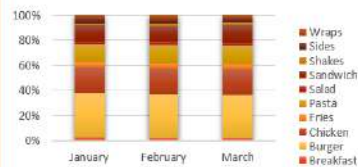
2.28  
Item per od.

## SLICERS

REVENUE DISTRIBUTION BY CATEGORY



REVENUE ON MONTH



ORDER AS PER HOURS



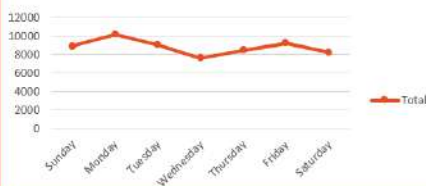
order\_date

All Periods DAYS

DEC 2023

1	2	3	4	5	6	7	8	9
---	---	---	---	---	---	---	---	---

REVENUE AS PER WEEK DAYS

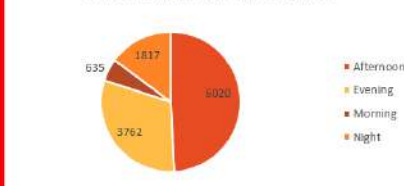


Sum of Menu Items.price

TOP 5 ITEMS ON REVENUE



ORDER BASED ON TIME PERIOD



Hour

10	11
12	13
14	15
16	17
18	19
20	21
22	23