



# Presence Insights

91.8%

present days %

10.0%

WFH %

1.10%

SL %

Apr 22

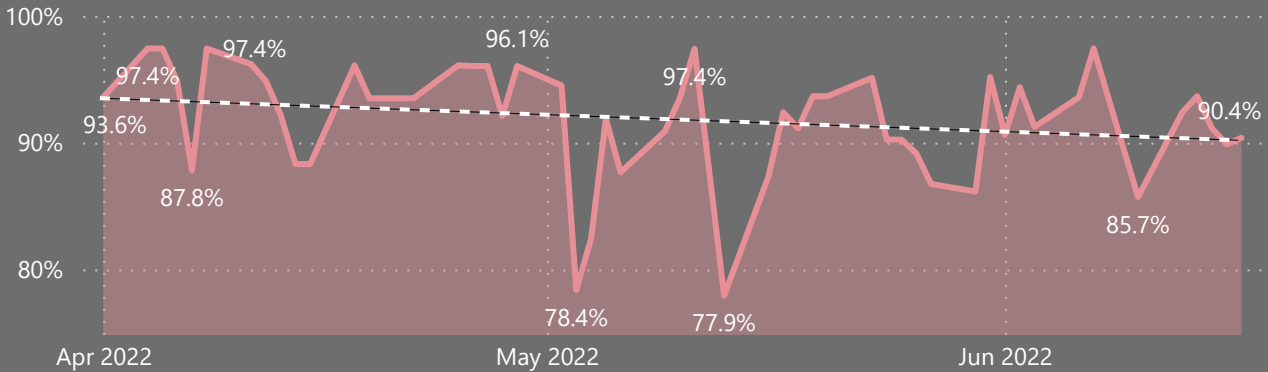
May 22

Jun 22

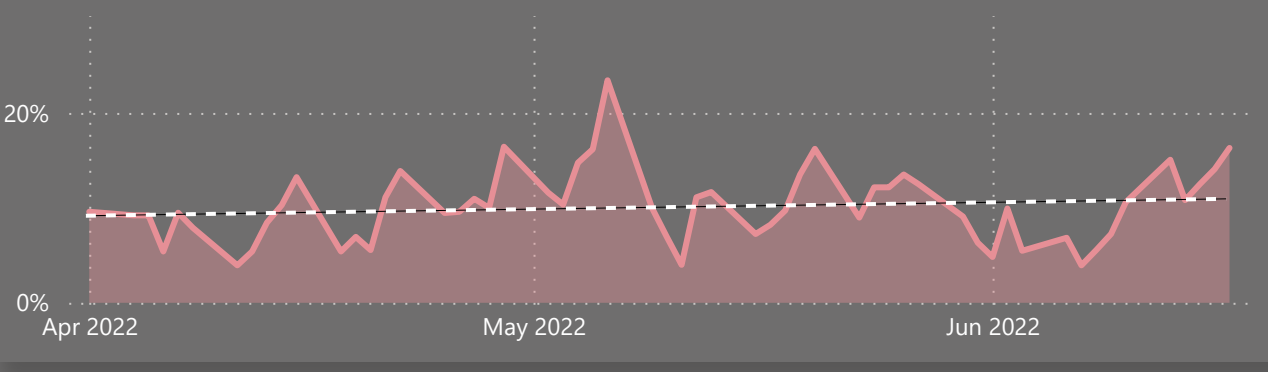
Name	present days %	WFH %	SL %
Aditya Walls	93.3%	7.1%	0.00%
Adriel Pace	98.2%	5.5%	0.00%
Adyson Moyer	98.2%	10.9%	0.00%
Alexander Davenport	100.0%	100.0%	0.00%
Alyson Huber	100.0%	0.0%	0.00%
Ana Little	76.4%	0.0%	1.82%
Andrew Cummings	95.2%	40.0%	0.00%
April Ayers	96.4%	0.0%	1.79%
Athena Rios	90.0%	7.4%	0.00%
Ayanna Atkins	58.9%	9.1%	10.71%
Bo Cordova	83.9%	23.4%	1.79%
Boston Morse	96.4%	0.0%	0.00%
Briley Orr	92.9%	5.8%	0.00%
Cason David	92.9%	1.9%	2.68%
Total	91.8%	10.0%	1.10%

Name	1 April 2022	4 April 2022	5 April 2022
Aditya Walls			
Adriel Pace	P	P	P
Adyson Moyer	P	P	P
Alexander Davenport			
Alyson Huber			
Ana Little	P	P	HPL
Andrew Cummings	P	P	P
April Ayers	P	P	P
Athena Rios			
Ayanna Atkins	WFH	P	P
Bo Cordova	P	P	P
Boston Morse	P	P	P
Total	HML	HPL	HPL

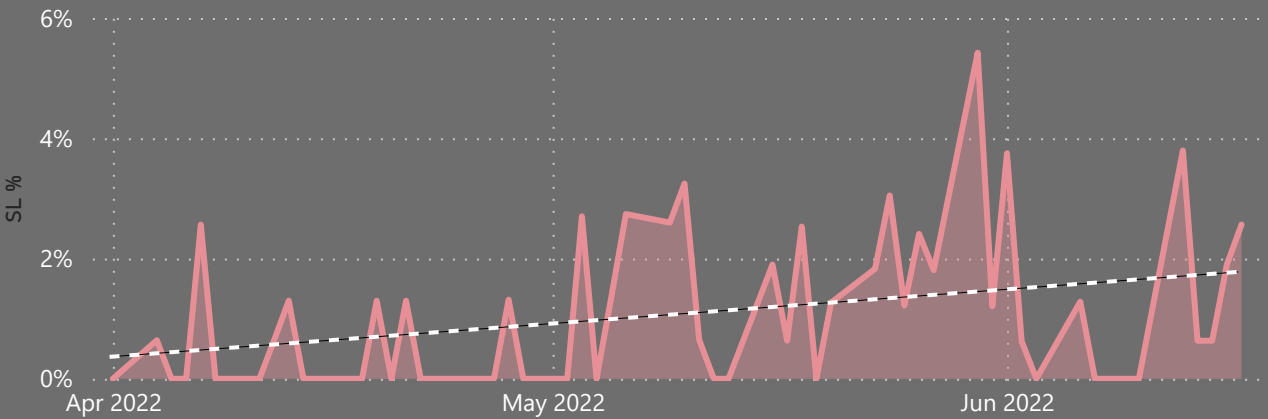
present days % by Date



WFH % by Date



SL % by Date



Day of Week present days %

Fri	90.2%
Mon	93.2%
Thu	90.7%
Tue	93.0%
Wed	92.1%
Total	91.8%

Day of Week SL %

Fri	0.70%
Mon	1.62%
Thu	1.05%
Tue	1.22%
Wed	0.93%
Total	1.10%

Day of Week WFH %

Fri	13.0%
Mon	8.8%
Thu	11.5%
Tue	8.1%
Wed	8.4%
Total	10.0%