





AtliQ Hospitality Dashboard



Filter by City

All

Filter by room class

All

Filter by room class

All

May 22

Jun 22

Jul 22

W 19

W 20

W 21

W 22

W 23

W 24

W 25

W 26

W 27

W 28

W 29

W 30

W 31

Revenue

1.69bn

↑ 0.2%

RevPar

7,337

↑ 0.2%

DSRN

2528

↑ 0.2%

Occupancy %

57.8%

↑ 0.0%

ADR

12.70K

↑ 0.2%

Realisation

70.1%

↓ -0.0%

% values in bottom are Week on Week

Day Type

RevPAR

Occupancy %

ADR

Realisation %

Weekday

7,083

55.8%

12,682

69.9%

Weekend

7,972

62.6%

12,725

70.6%

Total

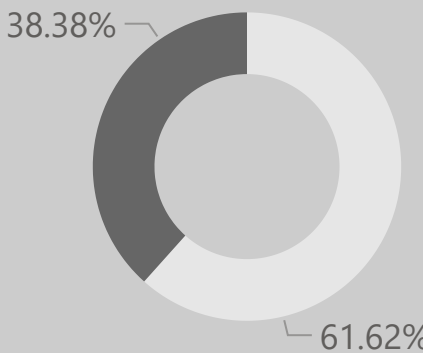
7,337

57.8%

12,696

70.1%

% Revenue by category

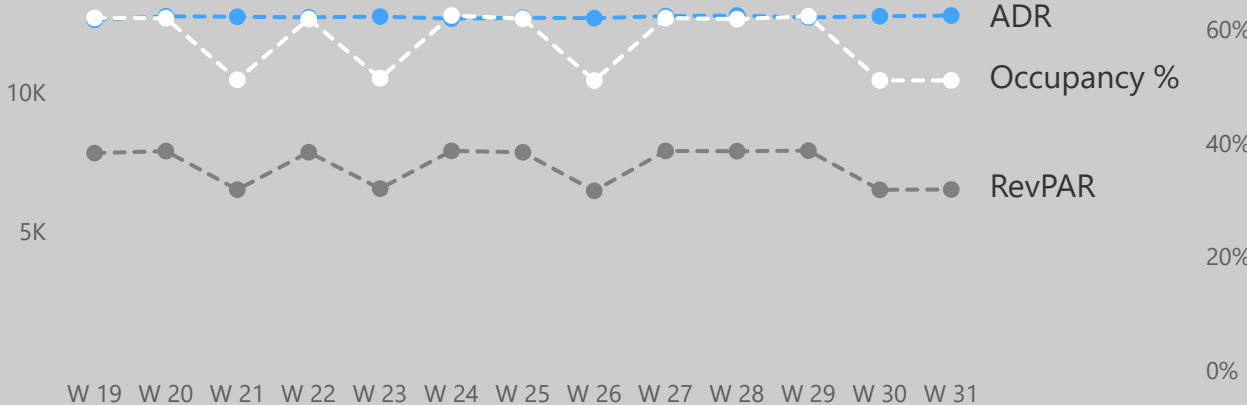


category

● Luxury

● Business

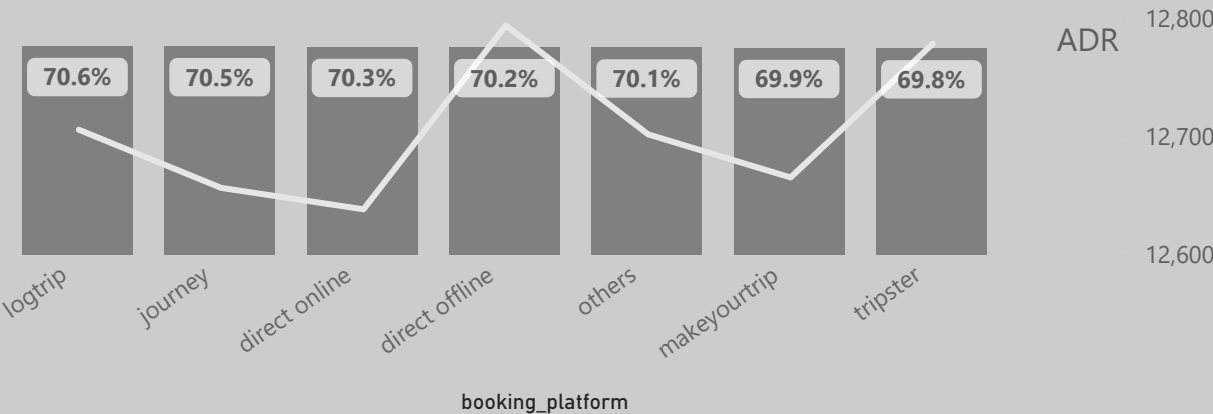
Trend by Key Metrics



Property by Key Metrics

property_id	property_name	city	Revenue	Total Bookings	RevPAR	Occupancy %	ADR	DSRN	DBRN	DURN	Realisation %	Cancellation %	Average Rating
19558	Atliq Grands	Bangalore	54M	4316	5,527	44.3%	12,468	107	47	33	70.1%	24.5%	2.37
17564	Atliq Seasons	Mumbai	65M	3934	7,397	44.6%	16,597	97	43	31	70.6%	24.8%	2.30
18559	Atliq Exotica	Hyderabad	47M	5192	4,061	44.6%	9,111	128	57	40	70.6%	24.3%	2.33
17562	Atliq Bay	Mumbai	51M	3388	6,803	44.9%	15,167	83	37	26	69.6%	25.4%	2.37
18563	Atliq Palace	Hyderabad	44M	4669	5,014	52.9%	9,480	97	51	36	69.6%	26.0%	3.07
17560	Atliq City	Mumbai	87M	5940	7,763	53.1%	14,629	123	65	45	69.5%	25.1%	3.04
19561	Atliq Blu	Bangalore	72M	5669	6,774	53.2%	12,722	117	62	43	69.8%	24.6%	3.08
18558	Atliq	Hyderabad	46M	4420	5,514	53.4%	10,331	91	49	34	69.7%	25.1%	3.06
Total			1688M	132939	7,337	57.8%	12,696	2528	1461	1025	70.1%	24.8%	3.62

Realisation % and ADR by Platform



RevPAR - Revenue per available room | DSRN - Daily sellable room nights | ADR - Average Daily Rate | DBRN - Daily Booked Room Nights | DURN -



Filter

Filter by p... ▾

All ▾

Filter by ... ▾

All ▾

Filter by ... ▾

All ▾

Filter by ... ▾

All ▾

AtliQ Hospitality Dashboard



Revenue
1.69bn

Occupancy %
57.8%

Average Rating
3.62

May 22

Jun 22

Jul 22

W
19

W
20

W
21

W
22

W
23

W
24

W
25

W
26

W
27

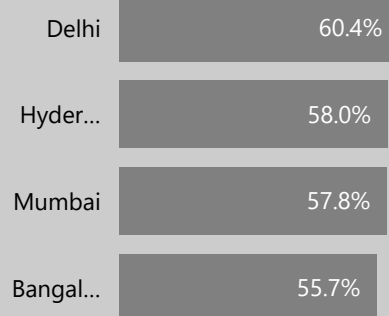
W
28

W
29

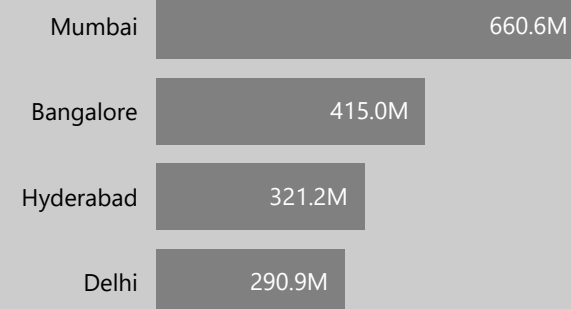
W
30

W
31


Occupancy % by city



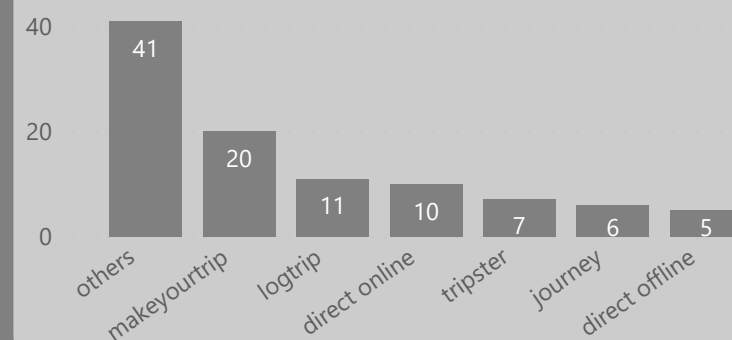
Revenue by city



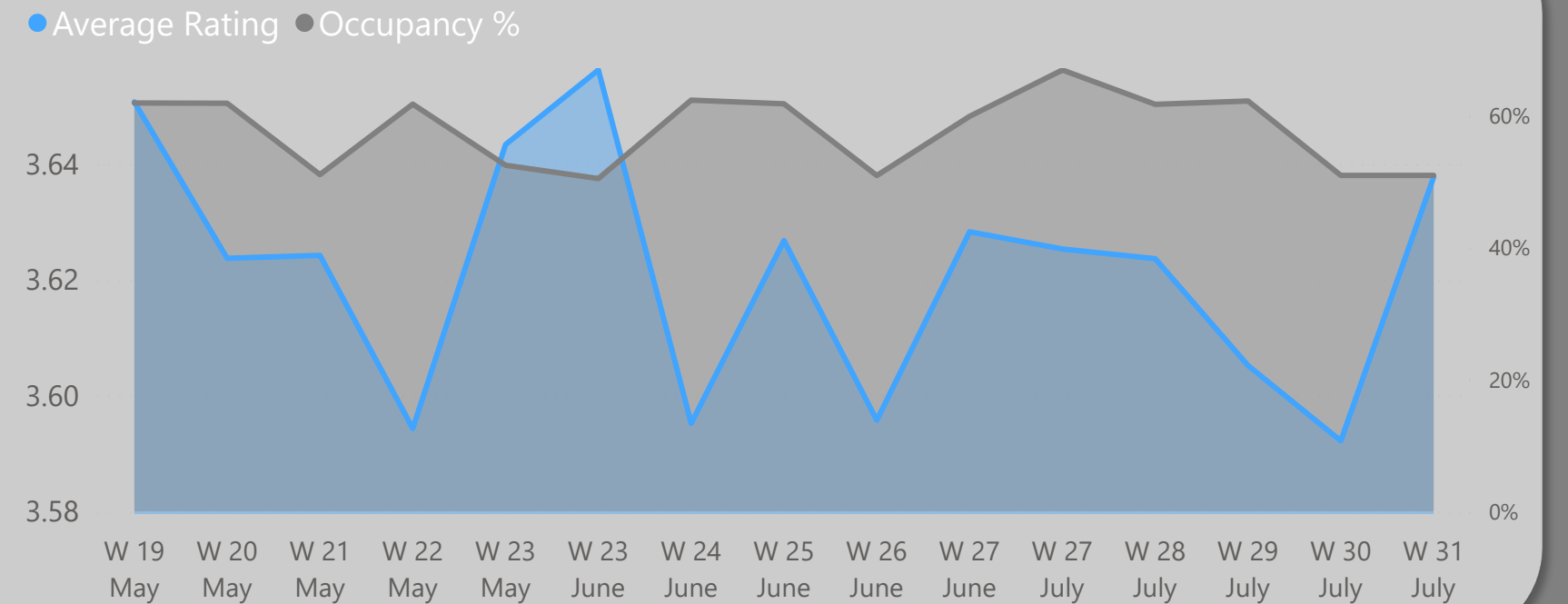
Average Rating by city



Booking % by Platform



Average Rating and Occupancy % by week no and Month



Property by Key Metrics

propert y_id	property_ name	city	Revenue	Total Bookin gs	RevPA R	Occup ancy %	ADR	DSRN	DBRN	DURN	Re tic
16558	Atliq Grands	Delhi	36M	3114	7,525	65.8%	11,436	52	34	24	
16559	Atliq Exotica	Mumbai	117M	7251	10,629	65.9%	16,141	121	80	56	
16560	Atliq City	Delhi	54M	4635	6,281	53.6%	11,714	95	51	36	
16561	Atliq Blu	Delhi	57M	4362	8,612	65.7%	13,115	73	48	33	
16562	Atliq Bay	Delhi	56M	4762	6,254	53.4%	11,712	98	52	36	
16563	Atliq Palace	Delhi	88M	7054	8,269	66.3%	12,480	117	78	54	
17558	Atliq Grands	Mumbai	74M	4975	7,953	53.6%	14,839	102	55	38	
17559	Atliq Exotica	Mumbai	93M	6074	10,107	66.1%	15,293	101	67	47	
17560	Atliq City	Mumbai	87M	5940	7,763	53.1%	14,629	123	65	45	
Total			1688M	132939	7,337	57.8%	12,696	2528	1461	1025	

AtliQ Hospitality Dashboard



Filters

Filter by pro...

All

Filter by City

All

Filter by Sta...

All

Filter by Mo...

All

Total Bookings

133K

No Show%

5.02%

Cancellation %

24.8%

occupancy%

57.8%

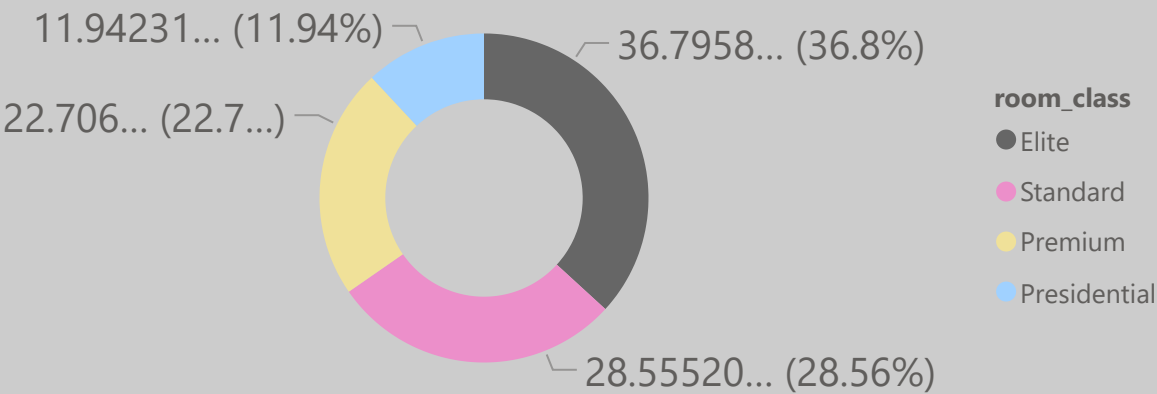
May 22

Jun 22

Jul 22

W 19 W 20 W 21 W 22 W 23 W 24 W 25 W 26 W 27 W 28 W 29 W 30 W 31

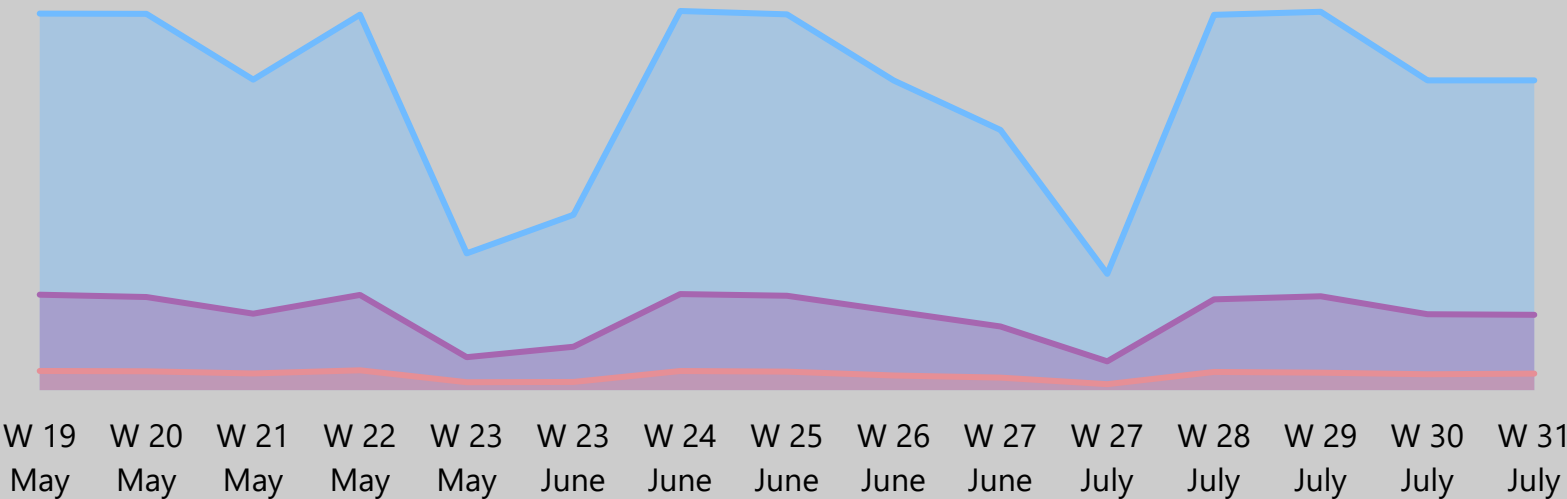
Booking % by Room class



Booking by Platform



Total Successful Bookings Total cancelled bookings Total no show bookings



Property by Key Metrics

property_id	property_name	city	Total Bookings	Occupancy %	Cancellation %	Average Rating	R
16559	Atliq Exotica	Mumbai	7251	65.9%	24.6%	4.32	1
17563	Atliq Palace	Mumbai	6259	66.1%	24.4%	4.29	1
17559	Atliq Exotica	Mumbai	6074	66.1%	24.0%	4.32	
16563	Atliq Palace	Delhi	7054	66.3%	25.2%	4.27	
17560	Atliq City	Mumbai	5940	53.1%	25.1%	3.04	
19562	Atliq Bay	Bangalore	5736	65.7%	24.3%	4.28	
19560	Atliq City	Bangalore	5904	65.5%	26.5%	4.28	
17558	Atliq Grands	Mumbai	4975	53.6%	25.7%	3.05	
17561	Atliq Blu	Mumbai	5120	66.2%	24.4%	4.30	
19561	Atliq Blu	Bangalore	5669	53.2%	24.6%	3.08	
18562	Atliq Bay	Hyderabad	7246	65.8%	24.7%	4.31	
19563	Atliq Palace	Bangalore	5347	53.4%	25.4%	3.02	
17564	Atliq Seasons	Mumbai	3934	44.6%	24.8%	2.30	
18560	Atliq City	Hyderabad	6553	66.1%	24.1%	4.26	
19559	Atliq Exotica	Bangalore	4645	53.7%	24.5%	3.04	
16561	Atliq Blu	Delhi	4362	65.7%	25.6%	4.28	
16562	Atliq Bay	Delhi	4762	53.4%	25.2%	3.07	
18561	Atliq Blu	Hyderabad	6374	65.5%	24.3%	4.25	
16560	Atliq City	Delhi	4635	53.6%	24.0%	3.01	
19558	Atliq Grands	Bangalore	4316	44.3%	24.5%	2.37	