

EMPLOYEE REPORT - HR DASHBOARD

Active Employee

1233

Attrition Rate

16.12

Average Age

36.92

Total Employee

1470


Attrition Count

237


Employee Gender Distribution



882



Male

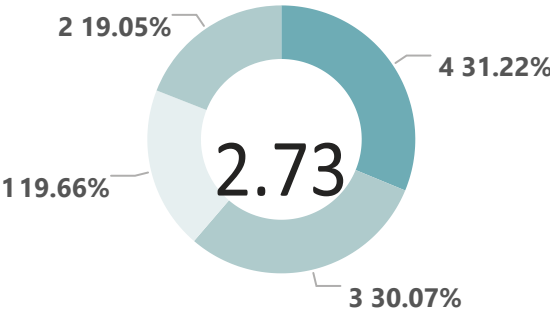


Female



588

Job satisfaction rating



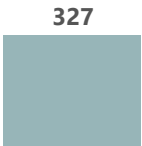
Marital Status



Married



Single

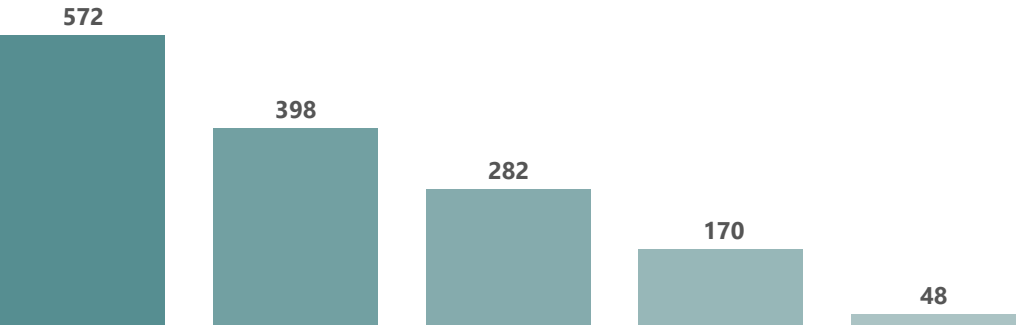


Divorced

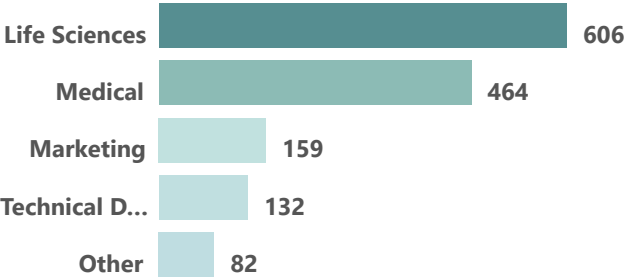
HOME

Employee

Employee EducationLevel



Employee EducationField



Employee Distribution

Power BI Desktop



Female



Male

Active Employee

1233

Attrition Rate

16.12

Average Age

36.92

Total Employee

1470

Attrition Count

237

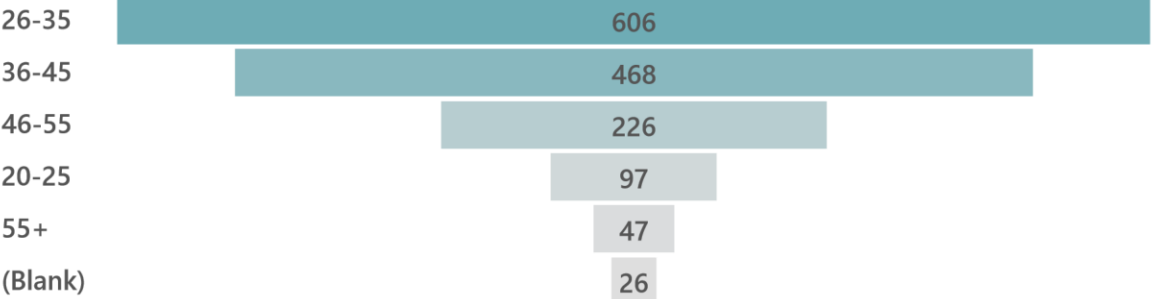
Department

☐ Research & Development

☐ Sales

☐ Human Resources

Employee Age group

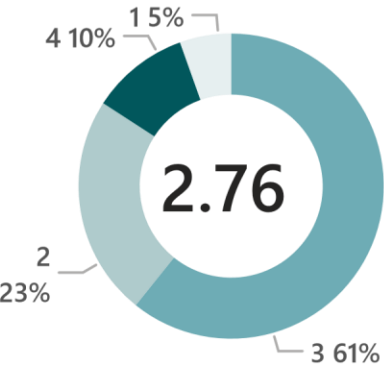


JobRole

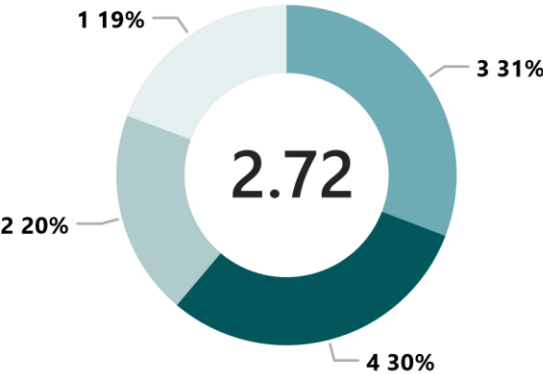
Sum of EmployeeCount

Healthcare Representative	131
Human Resources	52
Laboratory Technician	259
Manager	102
Manufacturing Director	145
Research Director	80
Total	1470

Employee Work Life Balance



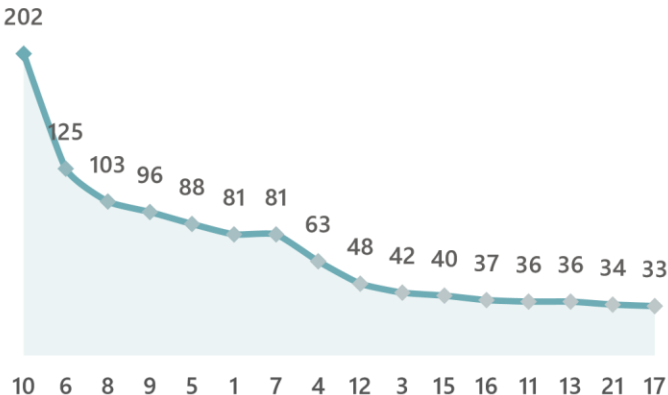
Employee Environment Satisfaction



Education Field

- ☐ Select all
- ☐ Human Resources
- ☐ Life Sciences
- ☐ Marketing
- ☐ Medical
- ☐ Other
- ☐ Technical Degree

Employee Total Working Years



Attrition

Power BI Desktop



Female



Male

Attrition rate

16.12

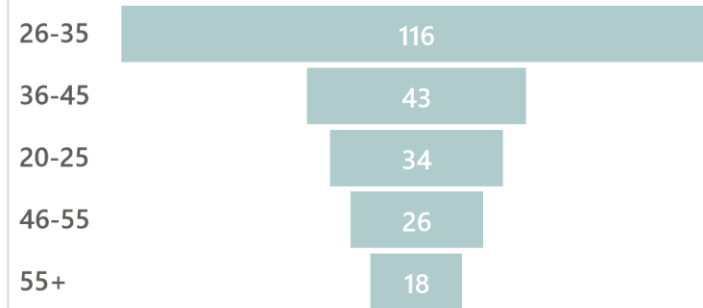
Total employee

1470

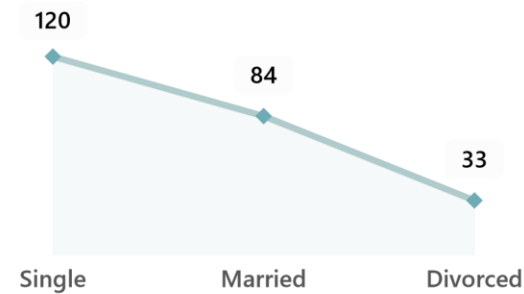
Attrition count

237

Age group Attrition

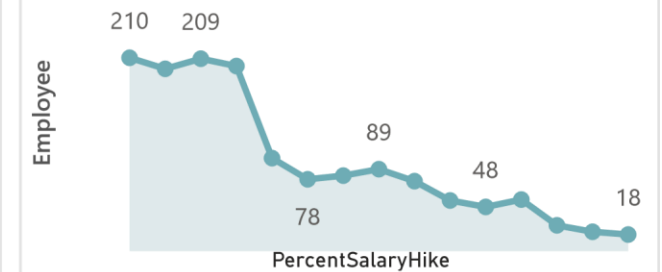


Marital status Attrition

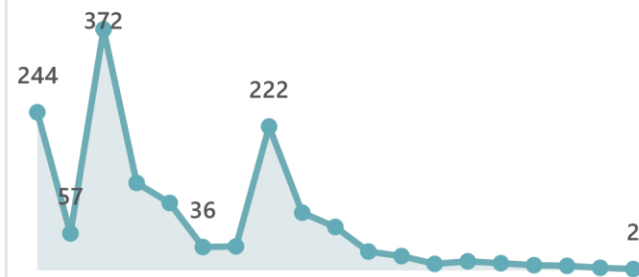


EducationField	Field_attrition
Technical Degree	32
Other	11
Medical	63
Marketing	35
Life Sciences	89
Human Resources	7

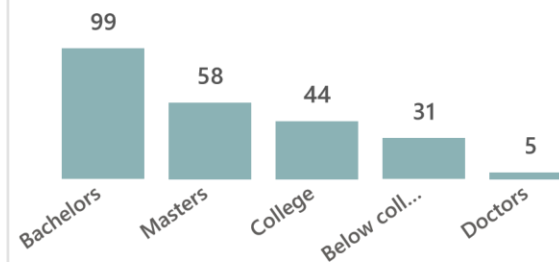
Total Employee by salary hike



Employee by years in current role



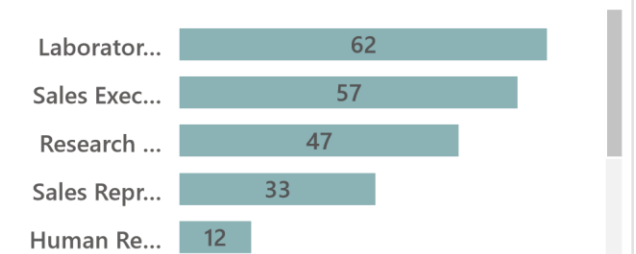
Attrition by Education level



Attrition by department



Attrition by Job Role



Years since last promotion of employee



Employee by Stock Option Level

