

\$1.20M
TOTAL SALES

3.9
AVERAGE RATINGS

8523
NO.OF ITEMS

\$141
AVERAGE SALES

Outlet Location Type
All

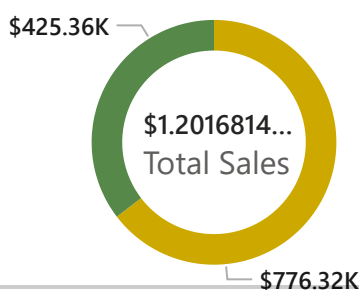
Outlet Size
All

Item Type
All

Total Sales Average sales no.of items Avg ratings

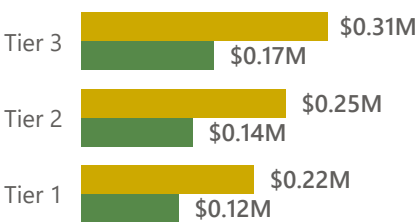
FAT CONTENT

Item F... Low Fat Regular

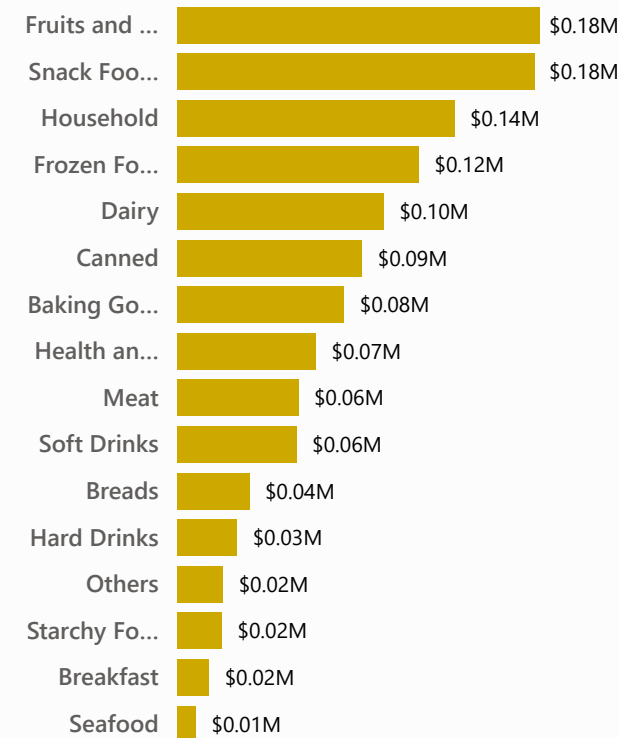


FAT BY OUTLET

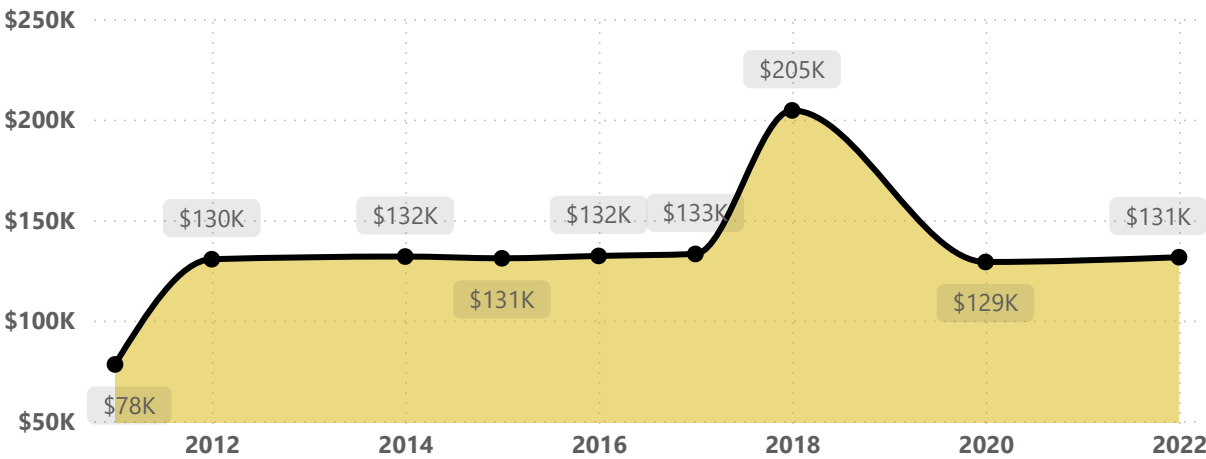
Low Fat Regular



ITEM TYPE

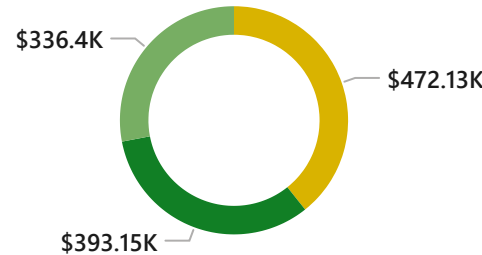


OUTLET ESTABLISHMENT

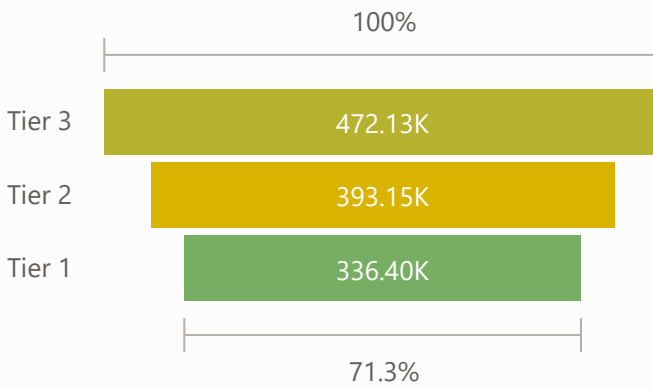


OUTLET SIZE

Outlet Lo... Tier 3 Tier 2 Tier 1



OUTLET LOCATION



Outlet Type	Total Sales	Average sales	Avg ratings	No.of items	Item Visibility
Supermarket Type3	\$130.7146746K	\$139.8017910160428	3.91	935	54.80
Supermarket Type2	\$131.4777764K	\$141.678638362069	3.93	928	56.62
Grocery Store	\$151.939149K	\$140.2946897506925	3.93	1083	113.57
Supermarket Type1	\$787.5498928K	\$141.2138950690335	3.92	5577	338.65