

Inventory Management Dashboard

77.33M

Value in Warehouse

303

Total products

289

Product due for reorder

4.03

Inventory Turnover ratio

Distribution of Annual revenue

ABC Class	X [Uniform demand]	Y [Variable Demand]
A [High Value]	170.00M	47.66M
B [Medium Value]	36.62M	27.75M
C [Less Value]	16.48M	13.25M

Distribution of Current stock

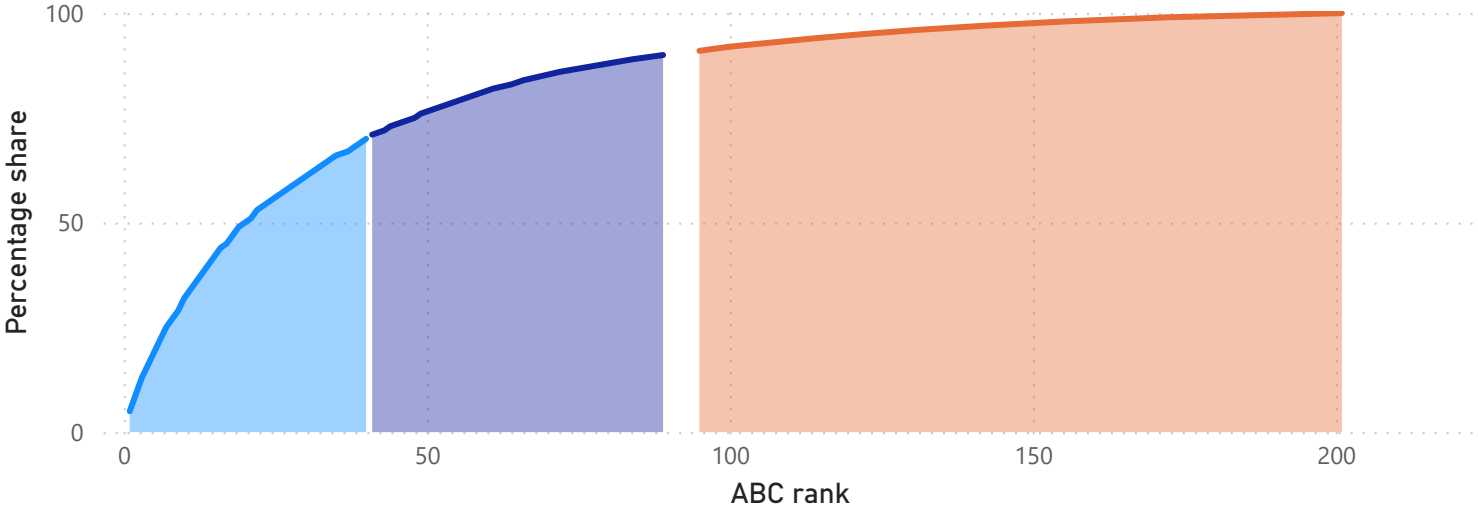
ABC Class	X [Uniform demand]	Y [Variable Demand]	Z [Uncertain Demand]
A [High Value]	22.74M	11.57M	
B [Medium Value]	7.20M	15.59M	
C [Less Value]	8.43M	11.75M	0.04M

Distribution of ITR

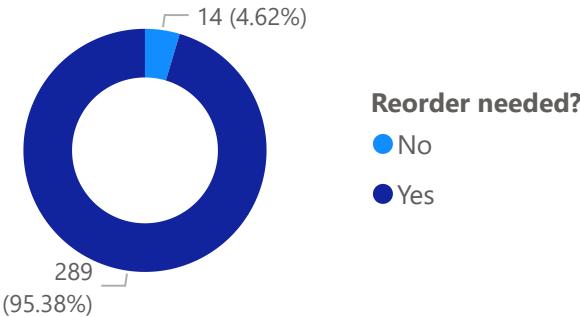
ABC Class	X [Uniform demand]	Y [Variable Demand]
A [High Value]	7.47	4.12
B [Medium Value]	5.09	1.78
C [Less Value]	1.96	1.13

Distribution of ABC

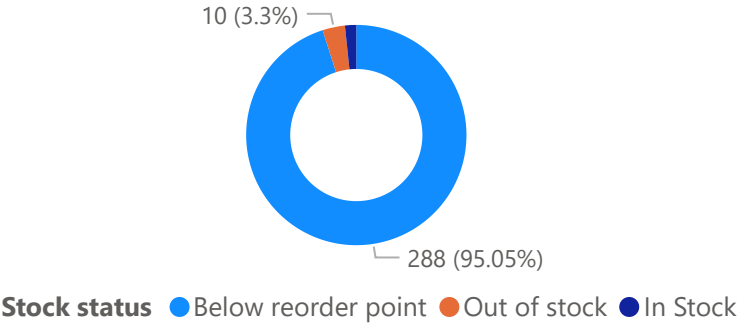
ABC Class ● A [High Value] ● B [Medium Value] ● C [Less Value]



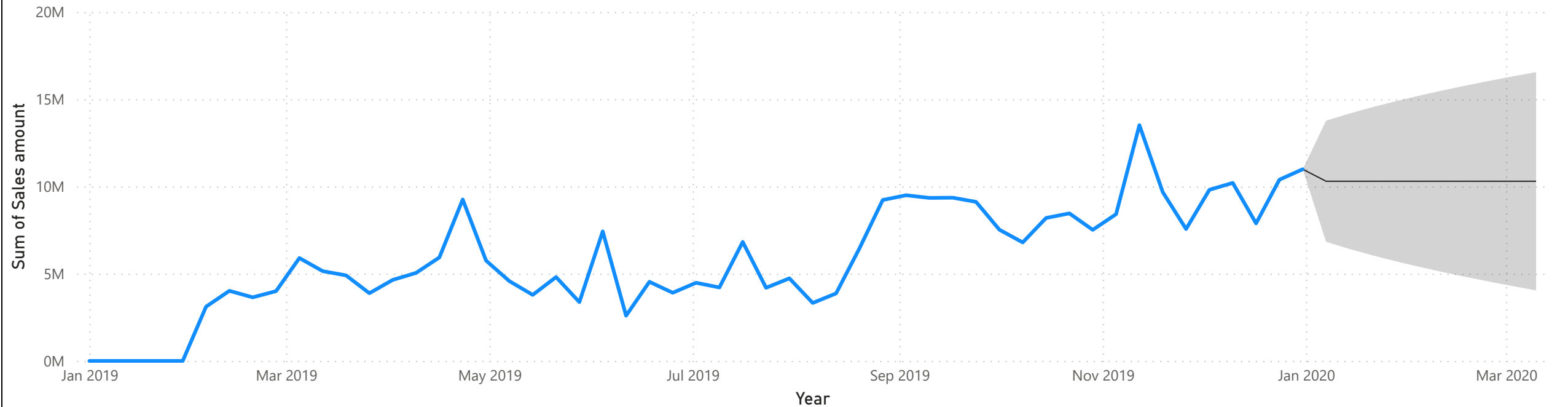
Reorder required?



Stock status



Revenue flow



Demand flow

