

Food & Beverage Sales Analysis Dashboard

Product Category

Drink

Food

Channel

Distributor

Online

Retail

Quarter

Qtr 1

Qtr 2

Qtr 3

Qtr 4

Total revenue

\$18M

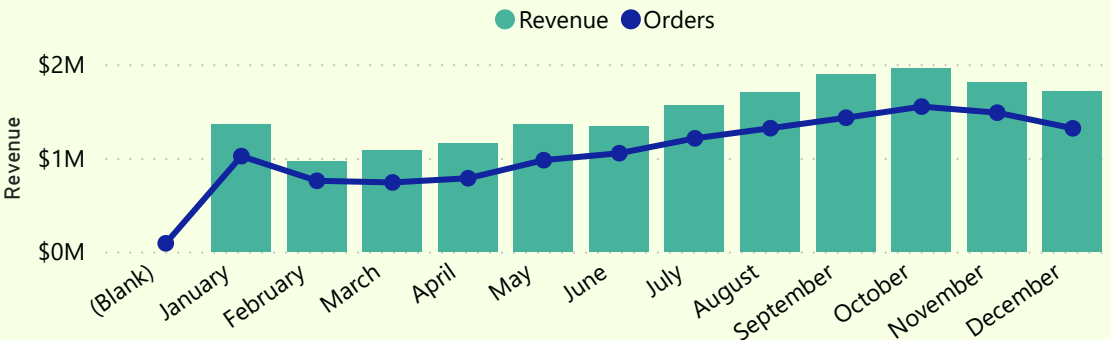
ATP

\$341

Total orders

52561

Revenue and Orders by Month

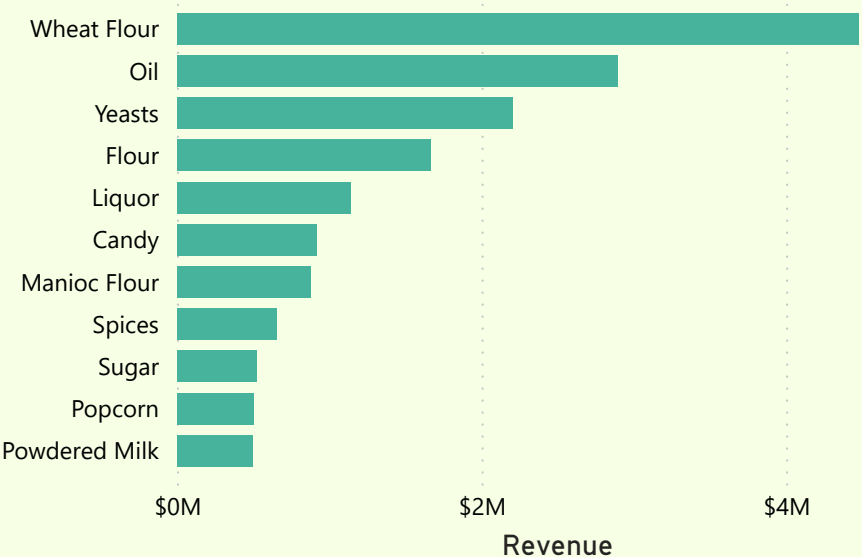


Revenue and Orders by Quarter

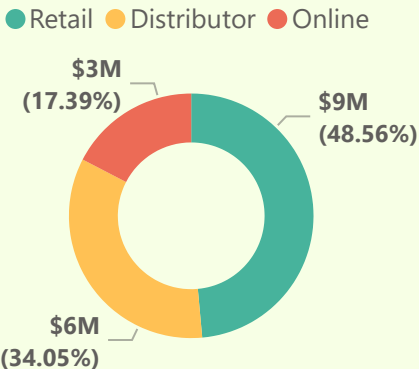


Salesperson	Orders	ATP	Revenue
Carla Ferreira	9570	\$492	\$47,07,403
Estevan Souza	1455	\$240	\$3,49,897
Felipe Goncalves	6285	\$267	\$16,76,337
Gustavo Barros	2497	\$266	\$6,64,172
Gustavo Gomes	6790	\$360	\$24,47,136
Isabella Sousa	1772	\$491	\$8,70,302
Julia Silva	2973	\$219	\$6,52,073
Julieta Gomes	99	\$263	\$26,054
Julio Lima	10022	\$329	\$33,01,482
Kaua Araujo	2429	\$338	\$8,21,425
Leonardo Cardoso	5901	\$272	\$16,07,712
Mateus Costa	2767	\$284	\$7,85,241

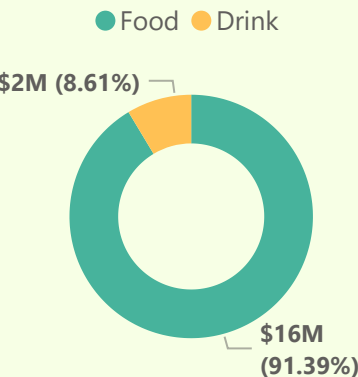
Revenue by ProductGroup



Revenue by Channel



Revenue by Product Category



Revenue by Product Category

