

Retail Store Analysis

\$8.68M

Sum of Total Sales

17M

Sum of Units Sold

3.17M

Sum of Operating Profit

36.31%

Average of Operating M...

Quarter

Qtr 1

Qtr 3

Qtr 2

Qtr 4

Month

January

February

March

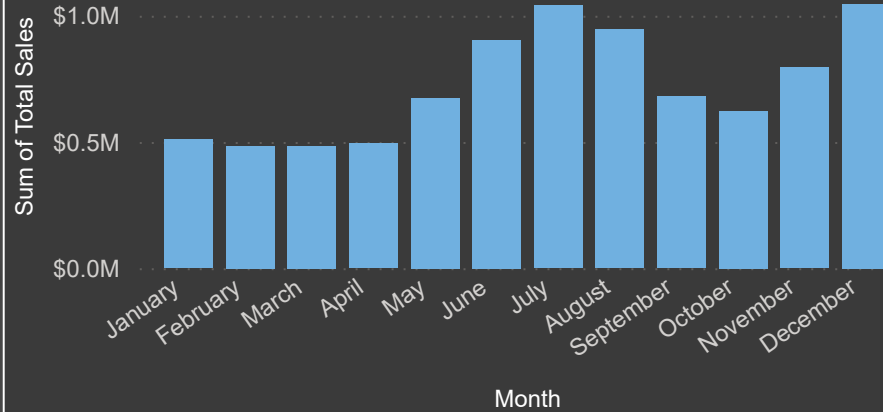
April

May

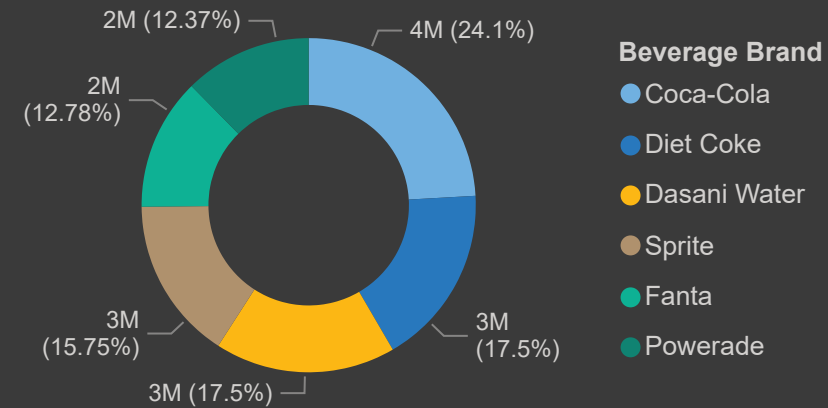
June

July

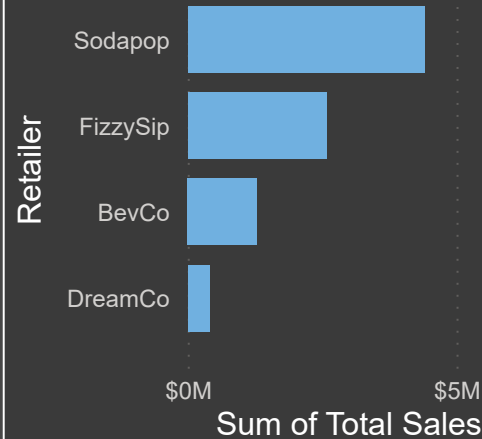
Total Sales by Month



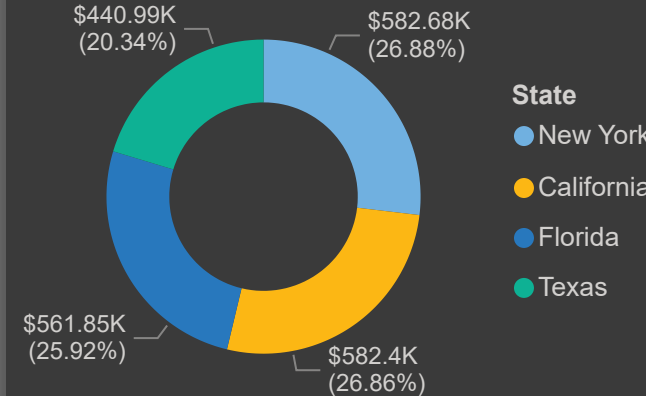
Units Sold by Beverage Brand




Total Sales by Retailer



Total Sales by State



Units Sold by City



Region

Midwest

Northeast

South

Southeast

West

Beverage...

All

Retailer

BevCo

DreamCo

FizzySip

Sodapop