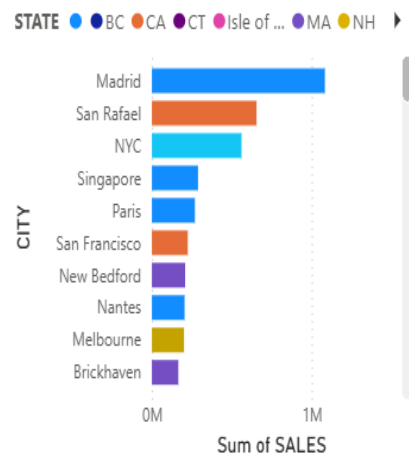


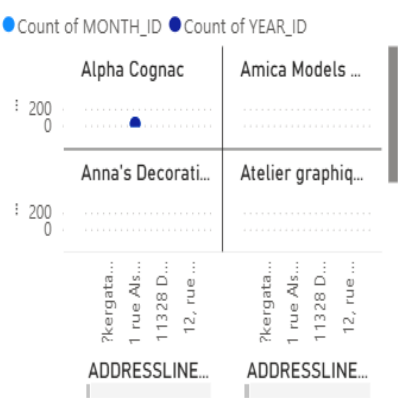
POWER BI

USING BAR CHART,LINE CHART,PIE CHART,TABLE VISUALIZATION

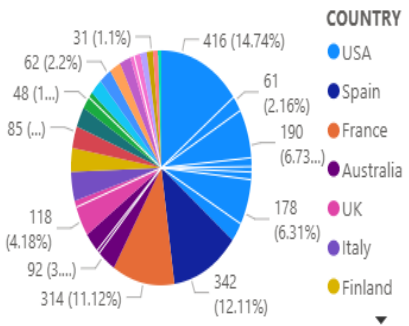
Sum of SALES by CITY and STATE



Count of MONTH_ID and Count of YEAR_ID by ADDRESSLINE1, TERRITORY and CUSTOMERNAME



Count of YEAR_ID by COUNTRY and STATE



CUSTOMERNAME	PRODUCTCODE	PRODUCTLINE
Alpha Cognac	S24_2841	Planes
Alpha Cognac	S24_3420	Vintage Cars
Alpha Cognac	S24_3816	Vintage Cars
Alpha Cognac	S24_3949	Planes
Alpha Cognac	S700_1938	Ships
Alpha Cognac	S700_2047	Ships
Alpha Cognac	S700_2466	Planes
Alpha Cognac	S700_2610	Ships
Alpha Cognac	S700_3505	Ships