



# SALES DASHBOARD

SUPERMARKET SHOP

SALE TYPE

All

PAYMENT MODE

All



LeaneXcel  
Solutions

Year

- ☐ 2021  
☐ 2022

TOTAL SALES

401K



TOTAL PROFIT

69K



PROFIT %

20.72%



TOP  
PRODUCT

132  
23K



TOP  
CATEGORY

95K



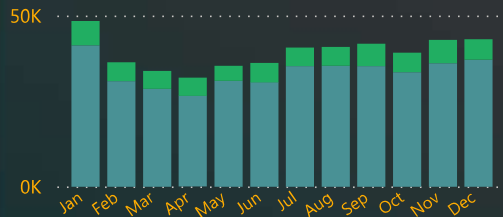
Month

- ☐ Jan  
☐ Feb  
☐ Mar  
☐ Apr  
☐ May  
☐ Jun  
☐ Jul  
☐ Aug  
☐ Sep  
☐ Oct  
☐ Nov  
☐ Dec



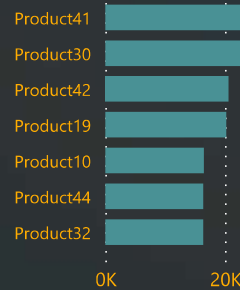
MONTHLY

Sum of Total Selling Value Profit

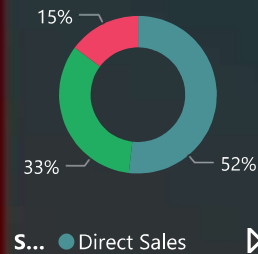


PRODUCT

Master Data:PRODUCT



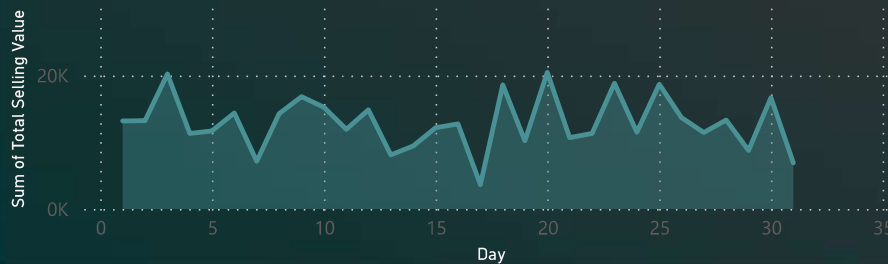
SALES TYPE



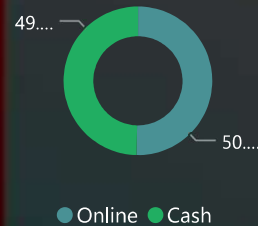
S... Direct Sales



DAILY



PAYMENT MODE



Online Cash



CATEGORY

