

# Credit Card Transaction Report

Q4

796.68M

Q3

734.04M

Q2

715.38M

Q1

710.63M

Week\_Start\_Date

All

Revenue

55M

Amount

45M

Interest

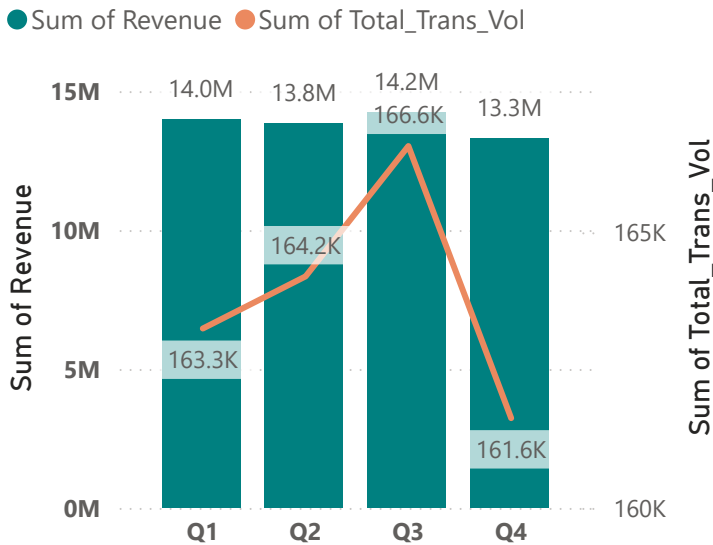
8M

Count

656K

Card_Category	Total Revenue	Total Amount	Total Intrest	Transactions Count
Blue	46139398	36957875	6495888	581338
Gold	2454072	2024078	373784	18224
Platinum	1135608	953314	161629	7490
Silver	5586332	4586746	812081	48599
Total	55315410	44522013	7843382	655651

Revenue and Total\_Trans\_Vol by Qtr



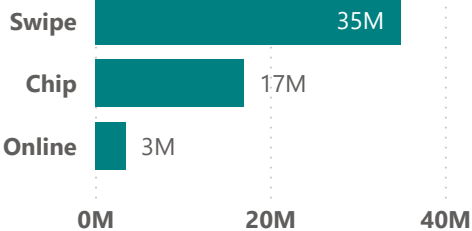
F

M

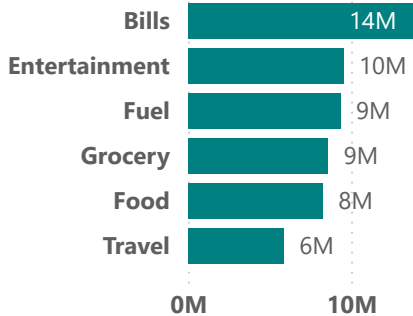
Blue

9.21K

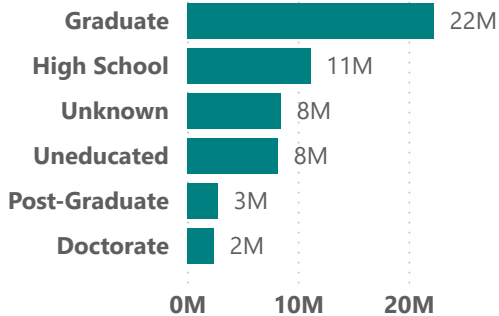
Revenue by Use Chip



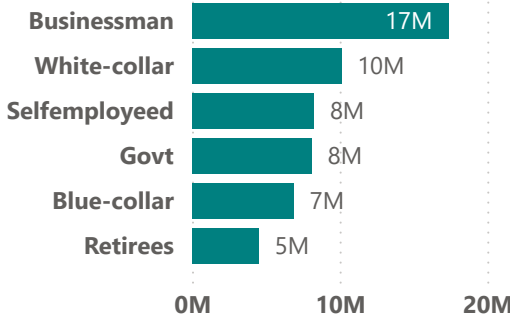
Revenue by Exp Type



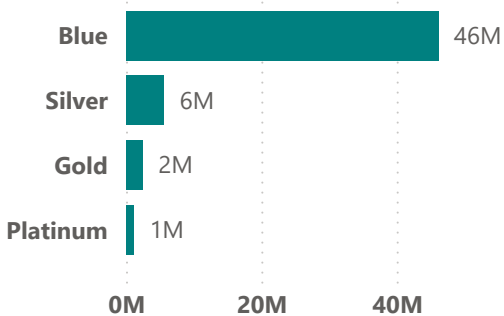
Revenue by Education Level



Revenue by Job Type



Revenue by Card Category



# Credit Card Customer Report

Revenue

55M

Income

576M

Total Interest

8M

CSS

3.2

Q4

796.68M

Q3

734.04M

Q2

715.38M

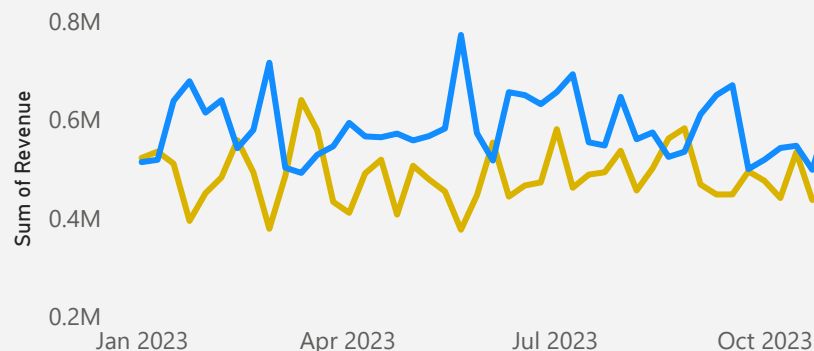
Q1

710.63M

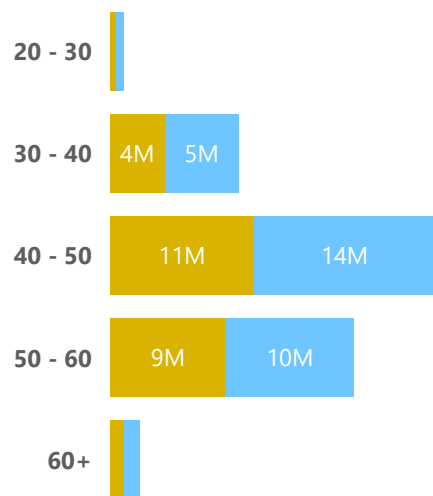
Week\_Start\_Date

All

## Revenue Vs Gender



## Revenue By Age Group



M

30M

F

25M

Blue

9.21K

Customer_Job	Total Revenue	Total Interest	Total Income
--------------	---------------	----------------	--------------

Businessman	17387832	2539390	186959919
-------------	----------	---------	-----------

White-collar	10114656	1441074	103930055
--------------	----------	---------	-----------

Selfemployed	8261758	1119742	75313288
--------------	---------	---------	----------

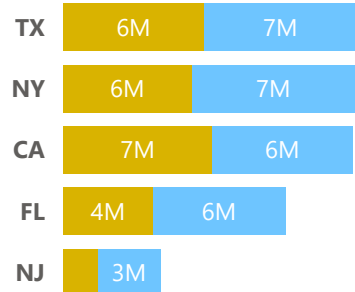
Govt	8111701	1160016	88773989
------	---------	---------	----------

Blue-collar	6904279	952801	72262158
-------------	---------	--------	----------

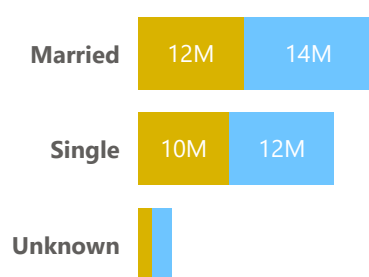
Retirees	4535184	630359	48675030
----------	---------	--------	----------

<b>Total</b>	<b>55315410</b>	<b>7843382</b>	<b>575914439</b>
--------------	-----------------	----------------	------------------

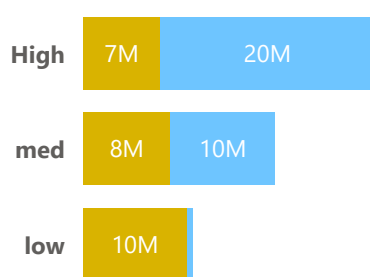
## Top 5 States



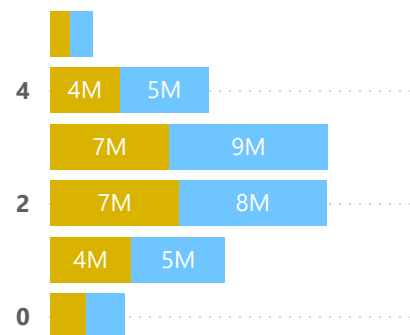
## Revenue By Marital States



## Revenue By Income Group



## Revenue By Dependent



## Revenue By Education

