

# Uber Eats

Get almost almost anything

Filter Panel

Outlet Location Type

All

Outlet Size

All

Item Type

All



\$1.20M

TOTAL SALES



3.9

AVG. RATING



\$141

AVG. SALES



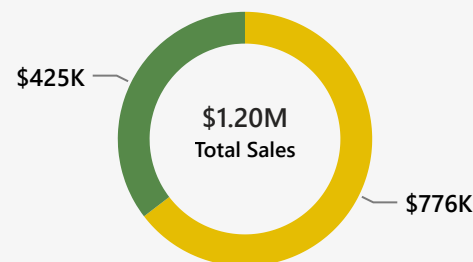
8523

NO. OF ITEMS



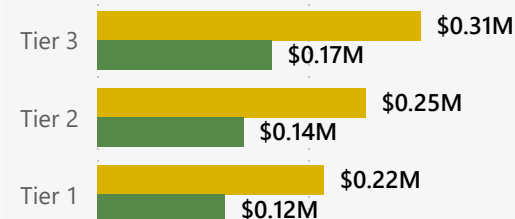
FAT CONTENT

Low Fat Regular

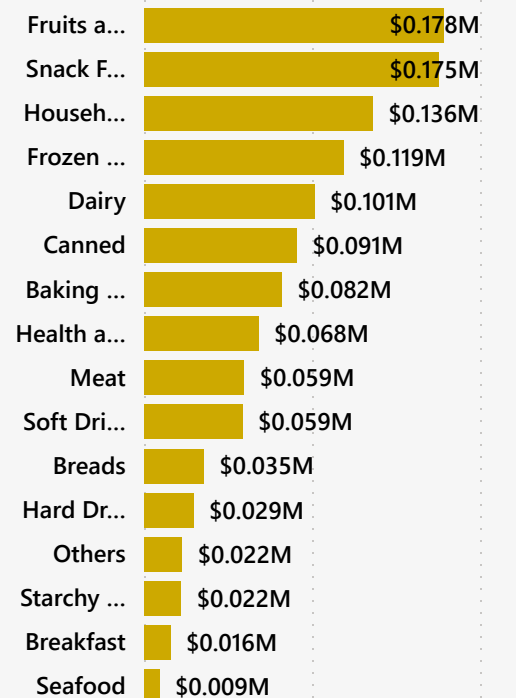


FAT BY OUTLET

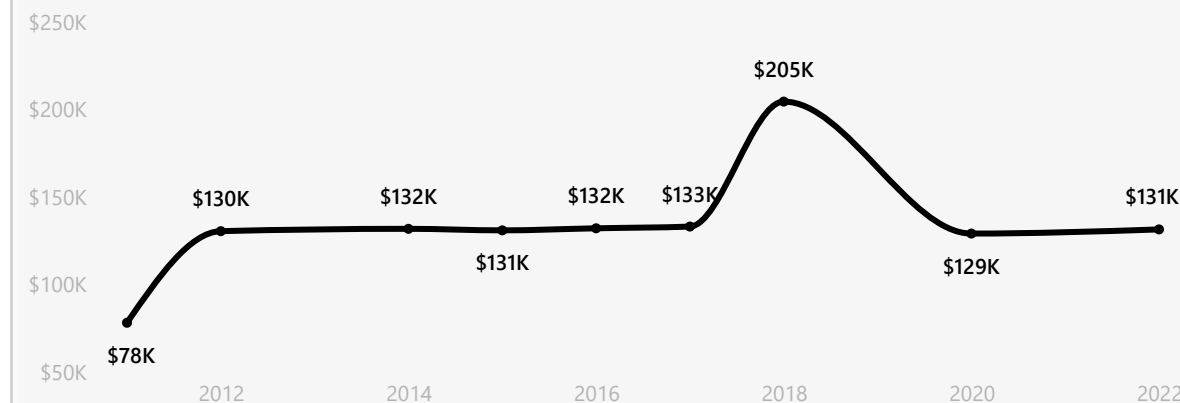
Low Fat Regular



ITEM TYPE

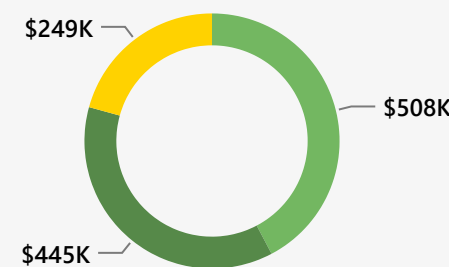


OUTLET ESTABLISHMENT

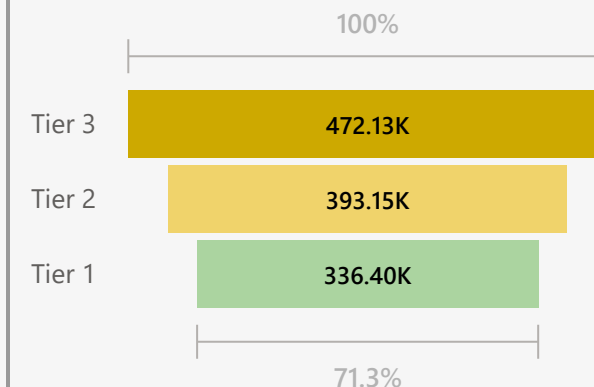


OUTLET SIZE

Medium Small High



OUTLET LOCATION



OUTLET TYPE

Outlet Type	Total Sales	Avg. Sales	No. of Items	Avg. Rating	Avg. Item Visibility
Supermarket Type1	\$787.55K	\$141	5577	4	0.06
Grocery Store	\$151.94K	\$140	1083	4	0.10
Supermarket Type3	\$130.71K	\$140	935	4	0.06
Supermarket Type2	\$131.48K	\$142	928	4	0.06